DISS. ETH NO. 21166

Automatic Translation and Object-Oriented Reengineering of Legacy Code

A dissertation submitted to ETH ZÜRICH

> for the degree of Doctor of Sciences

presented by MARCO TRUDEL Master of Science ETH in Informatik, ETH Zürich, Switzerland Ingenieur FH in Informationstechnologie, ZHW, Switzerland

> born July 18th, 1983

> citizen of Männedorf, ZH

accepted on the recommendation of

Prof. Dr. Bertrand Meyer, examiner Prof. Dr. Hausi A. Müller, co-examiner Prof. Dr. Richard Paige, co-examiner Dr. Manuel Oriol, co-examiner

2013

ACKNOWLEDGMENTS

First and foremost I would like to thank Bertrand Meyer for giving me the opportunity to do a PhD under his supervision at ETH Zurich. His support and the research freedom he granted me made the work presented here possible.

I also thank the co-examiners of this dissertation, Hausi Müller, Richard Paige and Manuel Oriol, who kindly made time in their busy schedules to co-referee this work.

The other present and past members of the Chair of Software Engineering have been more a family than mere co-workers for me in this journey, so my thanks also go to them: Andrey Rusakov, Benjamin Morandi, Carlo A. Furia, Christian Estler, Claudia Günthart, Cristiano Calcagno, Jason (Yi) Wei, Julian Tschannen, Manuel Oriol, Marco Piccioni, Martin Nordio, Max (Yu) Pei, Mei Tang, Michela Pedroni, Mischael Schill, Scott West, Sebastian Nanz, Stephan van Staden, and last but not least Nadia Polikarpova for sharing more than just the PhD journey with me.

It was a great ride! Thanks to everyone who was involved in some way.

Financing

This work was partially supported by the ETH grant "Object-oriented reengineering environment".

Contents

| 1 | Ove | erview and Main Results 1 |
|----------|------|---|
| | 1.1 | Motivation |
| | 1.2 | Overview |
| | 1.3 | Outline |
| 2 | Stat | te of the Art 5 |
| | 2.1 | Wrapping foreign code |
| | 2.2 | Translating foreign code |
| | 2.3 | Object-Oriented Reengineering 8 |
| | 2.4 | Summary and Conclusions |
| 3 | C to | o Eiffel Translation 11 |
| | 3.1 | Introduction |
| | 3.2 | Overview and Architecture |
| | 3.3 | Translating C to Eiffel 14 |
| | | 3.3.1 Types and Type Constructors |
| | | 3.3.2 Variable Initialization and Usage |
| | | 3.3.3 Control Flow |
| | | 3.3.4 Object-Oriented Encapsulation |
| | | 3.3.5 Formatted Output Optimization |
| | | 3.3.6 Overview of the Translation Steps |
| | 3.4 | Evaluation and Discussion |
| | | 3.4.1 Correct Behavior |
| | | 3.4.2 Performance |
| | | 3.4.3 Readability and Usability |
| | | 3.4.4 Safety and Debuggability |
| | | $3.4.5$ Maintainability \ldots 41 |
| | | $3.4.6$ Limitations \ldots 3.43 |
| | 3.5 | Related Work |
| | 3.6 | Summary |

| 4 | Obj | ect-Oriented Reengineering 4 |
|----------|-----|--|
| | 4.1 | Introduction |
| | 4.2 | O-O Reengineering: Goals, Principles, and Evaluation 4' |
| | 4.3 | Object-Oriented Design |
| | | 4.3.1 Source File Analysis |
| | | 4.3.2 Function Signature Analysis |
| | | 4.3.3 Call Graph Analysis |
| | | 4.3.4 Inheritance Analysis |
| | 4.4 | Contracts and Exceptions |
| | | 4.4.1 Contracts |
| | | 4.4.2 Exceptions |
| | 4.5 | Correctness, Scalability, and Performance |
| | 4.6 | Discussion: Created Object-Oriented Style |
| | 4.7 | Limitations |
| | 4.8 | Related Work |
| | 4.9 | Summary and Conclusions |
| 5 | Jav | a to Eiffel Translation 69 |
| | 5.1 | Introduction |
| | 5.2 | Design Principles |
| | 5.3 | Translating Java to Eiffel |
| | | 5.3.1 Language Features |
| | | 5.3.2 Built-in Types |
| | | 5.3.3 Runtime and Native Interface |
| | | 5.3.4 Naming |
| | 5.4 | Evaluation |
| | | 5.4.1 Correctness of the Translation |
| | | 5.4.2 Experiments $\ldots \ldots $ |
| | | 5.4.3 Limitations $\ldots \ldots \ldots \ldots \ldots \ldots \ldots \ldots \ldots \ldots $ |
| | 5.5 | Related Work |
| | 5.6 | Summary |
| 6 | | |
| U | Cor | aclusions 87 |

ABSTRACT

Can we reuse some of the huge code-base developed in C to take advantage of modern programming language features such as type safety, objectorientation, and contracts? This dissertation presents a source-to-source translation and object-oriented reengineering of C code into Eiffel, a modern object-oriented programming language, and the supporting tool C2Eif. The migration is completely automatic and supports the entire C language (ANSI, as well as many GNU C Compiler extensions) as used in practice, including pointer arithmetic, usage of native system libraries and inlined assembly code. Eiffel programs are created exhibiting elements of good objectoriented design, such as low coupling and high cohesion of classes, and proper encapsulation. The programs also leverage advanced features such as inheritance, contracts, and exceptions to achieve a better usability and a clearer design. Our experiments show that C2Eif can handle C applications and libraries of significant size (such as vim and libgs1), as well as challenging benchmarks such as the GCC torture tests. The produced Eiffel code is functionally equivalent to the original C code, and takes advantage of some of Eiffel's features to produce safe and easy-to-debug programs.

We have also investigated the related problem of automatically translating source code between different modern environments, in particular from Java to Eiffel. The translation has been formalized in order to increase confidence in its correctness, and the usability of the supporting tool J2Eif has been evaluated on four programs of varying complexity.

ZUSAMMENFASSUNG

Ist es möglich einen Teil der riesigen in C entwickelten Code-Basis wiederzuverwenden um die Vorteile von modernen Programmiersprachen wie Typsicherheit, Objektorientierung und Verträge nutzen zu können? Diese Dissertation präsentiert eine Quelltext-zu-Quelltext Übersetzung und objektorientierte Umstrukturierung von C Code nach Eiffel, eine moderne objektorientierte Programmiersprache, und das unterstützende Tool C2Eif. Die Migration ist völlig automatisch und unterstüzt die gesamte C Sprache (ANSI sowie viele GNU C Compiler Erweiterungen) wie sie in der Praxis verwendet wird, einschliesslich Zeigerarithmetik, der Benutzung von nativen System-Bibliotheken und Inline-Assembler-Code. Eiffel Programme werden erstellt die Elemente von gutem objektorientiertem Design besitzen wie lose Kopplung und starke Bindung von Klassen und geeignete Kapselung. Die Programme setzen auch fortschrittliche Merkmale ein wie Vererbung, Verträge und Ausnahmen um eine bessere Benutzerfreundlichkeit und ein klareres Design zu erreichen. Unsere Experimente zeigen dass C2Eif C Anwendungen und Bibliotheken von signifikanter Grösse (wie z.B. vim und libgsl) sowie anspruchsvolle Benchmarks wie die GCC Folter Tests bearbeiten kann. Der erzeugte Eiffel Quelltext ist funktional äquivalent zu dem ursprünglichen C Quelltext und nutzt einige Eigenschaften von Eiffel um sichere und einfach zu korrigierende Programme zu erstellen.

Wir haben ebenfalls das ähnliche Problem einer automatischen Quelltextzu-Quelltext Übersetzung zwischen verschiedenen modernen Sprachen untersucht, namentlich von Java zu Eiffel. Die Übersetzung wurde formalisiert um das Vertrauen in die Korrektheit zu erhöhen und die Benutzbarkeit des unterstützenden Tools J2Eif wurde an vier Programmen mit unterschiedlicher Komplexität getestet.

CHAPTER 1

OVERVIEW AND MAIN RESULTS

1.1 Motivation

Programming languages have significantly evolved since the original design of C in the 1970's as a "system implementation language" [40] for the Unix operating system. C was a high-level language by the standards of the time, but it is decidedly low-level compared to modern programming paradigms, as it lacks advanced features—static type safety, encapsulation, inheritance, and contracts [28], to mention just a few—that impact programmers productivity as well as software quality and maintainability.

Given the huge availability of high-quality C programs, an automatic technique to translate C into object-oriented code has a major potential practical impact: reusing legacy code in modern environments.

1.2 Overview

This dissertation is part of the research effort of improving existing approaches for legacy code migration, proposing new ones and evaluating them. The basis for this work is C2Eif: a fully automatic migration framework for C. It implements a source-to-source translation and object-oriented reengineering into the Eiffel programming language.

Whenever possible, C2Eif translates C language constructs into equivalent Eiffel constructs; this is the case for functions (called *routines* in Eiffel), variables, statements, expressions, loops, and basic types with arithmetic operations. In cases where direct counterparts are not available, the tool offers simulations using existing constructs and library support. For instance, jump statements (**break**, **continue**, **return** and **goto**) are simulated using structured control flow and auxiliary variables. Library support is offered for pointers: they get translated into instances of a generic library class $CE_POINTER$ [G], which supports the full C pointer functionality. C structs are translated into Eiffel classes, which inherit from a library class CE_CLASS . Using reflection, this class provides means to convert its instance into an object with the exact memory layout prescribed by the C struct, which is necessary for pointer arithmetic and interoperability with precompiled C libraries.

Object-oriented reengineering extracts elements of good design present in high-quality C code and expresses them through object-oriented constructs and concepts. Reengineering in C2Eif consists of four steps exploiting such implicit design elements: (1) source file analysis creates classes and populates them based on the decomposition of code into source files, (2) function signature analysis reassigns routines to classes they work on, (3) call graph analysis reassigns class members (called features in Eiffel) to classes where they are exclusively used, (4) inheritance analysis creates inheritance relationships among classes based on their attributes. In addition to these core elements of object-oriented design, contracts and exceptions —high-level features often present in object-oriented languages— are also introduced, based on GNU C Compiler (GCC) annotations, requirements on the input of functions, and usages of the setjmp library.

Our work is not the first attempt to support object-oriented translation. Porting procedural programs to a modern programming paradigm is a recurring industrial practice. A survey of related work, which we present in Chapter 2, shows, however, that previous approaches have limitations in terms of comprehensiveness, automation, applicability to real code, and quality of the translation. In contrast, our approach constitutes a significant contribution with the following distinguishing characteristics.

- The translation is *fully automatic* and implemented in a freely available tool, C2Eif. Users only need to provide an input C project; C2Eif outputs an object-oriented Eiffel program that can be compiled and executed.
- C2Eif does not stop at the core features but extends over the often difficult "last mile": it covers the entire C language as used in practice. Examples include pointer arithmetic, calls to pre-compiled C libraries (e.g., for I/O), inlined assembly, and unrestricted branch instructions including goto and *setjmp/longjmp*.
- The technique and the tool have been applied to real software of considerable size. An extensive evaluation on 13 open-source programs (in-

cluding the editor vim and the math library libgsl) demonstrates that our translation produces object-oriented code with high level of encapsulation and introduces inheritance, contracts, and exceptions where appropriate.

• The translation is correct by construction: it does not use potentially unsound refactorings, and thus the generated programs exhibit the same functional behavior as the source programs.

1.3 Outline

The rest of this dissertation is organized as follows. Chapter 2 contains an overview of the state of the art in legacy code migration, discussing the work that is most closely related to the contributions of this dissertation. Chapter 3 describes the way C2Eif bridges the language barrier and creates functionally correct translations. Chapter 4 is devoted to AutoOO: a part of C2Eif, which reengineers programs to achieve high-quality object-oriented designs. Chapter 5 concentrates on translations between modern programming languages and presents J2Eif: a fully automatic source-to-source translator of Java into Eiffel. Finally, Chapter 6 draws conclusions and lists directions for future research.

Chapter 2

STATE OF THE ART

There are two main approaches to reusing source code written in a "foreign" language inside a different "host" language: creating wrappers for the components written in the foreign language; and translating foreign source code into functionally equivalent host code. Table 2.1 provides an overview of the advantages and disadvantages of the two approaches in terms of:

- Code quality: does the resulting code exhibit proper design and style; is it easy to understand and maintain?
- Correctness: is the translated program guaranteed to be functionally equivalent to the source program?
- Effort: is the approach cost-effective?

The next sections discuss the comparison in more detail and present additional issues of reusing source code of different languages.

| | Wra | apping | Tran | Islation |
|---------------|--------|-----------|--------|-----------|
| | manual | automatic | manual | automatic |
| Code Quality | _ | _ | + | ? |
| Correctness + | | + | _ | ? |
| Effort | — | + | | + |

Table 2.1: Comparison of code reuse approaches; +/-/? stands for positive/negative/tool-dependent.

2.1 Wrapping foreign code

Wrappers enable reuse of foreign implementations through the API of bridge libraries. This approach (e.g., [8, 7, 41]) does not modify the foreign code, whose functionality is therefore not altered; moreover, the complete foreign language is supported. On the other hand, types of data that can be retrieved through the bridging API are often restricted to a simple subset common to the host and the foreign language (e.g., primitive types).

We judge the resulting code quality of the wrapping approach negatively: using several languages within the same software system hinders understandability and requires programmers to be fluent in all of them. Maintenance is also problematic because debugging is complicated by the use of multiple runtime environments.

Correctness, on the other hand, is generally not a problem since the foreign code is reused without modifications. There is a risk of introducing errors in the interface code (if the wrapping is performed manually), but the amount and complexity of this code is usually insignificant compared to the wrapped code, and consequently, the errors are less severe.

The approach is relatively low-effort, except that manual wrapping can be quite tedious.

2.2 Translating foreign code

Industrial practices have long encompassed manual migration of legacy code. Several semi-automated tools exist that help translate code written in legacy programming languages such as old versions of COBOL [49, 29], PL/IX [19], Fortran-77 [1, 46], and K&R C [53]. Further work in this area proposes using domain-specific knowledge [14] as well as testing and visualization techniques [39] to help develop the translations.

Some translators focus on the adaptation of code into an extension (superset) of the original language. Examples include the migration of legacy code to object-oriented code, such as Cobol to OO-Cobol [35, 43, 52], Ada to Ada95 [47], and C to C++ [20, 54]. Some of these efforts go beyond the mere hosting of the original code, and introduce refactorings that take advantage of the object-oriented paradigm. Most of these refactorings are, however, limited to restructuring modules into classes.

Ephedra [25, 23] is a tool that translates legacy C to Java. It first translates K&R C to ANSI C; then, it maps data types and type casts; finally, it translate the C source code to Java. Ephedra handles a significant subset of C, but it does not translate frequently used features such as unrestricted gotos, external pre-compiled libraries, and inlined assembly code. A case study evaluating Ephedra [26] involved three small programs: the implementation of *fprintf*, a monopoly game (about 3 KLOC), and two graph layout algorithms. The study reports that the source programs had to be manually adapted to be processable by Ephedra.

Other tools, proprietary or open-source, that translate C (and C++) to Java or C# include: Convert2Java [2], C2J++ [50], C2J [37], and C++2Java and C++2C# [48]. Table 2.2 contains a comparison of all currently available translators, showing:

- The target language.
- Whether the tool is *completely automatic*, that is, whether it generates translations that are ready for compilation.
- Whether the tool is *available* for download and usable; in some cases we could only find a paper describing the tool, but were not able to obtain an implementation that would work on a standard machine.
- An assessment (subjective to a certain extent) of the *readability* of the resulting code. In particular, we took into account if the translated code is sufficiently similar to the C source, to be readily understandable by a programmer familiar with the latter. We judged C2J negatively on this point because the tool stores all program data in a single global array in order to support pointer arithmetic. Not only is this detrimental to readability, but also circumvents type checking in the Java translation.
- Whether the tool supports arbitrary calls to *external libraries*, full *pointer arithmetic*, unrestricted **gotos**, and inlined *assembly code*.

| | target language | completely automatic | available | readability | external libraries | pointer arithmetic | gotos | inlined assembly |
|--------------|--------------------|-------------------------|-----------|-------------|-----------------------|-----------------------|-------|---------------------|
| Ephedra | Java | no | no | + | no | no | no | no |
| Convert2Java | Java | no | no | + | no | no | no | no |
| C2J++ | Java | no | no | + | no | no | no | no |
| C2J | Java | no | yes | _ | no | yes | no | no |
| C++2Java | Java | no | yes | + | no | no | no | no |
| C++2C# | C# | no | yes | + | no | no | no | no |

Table 2.2: Tools translating C to O-O languages.

None of the existing tools support all features of C listed in the last four columns of Table 2.2. Accurate translation of these features is hard to get right; however, it is necessary for fully automatic migration of real-world C programs. A recent comparative evaluation covering a wide range of tools for legacy system reengineering [31] points to similar limitations that prevent achieving complete automation.

With manual translation, the resulting code quality is the biggest advantage. Assuming a careful reimplementation with a proper design as intended by the target language, the resulting code will have the best possible readability and will be easy to maintain. This comes at the expense of all other points though: the process is labour-intensive and time-consuming; it provides no correctness guarantees, and effectively forfeits years of testing and fixing errors in the name of code quality.

Using an automatic translation tool, on the other hand, is inexpensive and fast, but the achieved correctness and code quality depend on the tool. As demonstrated in Table 2.2, comprehensive and fully automatic translation tools are still beyond the state of the art.

2.3 Object-Oriented Reengineering

Reusing source code from a foreign language often implies a paradigm shift. In recent years, the most widespread example of such a shift has been reengineering of procedural code into object-oriented code.

Among the broad literature on reengineering for modern systems, we identified ten approaches that target specifically object orientation. Table 2.3 summarizes their main features, listing:

- The *source* and the *target* languages (not applicable to generic methodologies).
- Whether *tool support* is available.
- Whether the approach is *completely automatic*, that is, it does not require any user input other than the source procedural program.
- Whether the approach supports the *full* source *language* or only a subset thereof.
- Whether the approach has been empirically *evaluated* on real programs; if available, the table indicates the size of the programs used in the evaluation.
- Whether the approach performs *class identification*, that is, if it groups attributes and routines into classes.

| | source-target | tool support | completely automatic | full language | evaluated | class identification | instance routines | inheritance |
|-------------------|---------------|--------------|-------------------------|---------------|------------------|-------------------------|----------------------|-------------|
| Gall [14] | methodology | no | no | - | yes | yes | ? | no |
| Jacobson [18] | methodology | no | no | - | yes | yes | no | - |
| Livadas [22] | C-C++ | yes | no | no | no | yes | yes | no |
| Kontogiannis [20] | C-C++ | yes | no | ? | $10 \mathrm{KL}$ | yes | ? | yes |
| Frakes [13] | C-C++ | yes | no | no | 2KL | yes | ? | no |
| Fanta [11] | C++-C++ | yes | no | no | 120 KL | yes | ? | no |
| Newcomb [35] | Cobol–OOSM | yes | yes | no | 168 KL | yes | ? | no |
| Mossienko [29] | Cobol–Java | yes | no | no | 25 KL | yes | no | no |
| Sneed [45] | Cobol–Java | yes | yes | no | 200 KL | yes | ? | no |
| Sneed [42] | PL/I–Java | yes | yes | no | $10 \mathrm{KL}$ | yes | ? | no |

| Table 2.3: Co | omparison | of ap | pproaches | to | 0-0 | reengineering. |
|---------------|-----------|-------|-----------|----|-----|----------------|
|---------------|-----------|-------|-----------|----|-----|----------------|

| | LIMITATIONS |
|-------------------|--|
| Gall [14] | requires assistance of human expert |
| Jacobson [18] | only defines a process; three case studies from industry |
| Livadas [22] | prototype implementation; no support for pointers |
| Kontogiannis [20] | sound reengineering for only about 36% of the source code |
| Frakes [13] | translation may change the behavior; requires expert judgement |
| Fanta [11] | requires expert judgement |
| Newcomb [35] | only a model is generated, no program code |
| Mossienko [29] | only partial automation; translation may change the behavior |
| Sneed [45] | domain-specific translation |
| Sneed [42] | domain-specific translation |

Table 2.4: Overview of limitations.

• Whether the reengineering technique introduces object-oriented features, such as *instance routines* (as opposed to class routines, which should have a restricted role in object orientation) and *inheritance*.

Table 2.4 summarizes the *limitations* of the approaches.

Only [35] and [45] report evaluation on code bases of significant size. The reengineering in [35], however, produces OOSM (hierarchical object-oriented state machine) models; mapping OOSM to an executable object-oriented language is not covered. [45] reports that some manual corrections of the automatically generated Java code were necessary during the translation of the code base, although these manual interventions were later implemented as an extension of the translator. In any case, [45] only targets applications from a specific domain and does not support the full input language; the authors of [45] expect that tackling new applications will require extending the tool.

As evidenced by Table 2.3, no comprehensive and fully automatic solution is currently available in the area of object-oriented reengineering.

2.4 Summary and Conclusions

In this chapter, we presented the two main approaches for reusing source code written in a foreign language within a different host language, namely wrapping and translation. Moreover, we discussed object-oriented reengineering, which is often necessary given the wide adoption of object-oriented features in modern programming languages and the procedural nature of legacy languages. We summarized the state of research in these areas and listed the advantages and disadvantages of the two code reuse approaches.

In conclusion, automatic translation of legacy code, including objectoriented reengineering where applicable, has clear advantages over the other approaches — provided tools are available that create correct, high-quality code. The present work is an attempt to advance the state of the art by developing such a tool; the results of the effort are presented in the following chapters.

CHAPTER 3

C TO EIFFEL TRANSLATION

3.1 Introduction

This chapter describes a fully automatic translation of C programs into Eiffel, an object-oriented programming language, together with a tool C2Eif, which implements the translation. While the most common approaches to re-use C code in other host languages are based on "foreign function APIs", sourceto-source translation solves a different problem, and has some distinctive benefits: the translated code can take full advantage of the high-level nature of the target language and of its safer runtime.

Main features of C2Eif. Translating C to a high-level object-oriented language is challenging because it requires adapting to a more abstract memory representation, a tighter type system, and a sophisticated runtime that is not directly accessible. There have been previous attempts to translate C into an object-oriented language (see the survey in Section 2.2). A limitation of the resulting tools is that they hardly handle the trickier or specialized parts of the C language [9], which are tempting to dismiss as unimportant "corner cases", but figure prominently in real-world programs; examples include calls to pre-compiled C libraries (e.g., for I/O), inlined assembly, and unrestricted branch instructions including *setjmp* and *longjmp*.

One of the distinctive features of the present work is that it does not stop at the core features but extends over the often difficult "last mile": it covers the entire C language as used in practice. The completeness of the translation scheme is attested by the set of example programs to which the translation was successfully applied, as described in Section 3.4, including major applications such as the vim editor (276 KLOC), major libraries such as libgsl (238 KLOC), and the challenging "torture" tests for the GCC C compiler. C2Eif is available at http://se.inf.ethz.ch/research/c2eif. The webpage includes C2Eif's sources, pre-compiled binaries, source and binaries of all translated programs of Table 3.1, and a user guide.

Sections 3.2–3.3 describe the distinctive features of the translation: it supports the complete C language (including pointer arithmetic, unrestricted branch instructions, and function pointers) with its native system libraries; it complies with ANSI C as well as many GNU C Compiler extensions through the CIL framework [32]; it is fully automatic, and it handles complete applications and libraries of significant size; the generated Eiffel code is functionally equivalent to the original C code (as demonstrated by running thorough test suites), and takes advantage of some advanced features, such as classes and contracts, to facilitate debugging of programming mistakes.

In our experiments, C2Eif translated completely automatically over 900,000 lines of C code from real-world applications, libraries, and testsuites, producing functionally equivalent¹ Eiffel code.

Safer code. Translating C code to Eiffel with C2Eif is quite useful to reuse C programs in a modern environment, but it also implies several valuable side-benefits—demonstrated in Section 3.4. First, the translated code blends well with hand-written Eiffel code because it is not a mere transliteration from C; it is thus modifiable with Eiffel's native tools and environments (EiffelStudio and related analysis and verification tools). Second, the translation automatically introduces simple contracts, which help detect recurring mistakes such as out-of-bound array access or null-pointer dereferencing. To demonstrate this, Section 3.4.4 discusses how we easily discovered a few unknown bugs in widely used C programs (such as libgmp) just by translating them into Eiffel and running standard tests. While the purpose of C2Eif is not to debug C programs, the source of errors is usually more evident when executing programs translated in Eiffel—either because a contract violation occurs, or because the Eiffel program fails sooner, before the effects of the error propagate to unrelated portions of the code. The translated C code also benefits from the tighter Eiffel runtime, so that certain buffer overflow errors are harder to exploit than in native C environments. Thus, Eiffel code generated by C2Eif is often safer and easy to maintain and debug.

3.2 Overview and Architecture

C2Eif is a compiler with graphical user interface that translates C programs to Eiffel programs. The translation is a complete Eiffel program that repli-

¹As per standard regression testsuites and general usage.

cates the functionality of the C source program. C2Eif is implemented in Eiffel.

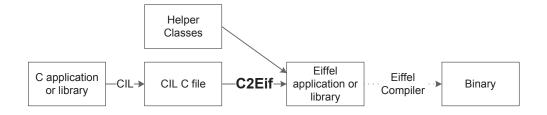


Figure 3.1: Translation with C2Eif.

High-level view. Figure 3.1 shows the overall picture of how C2Eif works. C2Eif inputs C projects (applications or libraries) processed with the C Intermediate Language (CIL) framework. CIL [32] is a C front-end that simplifies programs written in ANSI C or using the GNU C Compiler extensions into a restricted subset of C amenable to program transformations; for example, there is only one form of loop in CIL. Using CIL input to C2Eif ensures complete support of the whole set of C statements, without having to deal with each of them explicitly. C2Eif then translates CIL programs to Eiffel projects consisting of collections of classes that rely on a small set of Eiffel helper classes (described below). Such projects can be compiled with any standard Eiffel compiler.

Incremental translation. C2Eif implements a translation \mathcal{T} from CIL C to Eiffel as a series T_1, \ldots, T_n of successive incremental transformations on the Abstract Syntax Tree. Every transformation T_i targets exactly one language aspect (for example, loops or inlined assembly code) and produces a program in an intermediate language L_i which is a mixture of C and Eiffel constructs: the code progressively morphs from C to Eiffel code. The current implementation uses around 44 such transformations (i.e., n = 44). Combining several simple transformations improves the decoupling among different language constructs and facilitates reuse (e.g., to implement a translator of C to Java) and debugging: the intermediate programs are easily understandable by programmers familiar with both C and Eiffel.

Helper classes. The core of the translation from C to Eiffel must ensure that Eiffel applications have access to objects with the same capabilities as their counterparts in C; for example, an Eiffel class that translates a C struct has to support field access and every other operation defined on structs. Conversely, C *external* pre-compiled code may also have to access the Eiffel representations of C constructs; for example, the Eiffel translation of a C program calling *printf* to print a local string variable *str* of type **char*** must grant *printf* access to the Eiffel object that translates *str*, in conformance with C's conventions on strings. To meet these requirements, C2Eif includes a limited number of hand-written helper Eiffel classes that bridge the Eiffel and C environments; their names are prefixed by *CE* for C *and* Eiffel. Rather than directly replicating or wrapping commonly used external libraries (such as **stdio** and **stdlib**), the helper classes target C fundamental *language features* and in particular types and type constructors. This approach works with any external library, even non-standard ones, and is easier to maintain because it involves only a limited number of classes. We now give a concise description of the most important helper classes; Section 3.3 shows detailed examples of their usage.

- $CE_POINTER [G]$ represents C pointers of any type through the generic parameter G. It includes features to perform full-fledged pointer arithmetic and to get pointer representations that C can access but the Eiffel's runtime will not modify (in particular, the garbage collector will not modify pointed addresses nor relocate memory areas).
- *CE_CLASS* defines the basic interface of Eiffel classes that correspond to C unions and structs. It includes features that return instances of class *CE_POINTER* pointing to a memory representation of the structure that C can access.
- *CE_ARRAY* [*G*] extends *CE_POINTER* and provides consistent array access to both C and Eiffel (according to their respective conventions). It includes contracts that check for out-of-bound access.
- *CE_ROUTINE* represents function pointers. It supports calls to Eiffel routines through **agents**—Eiffel's construct for function objects (*closures* or *delegates* in other languages)—and calls to (and callbacks from) external C functions through raw function pointers.
- *CE_VA_LIST* supports variadic functions, using Eiffel class *TUPLE* (sequences of elements of heterogeneous type) to store a variable number of arguments. It offers an Eiffel interface that extends the standard C's (declared in stdarg.h), as well as output in a format accessible by external C code.

3.3 Translating C to Eiffel

This section presents the major components of the translation \mathcal{T} from C to Eiffel implemented in C2Eif, and illustrates the general rules with a number

of small examples. The presentation breaks \mathcal{T} down into several components that target different language aspects (for example, \mathcal{T}_{TD} maps C type declarations to Eiffel classes); these components mirror the incremental transformations T_i of C2Eif (mentioned in Section 3.2) but occasionally overlook inessential details for greater presentation clarity.

Section 3.3.6 then gives a short overview of all actual translation steps as currently implemented in the supporting tool C2Eif.

External functions in Eiffel. Eiffel code translated from C normally includes calls to external C pre-compiled functions, whose actual arguments correspond to objects in the Eiffel runtime. This feature relies on the **external** Eiffel language construct: Eiffel routines can be declared as **external** and directly execute C code embedded as Eiffel strings² or call functions declared in header files. For example, the following Eiffel routine sin_twice returns twice the sine of its argument by calling the C library function sin (declared in math.h):

```
sin_twice (arg: REAL_32): REAL_32
external
   C inline use <math.h>
   alias
    return 2 * sin($arg);
end
```

Calls using **external** can exchange arguments between the Eiffel and the C runtimes only for a limited set of primitive type: numeric types (that have the same underlying machine representation in Eiffel and C) and instances of the Eiffel system class *POINTER* that corresponds to raw untyped C pointers (not germane to Eiffel's pointer representation, unlike *CE_POINTER*). In the *sin_twice* example, argument *arg* of numeric type *REAL_32* is passed to the C runtime as **\$arg**. Every helper class (described in Section 3.2) includes an attribute $c_pointer$ of type *POINTER* that offers access to a C-conforming representation usable in **external** calls.

3.3.1 Types and Type Constructors

C declarations T v of a variable v of type T become Eiffel declarations $v:\mathcal{T}_{TY}(T)$, where \mathcal{T}_{TY} is the mapping from C types to Eiffel classes described in this section.

Numeric types. C numeric types correspond to Eiffel classes *INTEGER* (signed integers), *NATURAL* (unsigned integers), *REAL* (floating point num-

²For readability, we will omit quotes in **external** strings.

bers) with the appropriate bit-size as follows³:

| C type T | Eiffel class $\mathcal{T}_{\mathrm{TY}}(T)$ |
|--|---|
| char | INTEGER_8 |
| short int | $INTEGER_16$ |
| $\mathbf{int}, \mathbf{long} \ \mathbf{int}$ | $INTEGER_32$ |
| long long int | $INTEGER_64$ |
| float | $REAL_32$ |
| double | $REAL_64$ |
| long double | $REAL_96$ |

Unsigned variants follow the same size conventions as signed integers but for class *NATURAL*; for example \mathcal{T}_{TY} (unsigned short int) is *NATURAL_16*.

Pointers. Pointer types are translated using class $CE_POINTER$ [G] with the generic parameter G instantiated with the pointed type:

$$\mathcal{T}_{\mathrm{TY}}(T*) = CE_POINTER \left[\mathcal{T}_{\mathrm{TY}}(T)\right]$$

with the convention that $\mathcal{T}_{TY}(void)$ maps to Eiffel class ANY, ancestor to every other class (*Object* in Java). The definition works recursively for multiple indirections; for example, $CE_POINTER[CE_POINTER[REAL_32]]$ stands for $\mathcal{T}_{TY}(float **)$.

Function pointers. Function pointers are translated to Eiffel using class *CE_ROUTINE*:

$$\mathcal{T}_{\mathrm{TY}}(T_0 \ (*) \ (T_1, ..., T_n)) = CE \ ROUTINE$$

 $CE_ROUTINE$ inherits from $CE_POINTER$ [ANY], hence it behaves as a generic pointer, but it specializes it with references to **agent**s that wrap the functions pointed to; Section 3.3.2 describes this mechanism.

Arrays. Array types are translated to Eiffel using class $CE_ARRAY[G]$ with the generic parameter G instantiated with the array base type: $\mathcal{T}_{TY}(T[n]) = CE_ARRAY[\mathcal{T}_{TY}(T)]$. The size parameter n, if present, does not affect the declaration, but initializations of array variables use it (see Section 3.3.2). Multi-dimensional arrays are defined recursively as arrays of arrays: $\mathcal{T}_{TY}(T[n_1][n_2]...[n_m])$ is then $CE_ARRAY[\mathcal{T}_{TY}(T[n_2]...[n_m])]$.

Enumerations. For every enum type E defined or used, the translation introduces an Eiffel class E defined by the translation \mathcal{T}_{TD} (for type definition):

 $^{^3 \}rm We$ implemented class $REAL_96$ specifically to support \log double on Linux machines.

 $\mathcal{T}_{\text{TD}}(\text{enum } E\{v_1 = k_1, \dots, v_m = k_m\}) = \text{class } E \text{ feature}$

 v_1 : INTEGER_32 = k_1 ; ...; v_m : INTEGER_32 = k_m end

Class E has as many attributes as the **enum** type has values, and each attribute is an integer that receives the corresponding value in the enumeration. Every C variable of type E also becomes an integer variable in Eiffel (that is, $\mathcal{T}_{TY}(\mathbf{enum} \ E) = INTEGER_32$), and class E is only used to assign constant values according to the **enum** naming scheme.

Structs and unions. For every compound struct type S defined or used, the translation introduces an Eiffel class S:

class S inherit CE_CLASS feature $\mathcal{T}_{\mathrm{F}}(T_1 \ v_1) \ldots \mathcal{T}_{\mathrm{F}}(T_m \ v_m)$ end for $\mathcal{T}_{\mathrm{TD}}($ struct $S \{T_1 \ v_1; \ldots; T_m \ v_m\})$. Correspondingly, $\mathcal{T}_{\mathrm{TY}}(S) = S$; that is, variables of type S become references of class S in Eiffel. The translation $\mathcal{T}_{\mathrm{F}}(T \ v)$ of each field v of the struct S introduces an attribute of the appropriate type in class S, and a setter routine set_v that also updates the underlying C representation of v:

 $v: \mathcal{T}_{TY}(T)$ assign $set_v - -$ declares 'set_v' as the setter of v

$$set_v (a_v: \mathcal{T}_{TY}(T))$$
do
$$v := a_v$$

$$update_memory_field ("v")$$
end

Class CE_CLASS , of which S is a subclass, implements $update_memory_field$ using reflection, so that the underlying C representation is created and updated dynamically only when needed during execution (for example, to pass a struct instance to a native C library), thus avoiding any data duplication overhead whenever possible.

The translation of **union** types follows the same lines as that of **structs**, with the only difference that classes translating **unions** generate the underlying C representation in any case upon initialization, even if the **union** is not passed to the C runtime; calls to *update_memory_field* update all attributes of the class to reflect the correct memory value. We found this to be a reasonable compromise between performance and complexity of memory management of **union** types where, unlike **structs**, fields share the same memory space.

Example 1 Consider a C struct car that contains an integer field plate_num and a string field brand:

```
typedef struct {
    unsigned int plate_num;
    char *brand;
} car;
```

The translation \mathcal{T}_{TD} introduces a class CAR as follows:

class CAR

inherit CE CLASS

feature

end

3.3.2 Variable Initialization and Usage

Initialization. Eiffel variable declarations v: C only allocate memory for a *reference* to objects of class C, and initialize it to **Void** (**null** in Java). The only exceptions are, once again, numeric types: a declaration such as $n: INTEGER_64$ reserves memory for a 64-bit integer and initializes it to zero. Therefore, every C local variable declaration T v of a variable v of type T may also produce an *initialization*, consisting of calls to creation procedures (constructors in Java) of the corresponding helper classes, as specified by the

declaration mapping \mathcal{T}_{DE} :

$$\mathcal{T}_{\rm DE}(T v;) = \begin{cases} v : \mathcal{T}_{\rm TY}(T) & (\rm NT) \\ v : \mathcal{T}_{\rm TY}(T); \, \mathbf{create} \, v.make(\ll n_1, \dots, n_m \gg) & (\rm AT) \\ v : \mathcal{T}_{\rm TY}(T); \, \mathbf{create} \, v.make & (\rm OT) \end{cases}$$

where definition (NT) applies if T is a numeric type; (AT) applies if T is an array type $S[n_1], \ldots, [n_m]$; and (OT) applies otherwise. The creation procedure *make* of *CE_ARRAY* takes a sequence of integer values to allocate the right amount of memory for each array dimension; for example int a[2][3] is initialized by **create** $a.make(\ll 2, 3\gg)$.

Memory management. Helper classes are regular Eiffel classes, therefore the Eiffel garbage collector disposes instances when they are no longer referenced (for example, when a local variable gets out of scope). Upon collection, the *dispose* finalizer routines of the helper classes ensure that the C memory representations are also appropriately deallocated; for example, the finalizer of CE_ARRAY frees the array memory area by calling *free* on the attribute $c_pointer$.

To replicate the usage of *malloc* and *free*, we offer wrapper routines that emulate the syntax and functionalities of their C homonym functions, but operate on $CE_POINTER$: they get raw C pointers by external calls to C library functions, convert them to $CE_POINTER$, and record the dynamic information about allocated memory size. The latter is used to check that successive usages conform to the declared size (see Section 3.4.4). Finally, the creation procedure *make_cast* of the helper classes can convert a generic pointer returned by *malloc* to the proper pointed type, according to the following translation scheme:

| C code | Translated Eiffel code |
|--|---|
| T* p; | $p: CE_POINTER[\mathcal{T}_{TY}(T)]$ |
| $p = (T *)malloc(\mathbf{sizeof}(T));$ | create $p.make_cast$ (malloc ($\sigma(T)$)) |
| free(p); | free(p) |

where σ is an encoding of the size information.

Variable usage. The translation of variable usage is straightforward: variable reads in expressions are replicated verbatim, and C assignments (=) become Eiffel assignments (:=); the latter is, for classes translating C structs and unions, CE_ARRAY , and $CE_POINTER$, syntactic sugar for calls to setter routines that achieve the desired effect. The only exceptions occur when implicit type conversions in C must become explicit in Eiffel, which may spoil the readability of the translated code but is necessary with strong typing. For example, the C assignment $cr = \mathbf{'s'}$ —assigning character constant 's' to variable cr of type char—becomes the Eiffel assignment $cr := (\mathbf{'s'}).code.to_integer_8$ that encodes 's' with the proper representation.

Variable address. Whenever the address & v of a C variable v of type T is taken, v is translated as an array of unit size and type T: $\mathcal{T}_{DE}(T v) = \mathcal{T}_{DE}(T v[1])$, and every usage of v is adapted accordingly: & v becomes just v, and occurrences of v in expressions become *v. This little hack makes it possible to have Eiffel assignments translate C assignment uniformly; otherwise, usages of v should have different translations according to whether the information about v's memory location is copied around (with &) or not.

Dereferencing, pointer arithmetic. The helper class $CE_POINTER$ features a query *item* that translates dereferencing (*) of C pointers. Pointer arithmetic is translated verbatim, because class $CE_POINTER$ overloads the arithmetic operators to be aliases of proper underlying pointer manipulations, so that an expression such as p + 3 in Eiffel, for references p of type $CE_POINTER$, hides the explicit expression $c_pointer + 3 * element_size$.

Example 2 Consider a double pointer variable carsp with target type car (defined in Example 1), and an integer variable num. The following C code fragment declares the variables, reserves space for carsp to point to an array of num consecutive cars, and lets another variable p point to the third element of the array.

car **carsp; int num; car *p; *carsp = malloc(num * sizeof(car)); p = *carsp + 2;

The Eiffel translation of the code fragment is as follows (notice the implicit conversions that become explicit in the calls).

Using function pointers. Class $CE_ROUTINE$, which translates C function pointers, is usable both in the Eiffel and in the C environment (see Figure 3.2). On the Eiffel side, its instances wrap Eiffel routines using *agents*—Eiffel's mechanism for function objects. A private attribute

routine references objects of type ROUTINE [ANY, TUPLE], an Eiffel system class that corresponds to agents wrapping routines with any number of arguments and argument types stored in a tuple. Thus, Eiffel code can use the **agent** mechanism to create instances of class ROUTINE. For example, if foo denotes a routine of the current class and fp has type $CE_ROUTINE$, **create** fp.make_agent (**agent** foo) makes fp's attribute routine point to foo. On the C side, when function pointers are directly created from C pointers (e.g., references to external C functions), $CE_ROUTINE$ behaves as a wrapper of raw C function pointers, and dynamically creates invocations to the pointed functions using the library libffi [12].

The Eiffel interface to $CE_ROUTINE$ will then translate calls to wrapped functions into either **agent** invocations or external calls with libffi according to how the class has been instantiated. Assume, for example, that fp is an object of class $CE_ROUTINE$ that wraps a procedure with one integer argument. If fp has been created with an Eiffel **agent** foo as above, calling fp.call ([42]) wraps the call foo (42) (edge 1 in Figure 3.2); if, instead, fp only maintains a raw C function pointer, the same instruction fp.call ([42]) creates a native C call using libffi (edge 2 in Figure 3.2).

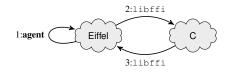


Figure 3.2: Calls through function pointers.

The services of class $CE_ROUTINE$ behave as an adapter between the procedural and object-oriented representation of routines: the signatures of C functions must change when they are translated to Eiffel routines, because routines in object-oriented languages include references to a target object as implicit first argument. Calls from external C code to Eiffel routines are therefore intercepted at runtime with libffi callbacks (edge 3 in Figure 3.2) and dynamically converted to suitable **agent** invocations.

3.3.3 Control Flow

This section discusses the translation \mathcal{T}_{CF} of instructions directing the control flow. Sequential composition, conditionals, and loops are quite similar in C and Eiffel:

| $\mathcal{T}_{	ext{CF}}(I_1;I_2)$ | $=\mathcal{T}\!(I_1);\mathcal{T}\!(I_2)$ |
|--|---|
| $\mathcal{T}_{\mathrm{CF}}(\mathbf{if}\ (c)\ \{TB\}\ \mathbf{else}\ \{EB\})$ | $= \mathbf{if} \mathcal{T}(c)$ |
| | then $\mathcal{T}(TB)$ else $\mathcal{T}(EB)$ end |
| $\mathcal{T}_{\mathrm{CF}}(\mathbf{while}\ (c)\ \{LB\})$ | $= {\bf from \ until \ not} \ {\cal T}(c)$ |
| | $\mathbf{loop} \mathcal{T}(LB) \mathbf{end}$ |

Jumps. Eiffel enforces structured programming, hence it lacks controlflow breaking instructions such as C's **goto**, **break**, **continue**, **return**. The translation \mathcal{T}_{CF} eliminates them along the lines of the global version—using Harel's terminology [16]—of the structured programming theorem. Every C function foo using **goto** determines a list of instructions s_0, s_1, \ldots, s_n , where each s_i is a maximal sequential block of instructions, with no labels after the first instruction or jumps before the last one. \mathcal{T}_{CF} translates foo's body into a single loop over an auxiliary integer variable pc that emulates a program counter:

$$\mathcal{T}_{\mathrm{CF}}(\langle s_0, s_1, \dots, s_n \rangle) = egin{cases} & \mathbf{from} \ pc := 0 \ \mathbf{until} \ pc = -1 \ \mathbf{loop} \ \mathbf{inspect} \ pc \ \mathbf{when} \ 0 \ \mathbf{then} \ \mathcal{T}(s_0) \ ; \ upd(pc) \ \mathbf{when} \ 1 \ \mathbf{then} \ \mathcal{T}(s_1) \ ; \ upd(pc) \ dots \ \mathbf{vloch} \$$

pc is initially zero; every iteration of the loop body executes s_{pc} for the current value of pc, and then updates pc (upd(pc)) to determine the next instruction to be executed: blocks ending with jumps modify pc directly, other blocks increment it by one, and exit blocks set it to -1, which makes the overall loop terminate (whenever the original function terminates).

This translation supports all control-flow breaking instructions, and in particular continue, break, and return, which are special cases of goto. \mathcal{T}_{CF} , however, improves the readability in these special cases by directly using auxiliary Boolean flag variables (with the same names as the instruction they replace) that are tested in the translated exit conditions and achieve the same effect with smaller changes to the code structure.

For example,

```
while (n > 0) {
if (n == 3) break;
n--;
}
```

becomes:

```
from

until

break or not n > 0

loop

if n = 3 then

break := True

end

if not break then

n := n - 1

end

end

end
```

Functions. Function definitions and calls directly translate to routine definitions and calls in Eiffel:

 $\begin{aligned} \mathcal{T}_{\mathrm{CF}}(T_0 \text{ foo } (T_1a_1, \dots, T_na_n) \{ B \}) &= \\ foo(a_1 : \mathcal{T}_{\mathrm{TY}}(T_1); \dots; a_n : \mathcal{T}_{\mathrm{TY}}(T_n)) : \mathcal{T}_{\mathrm{TY}}(T_0) \text{ do } \mathcal{T}(B) \text{ end} \\ \mathcal{T}_{\mathrm{CF}}(foo \ (e_1, \dots, e_n)) &= foo \ (\mathcal{T}(e_1), \dots, \mathcal{T}(e_n)) \end{aligned}$

When T_0 is void, ": $\mathcal{T}_{TY}(T_0)$ " is omitted in Eiffel.

Translations of variadic function definitions use the Eiffel *TUPLE* class:

 $\mathcal{T}_{CF}(T_0 \text{ var } (T_1 a_1, \dots, T_n a_n, \dots)) =$ var (args: TUPLE[$a_1 : \mathcal{T}_{TY}(T_1); \dots; a_n : \mathcal{T}_{TY}(T_n)$]): $\mathcal{T}_{TY}(T_0)$

Eiffel's type system prescribes that every (n + m)-*TUPLE* with types $[T_1, \ldots, T_n, T_{n+1}, \ldots, T_{n+m}], m \ge 0$, conforms to any shorter *n*-*TUPLE* with $[T_1, \ldots, T_n]$. Therefore, calls to variadic functions can use longer tuples to accommodate the additional optional arguments:

$$\mathcal{T}_{\mathrm{CF}}(var\left(e_{1},\ldots,e_{n},e_{n+1},\ldots,e_{n+m}\right)) = var\left([\mathcal{T}(e_{1}),\ldots,\mathcal{T}(e_{n}),\mathcal{T}(e_{n+1}),\ldots,\mathcal{T}(e_{n+m})]\right)$$

We can access arguments in a *TUPLE* either with standard Eiffel syntax, or using the helper class CE_VA_LIST . With standard syntax, $args.a_i$ refers to the required argument with name $a_i, 1 \leq i \leq n$, and $args.\mathcal{T}_{TY}(T_k)_item(k)$ refers to the k-th argument a_k , for any $1 \leq k \leq n$ (required) or k > n(optional), where $\mathcal{T}_{TY}(T_k)$ is a_k 's type. Alternatively, CE_VA_LIST provides a uniform interface to both Eiffel and C that accesses argument lists sequentially, replicating and interoperable with stdarg's:

argp: CE_VA_LIST **create** argp.make (args, n+1) $e_1 := argp.\mathcal{T}_{TY}(T_{n+1})_item --$ first optional argument a_{n+1} $e_2 := argp.\mathcal{T}_{TY}(T_{n+2})_item --$ second optional argument a_{n+2} ... Continuing the running Examples 1–2, consider a function *init_cars* that takes a pointer *carsp* to an array of cars, an integer *num*, and *num* pairs of integers and strings, and initializes the array pointed by *carsp* with *num* cars with the plate numbers and brands given in the optional arguments.

```
void init cars(car ** carsp, int num, ...) {
     va_list argp;
     car *ccar;
     int n:
     *carsp = malloc(num * sizeof(car));
     ccar = *carsp;
     va start(argp, num);
     for (n = num; n > 0; n--) {
        ccar \rightarrow plate \quad num = va \quad arg(argp, unsigned int);
        ccar \rightarrow brand = va\_arg(argp, char*);
        ccar++;
     }
  }
The translation \mathcal{T} of init cars is as follows.
   init cars (args: TUPLE [
          carsp: CE POINTER [CE POINTER [CAR]];
         num: INTEGER 32])
      local
         argp: CE_VA_LIST
         ccar: CE POINTER [CAR]
         n: INTEGER_32
      \mathbf{do}
         args.carsp.item := create \{CE \ POINTER [CAR]\}.make \ cast (
                malloc (
                      num.to natural 32 *
                      (create {CAR}.make).structure size.to natural 32
                   ))
         ccar := args.carsp.item
         create argp.make (args, 3)
         n := num
         from until not n > 0 loop
             ccar.item.plate num := argp.natural 32 item
             ccar.item.brand := (create \{ CE \ POINTER [INTEGER \ 8] \}.
                 make_cast (argp.pointer_item))
             ccar := ccar + 1
             n := n - 1
         end
      end
```

Long jumps. The C library set jmp provides the functions set jmp and long jmp to save an arbitrary return point and jump back to it across function call boundaries. The wrapping mechanism used for external functions (see Section 3.3.4) does not work to replicate long jumps, because the return values saved by set jmp wrapped as an external function are no longer valid after execution leaves the wrapper. Therefore, C2Eif translates set jmp and long jmp by means of the helper class $CE_EXCEPTION$. As the name suggests, $CE_EXCEPTION$ uses Eiffel's exception propagation mechanism to go back in the call stack to the allocation frame of the function that called set jmp. There, translated goto instructions jump to the specific point saved with set jmp within the function body.

3.3.4 Object-Oriented Encapsulation

Externals. For every included system header header .h, \mathcal{T} defines a class *HEADER* with wrappers for all external functions and variables declared in header.h. The wrappers are routines using the Eiffel **external** mechanism and performing the necessary conversions between the Eiffel and the C runtimes. In particular, external functions using only numeric types, which are interoperable between C and Eiffel, directly map to wrapper routines; for example, *exit* in stdlib.h is:

```
exit (status: INTEGER_32)
external
C inline use <stdlib.h>
alias
exit($status);
end
```

When external functions involve types using helper classes in Eiffel, a routine passes the underlying C representation to the external calls; for example, *fclose* in stdio.h generates:

In some complex cases—typically, with variadic external functions—the wrapper can only assemble the actual call on the fly at runtime. This is done using $CE_ROUTINE$; for example, *printf* is wrapped as:

```
printf (args: TUPLE [format: CE_POINTER[INTEGER_8]]):
    INTEGER_32
    do
        Result := (create { CE_ROUTINE}.make_shared (c_printf)).
            integer_32_item (args)
    end
    c_printf: POINTER
    external
        C inline use <stdio.h>
        alias
        return &printf;
    end
```

The translation can also inline **assembly code**, using the same mechanisms as external function calls.

Globals. For every source file source.c, \mathcal{T} defines a class *SOURCE* that includes translations of all function definitions (as routines) and global variables (as attributes) in source.c. Class *SOURCE* also *inherits* from the translation of each system header file that source.c includes, in order to gain access to required external functions and variables. For example, if foo.c includes stdio.h, *FOO* is declared as class *FOO* inherit *STDIO*.

3.3.5 Formatted Output Optimization

Library function *printf* is the standard C output function, which prints values according to format strings passed as input. Eiffel offers the command *Io.put_string* to print plain strings to standard output, and type-specific formatter classes (e.g., *FORMAT_INTEGER*) to convert numeric types into formatted strings. With the goal of making the translated code as close as possible to standard Eiffel, C2Eif replaces calls to *printf* with equivalent invocations of *Io.put_string* and the formatters when possible: whenever *printf*'s returned value is not used, and the format string is a constant literal (or only one argument is passed to *printf*, hence the string is meant to be interpreted verbatim). In these situations, C2Eif parses literal format strings to translate them into equivalent calls to *Io.put_string*. If this process finds a mismatch between a format specifier and the type of the corresponding argument to *printf*, it issues a warning. In these cases, and in all other situations where

direct usage of *put_string* is not possible, C2Eif falls back to use wrapped calls to the external *printf* function. The tool supports the same optimizations for the variants of *printf* such as *fprintf*.

3.3.6 Overview of the Translation Steps

In this section we give an overview of all translation steps as currently implemented in the supporting tool C2Eif. Each step is implemented in a separate class; below we give the class name, the description of its purpose and a simple example, where appropriate. While most of the steps perform successive incremental translations on the AST, a few compute information required in later steps.

The order of the steps was defined in an "ad hoc" manner during the development of C2Eif. The basic principle is to apply simplifying and unifying transformations (e.g. removing typedefs or adapting increment and decrement) as early as possible, so that the following steps don't have to deal with special cases. The detailed order, however, was subject to constant adaptation.

A theoretical foundation for incremental transformation ordering would be of great value since this is a common problem I have encountered not only in this thesis with C2Eif and J2Eif, but also in projects in industry.

- 1. SOURCE_LOADER creates an AST from the provided CIL C file.
- 2. *TYPEDEF_REMOVER* removes **typedef** declarations and replaces **typedef** types with their basic C types:

typedef unsigned int $size_t; \rightarrow$ **unsigned int** *count*; $size_t count;$

3. ENUM_TYPE_TRANSFORMER changes declarations with enum types to use the corresponding C basic type (int or unsigned int) and replaces number literals cast to an enum type (mostly introduced by CIL) with the corresponding enum field name:

| C | | CIL | C2Eif |
|--------------------|---|------------------------|-------|
| enum da saturda | 0 | num day d (enum day | 8 |

See Section 3.3.1.

- 4. FORWARD_DECLARATIONS_REMOVER removes all forward declarations.
- 5. *BINDING_ADDER* computes declaration and type bindings for expressions.

6. *INCREMENT_DECREMENT_TRANSFORMER* changes increment and decrement expressions to the corresponding regular assignments (CIL moved expressions with side-effects to independent statements):

 $i++; \quad o \quad i=i+1;$

7. *SIZEOF_TRANSFORMER* transforms **sizeof**() expressions to the equivalent Eiffel counterparts:

 $sizeof(int) \rightarrow \{PLATFORM\}.Integer_32_bytes$

8. *FLUSH_TRANSFORMER* transforms *flush()* calls to the Eiffel standard library counterparts:

| fflush(stdout); | \rightarrow | $Io.standard_default.flush$ |
|-----------------|---------------|------------------------------|
| fflush(stderr); | / | Io.error.flush |

See Section 3.4.3.

9. CIL_CHAR_TRANSFORMER reverts CILs char[] initialization adaptions to use regular string literals:

| С | CIL | C2Eif |
|--|--|---|
| $\mathbf{char} \ s[] = \mathbf{"ab"};$ | $egin{array}{llllllllllllllllllllllllllllllllllll$ | $\mathbf{char} \ s[3] = \mathbf{"ab} \backslash \mathbf{000"};$ |

10. CIL_POINTER_ACCESS_TRANSFORMER reverts CILs pointer access adaptions to more readable array style accesses:

$$rac{ ext{C} ext{CIL} ext{C2Eif}}{s[1] ext{ }*(s+1) ext{ }s[1]}$$

11. ASSIGNMENT_TRANSFORMER transforms all assignment variants to the standard assignment:

 $i *= 3; \rightarrow i = i * 3;$

12. POINTER_ACCESS_INDEX_TRANSFORMER ensures that the index for pointer accesses is of type int:

| unsigned int $ui = 1;$ | | unsigned int $ui = 1;$ |
|-----------------------------|---------------|----------------------------------|
| char *s = "abc"; | \rightarrow | $\mathbf{char}\;*s="abc";$ |
| $printf("\%c \ n", s[ui]);$ | | $printf("\%c \ n", s[(int)ui]);$ |

13. ARITHMETIC_OPERATION_TRANSFORMER adapts arithmetic operations not directly supported by Eiffel to supported ones:

14. CAST_REMOVER removes unnecessary casts (mostly introduced by CIL):

| C | CIL | C2Eif |
|---|--|---|
| $\mathbf{char} *s =$ " \mathbf{abc} ": | $\mathbf{char} *s = (\mathbf{char} *) \mathbf{"abc"};$ | $\mathbf{char} *s =$ " \mathbf{abc} ": |

15. *POINTER_TRANSFORMER* adapts pointer operations to feature calls as required in the Eiffel code:

16. CAST_TRANSFORMER transforms C casts to Eiffel casts:

(int)1.2 \rightarrow (1.2).truncated_to_integer

17. *PRINTF_TRANSFORMER* transforms *printf()* calls to the Eiffel library conterparts where possible:

 $\begin{array}{rcl} \textit{printf}(\texttt{"Version: }\%d\backslash n", & \rightarrow & \textit{Io.put_string}(\texttt{"Version: "} + & \textit{VERSION}); & & \textit{VERSION.out + "}\backslash n"); \end{array}$

See Section 3.3.5.

18. *STD_STREAM_TRANSFORMER* replaces *stdin*, *stdout* and *stderr* with their Eiffel equivalent:

| stdin | | $Io.input.file_pointer$ |
|--------|---------------|---------------------------------|
| stdout | \rightarrow | ${\it Io.output.file_pointer}$ |
| stderr | | Io.error.file pointer |

19. *LITERAL_TRANSFORMER* adapts C literals to Eiffel literals where necessary:

"\ \mathbf{t} \ \mathbf{r} \ \mathbf{n} " \rightarrow "% T% R% N"

20. BOOLEAN_ TRANSFORMER transforms all conditional expressions into boolean expressions:

 $if(1)\{\dots\} \rightarrow if((1).to_boolean)\{\dots\}$

21. PARAMETER_ASSIGNMENT_TRANSFORMER removes assignments to formal parameters, using auxiliary local variables instead:

22. ASSEMBLER_ TRANSFORMER moves inline assembly code into separate functions (in Eiffel they become inline C code with inline assembly) and adds calls to them:

```
void foo() {
                                     int src = 123;
                                     int dest;
                                     asm1(\&dest, \&src);
                                   }
void foo() {
                                  void asm1(int * dest p, int * src p) {
 int src = 123;
  int dest;
                                     int dest = *dest \ p;
  asm ("mov %1, %0":
                                    int src = *src \ p;
       =\mathbf{r} (dest) :
       "r" (src));
                                     asm ("mov %1, %0" :
}
                                          =\mathbf{r} (dest) :
                                          "r" (src));
                                     *dest p = dest;
                                     *src_p = src;
                                   }
```

23. VARIABLE_ADDRESS_TRANSFORMER turns variables, whose address are taken, to one-element arrays:

 $\begin{array}{cccc} \text{void } \textit{foo}() \{ & \text{void } \textit{foo}() \{ \\ & \text{int } i = 23; \\ & \text{int } *ip = \&i; \\ & printf("\%d \%d", i, *ip); \\ \} & \rightarrow \\ \end{array} \xrightarrow{} \begin{array}{c} \text{void } \textit{foo}() \{ \\ & \text{int } i[1] = \{23\}; \\ & \text{int } *ip = i; \\ & Io.put_string ((*i).out + " " + \\ & (*ip).out); \\ \end{array} \right.$

See Section 3.3.2.

24. ADDRESS_OPERATOR_TRANSFORMER adapts the address-of operator in cases that are not directly supported in Eiffel:

& foo[bar] \rightarrow foo + bar

- 25. BREAK_CONTINUE_RETURN_TRANSFORMER transforms the **break**, **continue** and **return** statements to equivalent code using a combination of boolean flags and conditional statements. See Section 3.3.3.
- 26. LONGJMP_TRANSFORMER transforms setjmp() and longjmp() to a combination of exceptions and gotos. See Section 3.3.3.
- 27. SWITCH_TRANSFORMER transforms C switch statements to Eiffel inspect statements with gotos:

```
inspect \ i
                                        when 1 then
                                          goto state1;
                                        when 2 then
                                          goto state2;
                                        else
\mathbf{switch}(i) {
                                          goto state3;
  case 1: printf("1");
                                        end
  case 2: printf("2"); break;
  default: printf("3");
                                        state1:
                                          Io.put string ("1");
}
                                        state2:
                                          Io.put_string ("2");
                                          goto state4;
                                        state3:
                                          Io.put string ("3");
```

28. GOTO_TRANSFORMER transforms goto statements to equivalent Eiffel code. See Section 3.3.3.

state4:

- 29. VARARG_TRANSFORMER transforms functions with variable arguments into routines taking one TUPLE argument. See Section 3.3.3.
- 30. ALLOCA_TRANSFORMER transforms alloca() calls to use a helper class provided by C2Eif.
- 31. BUILTIN_ TRANSFORMER handles some exotic GCC builtin functions. E.g. removing __builtin_prefetch calls.
- 32. $EXPRESSION_AS_INSTRUCTION_TRANSFORMER$ adds a call to $do_nothing$ at the end of every expression used as an instruction: $printf(s1, s2); \rightarrow printf(s1, s2).do nothing;$
- 33. *EXPANDED_TRANSFORMER* restores expanded (copy-by-value) behavior of **structs** and *va_lists* by cloning them where necessary; this is required since **structs** and *va_lists* are translated into reference types:

 $\begin{array}{ll} \mbox{struct person } p1 = \{ \mbox{"Taco"}, \ 30 \}; & \rightarrow & \mbox{struct person } p1 = \{ \mbox{"Taco"}, \ 30 \}; \\ \mbox{struct person } p2 = p1; & \mbox{struct person } p2 = p1.twin; \end{array}$

- 34. *CFG_CREATOR* computes the control flow graph for the original C code.
- 35. *EIFFEL_CFG_CREATOR* computes the control flow graph for the Eiffel code (which might be different due to transformations of jump statements).

- 36. CALL GRAPH CREATOR computes the call graph.
- 37. UNUSED_SYSTEM_FEATURES_REMOVER removes unused system features (found by analyzing the call graph).
- 38. *CLASSES_START* prepares the source code for the creation of classes; sets class prefixes to avoid conflicting names.
- 39. CLASS_CREATOR creates classes based on the original C source files. See Section 3.3.4.
- 40. *CLASSES_FINISH* finishes up class creation; adds superclasses based on features used from the system interface. See Section 3.3.4.
- 41. *CIL_TEMP_VARIABLE_REMOVER* removes temporary variables introduced by CIL which were not needed in C2Eif transformations:

| \mathbf{C} | CIL | C2Eif |
|---|---|--|
| $\begin{array}{l} \textit{printf}(\texttt{"\%d} \ n\texttt{"},\\ \textit{printf}(\texttt{"a"})); \end{array}$ | $\begin{array}{l} {\rm int} \ tmp = printf("a");\\ printf("%d \n", tmp); \end{array}$ | $Io.put_string (printf("a").out + "\%N");$ |

- 42. *IDENTIFIER_TRANSFORMER* transforms names of fields, variables and functions to adhere to the Eiffel namespace and keyword constraints.
- 43. *INLINER* allows functions to be inlined as C source code instead of being translated to Eiffel (if this feature is activated in C2Eif).
- 44. *EIFFEL_FILE_WRITER* creates the Eiffel project (project classes, system interface classes, configuration files, C2Eif helper classes and libraries).

3.4 Evaluation and Discussion

This section evaluates the translation \mathcal{T} and its implementation in C2Eif with 13 programs and 4 testsuites.

3.4.1 Correct Behavior

Table 3.1 shows the results of translating 13 open-source C programs and a testsuite into Eiffel with C2Eif, running on a GNU/Linux box (kernel 2.6.37) with a 2.66 GHz Intel dual-core CPU and 8 GB of RAM, GCC 4.5.1, CIL 1.3.7, EiffelStudio 7.1.8. For each application, library, and testsuite Table 3.1

| | Size (CIL | LOCS) Eiffel | #Eiffel classes | Time (s) | Binary size (MB) | |
|---------------|---------------|-----------------|--------------------|-------------|---------------------|--|
| hello world | 8 | 15 | CLASSES 1 | (5) | 1.3 | |
| micro httpd | 565 | 1,934 | 16 | 1 | 1.5 | |
| xeyes | 1,463 | 10,661 | 78 | 1 | 1.8 | |
| less | 16,955 | 22,545 | 75 | 5 | 2.6 | |
| wget | 46,528 | 57,702 | 183 | 25 | 4.5 | |
| links | 70,980 | 100,815 | 211 | 33 | 13.9 | |
| vim | $276,\!635$ | 395,094 | 663 | 144 | 24.2 | |
| libSDL_mixer | 7,812 | 11,553 | 47 | 3 | | |
| libmongoDB | 7,966 | 10,341 | 43 | 3 | _ | |
| libpcre | 18,220 | 24,885 | 38 | 14 | - | |
| libcurl | $37,\!836$ | 65,070 | 289 | 18 | - | |
| libgmp | 61,442 | 79,971 | 370 | 21 | - | |
| libgsl | 238,080 | 344,115 | 978 | 85 | - | |
| gcc (torture) | $147,\!545$ | 256,246 | 2,569 | 79 | 1,576 | |
| Total | 932,035 | 1,380,947 | 5,561 | 433 | 1,626 | |

Table 3.1: Translation of 13 open-source programs and a testsuite.

reports: (1) the size (in lines of code) of the CIL version of the C code and of the translated Eiffel code; (2) the number of Eiffel classes created; (3) the time (in seconds) spent by C2Eif to perform the source-to-source translation (not including compilation from Eiffel source to binary); (4) the size of the binaries (in MBytes) generated by EiffelStudio.⁴

The 13 programs include 7 applications and 6 libraries; most of them are widely-used in Linux and other "*nix" distributions. hello world is the only toy application, which is however useful as baseline of translating from C to Eiffel with C2Eif. The other applications are: micro httpd 12dec2005, a minimal HTTP server; xeyes 1.0.1, a widget for the X Windows System that shows two googly eyes following the cursor movements; less 382-1, a text terminal pager; wget 1.12, a command-line utility to retrieve content from the web; links 1.00, a simple web browser; vim 7.3, a powerful text editor. The libraries are: libSDL_mixer 1.2, an audio playback library; libmongoDB 0.6, a library to access MongoDB databases; libpcre 8.31, for regular expressions; libcurl 7.21.2, a URL-based transfer library supporting protocols such as FTP and HTTP; libgmp 5.0.1, for arbitrary-precision arithmetic; libgs1 1.14, a powerful numerical library. The gcc "torture tests" are short but semantically complex pieces of C code, used as regression tests for the GCC compiler.

We ran extensive trials on the translated programs to verify that they behave as in their original C version, hence validating the correctness of the translation \mathcal{T} and its implementation in C2Eif. In addition to informal us-

⁴We do not give a binary size for libraries, because EiffelStudio cannot compile them without a client.

| | Execution time (s) | | | Ma | х % С | CPU | Max MB RAM | | |
|---------------|--------------------|------|--------------|--------------|-------|--------------|------------|-----|--------------|
| | С | Т | \mathbf{E} | \mathbf{C} | Т | \mathbf{E} | С | Т | \mathbf{E} |
| hello world | 0 | 0 | 0 | 0 | 30 | 30 | 1.3 | 5.5 | 5.3 |
| micro httpd | 5 | 37 | 46 | 99 | 99 | 99 | 2.3 | 7.8 | 5.6 |
| wget | 16 | 16 | - | 22 | 22 | - | 4.4 | 69 | - |
| libcurl | 199 | 212 | - | - | _ | - | _ | - | _ |
| libgmp | 44 | 728 | - | - | - | - | - | - | - |
| libgsl | 25 | 1501 | - | - | - | - | - | - | - |
| gcc (torture) | 0 | 5 | - | - | - | - | - | - | - |

Table 3.2: Performance comparison for 3 applications and 4 testsuites.

age, we performed systematic performance tests for some of the applications (described below), and ran standard testsuites on the three biggest libraries. **libcurl** comes with a client application and a testsuite of 583 tests defined in XML and executed by a Perl script calling the client; **libgmp** and **libgsl** respectively include testsuites of 145 and 46 tests, consisting of client C code using the libraries. All tests execute and pass on both the C and the translated Eiffel versions of the libraries, with the same logged output. For **libcurl**, C2Eif translated the library and the client application. For **libgmp** and **libgsl**, it translated the test cases as well as the libraries.

The gcc torture testsuite includes 1116 tests; the GCC version we used fails 4 of them; CIL (which depends on GCC) fails another 110 tests among the 1112 that GCC passes; finally, C2Eif (which depends on CIL) passes 989 (nearly 99%) and fails 13 of the 1002 tests passed by CIL. Given the challenging nature of the torture testsuite, this result is strong evidence that C2Eif handles the complete C language used in practice, and produces correct translations.

The 13 torture tests failing after translation to Eiffel target the following unsupported features. One test reads an int from a *va_list* (variadic function list of arguments) that actually stores a struct whose first field is a double; the Eiffel type-system does not allow this, and inspection suggests that it is probably a copy-paste error rather than a feature. Two tests exercise GCC-specific optimizations, which are immaterial after translation to Eiffel. Six tests target exotic GCC built-in functions, such as *builtin_frame_address*; one test performs explicit function alignment; and three rely on special bitfield operations.

3.4.2 Performance

Table 3.2 shows the result of trials that analyze the performance of six of the programs, plus the GCC torture testsuite, running on the same system as in Table 3.1. For each program or testsuite, Table 3.2 reports the execution time

(in seconds), the maximum percentage of CPU and the maximum amount of RAM (in MBytes) used while running. The table compares the performance of the original C versions (column C) against the Eiffel translations with C2Eif (column T), and, for the simpler examples, against manually written Eiffel implementations (column E) that transliterate the original C implementations using the closest Eiffel constructs (for example, *putchar* becomes *Io.put_character*) with as little changes as possible to the code structure. Maximum CPU and RAM usages are immaterial for the libraries and for the GCC testsuite, because their execution consisted of a large number of separate calls.

The performance of hello world demonstrates the base overhead, in terms of CPU and memory usage, of the default Eiffel runtime (objects, automatic memory management, and contract checking—which can however be disabled for applications where sheer performance is more important than having additional checks).

The test with micro httpd consisted in serving the local download of a 174 MB file (the Eclipse IDE); this test boils down to a very long sequence (approximately 200 million iterations) of inputting a character from file and outputting it to standard output. The translated Eiffel version incurs a significant overhead with respect to the original C version, but it is faster than the manually written Eiffel implementation. This might be due to feature lookups in Eiffel or to the less optimized implementation of Eiffel's character services. As a side note, we did the same exercise of manually transliterating micro httpd using Java's standard libraries; this Java translation ran the download example in 170 seconds, using up to 99% of CPU and 150 MB of RAM.

The test with wget downloaded the same 174 MB Eclipse package over the SWITCH Swiss network backbone. The bottleneck is the network bandwidth, hence differences in performance are negligible, except for memory consumption, which is higher in Eiffel due to garbage collection (memory is deallocated only when necessary, hence the maximum memory usage is higher in operational conditions).

The test with libcurl consisted in running all 583 tests from the standard testsuite mentioned before. The total runtime is comparable in translated Eiffel and C.

The tests with libgmp and libgsl ran their respective standard testsuites. The overall slow-down seems significant, but a closer look shows that the large majority of tests run in comparable time in C and Eiffel: 30% of the libgmp tests take up over 95% of the running time; and 26% of the libgsl tests take up almost 99% of the time. The GCC torture tests incur only a moderate slow-down, concentrated in 3 tests that take 97% of the time. In all these experiments, the tests responsible for the conspicuous slow-down target operations that execute slightly slower in the translated Eiffel than in the native C (e.g., accessing a struct field) and repeat it a huge number of times, so that the basic slow-down increases many-fold. These bottlenecks are an issue only in a small fraction of the tests and could be removed manually in the translation.

Finally, the interactive applications (xeyes, less, links, and vim) run smoothly with good responsiveness, comparable to their original implementations.

In all, the performance overhead in switching from C to Eiffel significantly varies with the program type but, even when it is noticeable, it does not preclude the usability of the translated application or library in normal conditions (as opposed to the behavior in a few specific test cases).

3.4.3 Readability and Usability

This section shows more examples of code generated by C2Eif to demonstrate its readability and usability.

The first example is the translation of function *send_error* in micro httpd, which prints an error report formatted in HTML. We give the Eiffel translation below; readers familiar with C can easily figure out the behavior of the original C implementation, and Eiffel programmers will appreciate the usage of standard library services (e.g., *put_string*) to print strings and flush the output buffer.

```
send error (
        a status: INTEGER 32;
        a title: CE POINTER [INTEGER 8];
        a_extra_header: CE_POINTER [INTEGER_8];
        a_text: CE_POINTER [INTEGER_8]
  \mathbf{do}
     send headers (a status, a title, a extra header, ce string ("text/html"), -1,
           -1)
     Io.put string ("<html><head><title>" + a status.out + " " + eif string (
          a title) + "</title></head>N < body bgcolor = \%" # cc9999\%" > < h_4>" +
          a\_status.out + " " + eif\_string (a\_title) + "</h4>\%N")
     Io.put string (eif string (a text) + "%N")
     Io.put string ("<hr>%N<address><a href=%"http://www.acme.com/software
          /micro httpd/\%">micro httpd</a></address>\%N</body></html>\%N
          ")
     Io.standard default.flush
      exit(1)
   end
```

The second example demonstrates the usability of the translated libcurl. Consider a simple client class *PRINT_SOURCE_SEHOME*, which prints the source code of the home page at http://se.inf.ethz.ch. This is an implementation using libcurl translated with C2Eif:

-- Using libcurl translated with C2Eif:

 \mathbf{class}

PRINT_SOURCE_SEHOME

$\mathbf{inherit}$

LIBCURL_CONSTANTS

create

make

feature

make

end

EiffelStudio includes a manually encoded library that wraps libcurl. The following is an implementation of class *PRINT_SOURCE_SEHOME* that uses the manually wrapped library. Notice the similarity in structure and form between the two implementations; the second one is even slightly more complex, because it needs a conditional to check that the dynamically linked library is reachable at runtime, whereas the first implementation (using C2Eif) does not depend on external libraries since libcurl has been translated to regular Eiffel.

-- Using EiffelStudio's libcurl wrapper: class

PRINT_SOURCE_SEHOME

inherit

CURL OPT CONSTANTS

create

make

feature

make local l_curl_easy: CURL_EASY_EXTERNALS l curl handle: POINTER *l* result: INTEGER_ 32 do create *l* curl easy if *l* curl easy.is dynamic library exists then $l \ curl \ handle := l \ curl \ easy.init$ l curl easy.setopt string (l curl handle, Curlopt url, "se .inf.ethz.ch") l result := l curl easy.perform (l curl handle)*l* curl easy.cleanup (*l* curl handle) else Io.error.put string ("cURL library not found.N") end end

end

3.4.4 Safety and Debuggability

What are the benefits of automatically porting C code to Eiffel? One obvious advantage is the *reusability* of the huge C code base. This section demonstrates that the higher-level features of Eiffel can bring other benefits, in terms of improved *safety* and easier *debugging* of applications automatically generated using C2Eif.

Uncontrolled format string is a well-known vulnerability [6] of C's

printf library function, which permits malicious clients to access data in the stack by supplying special format strings. Consider for example the C program:

```
int main (int argc, char * argv[]) {
    char *secret = "This is secret!";
    if (argc > 1) printf(argv[1]);
    return 0;
}
```

What is the behavior of code vulnerable to uncontrolled format strings, when translated to Eiffel with C2Eif? In simple *printf* uses with just one argument as in the example, the translation replaces calls to *printf* with calls to Eiffel's *Io.put string*, which prints strings verbatim without interpreting them; therefore, the translated code is not vulnerable in these cases. The replacement was possible in 65% of all the *printf* calls in the programs of Table 3.1. C2Eif translates more complex uses of *printf* (for example, with more than one argument and no literal format string such as printf(argv[1], argv[2])into wrapped calls to the external *printf* function, hence the vulnerability still exists. However, it is less extensive or more difficult to exploit in Eiffel: primitive types (such as numeric types) are stored on the stack in Eiffel as they are in C, but Eiffel's bulkier runtime typically stores them farther up the stack, hence longer and more complex format strings must be supplied to reach the stack data (for instance, a variation of the example with *secret* requires 386 %x in the format string to reach local variables). On the other hand, non-primitive types (such as strings and structs) are wrapped by Eiffel classes in C2Eif, which are stored in the heap, hence unreachable directly by reaching stack data. In these cases, the vulnerability vanishes in the Eiffel translation.

Debugging format strings. C2Eif also parses literal format strings passed to *printf* and detects type mismatches between format specifiers and actual arguments. This analysis, necessary when moving from C to a language with a stronger type system, helps debug incorrect and potentially unsafe uses of format strings. Indeed, a mismatch detected while running the 145 libgmp tests revealed a real error in the library's implementation of macro *TESTS_REPS*:

char *envval, *end; /* ... */ long repfactor = strtol(envval, &end, 0); if(*end || repfactor ≤ 0) fprintf (stderr, "Invalid repfactor: %s.\n", repfactor); String envval should have been passed to *fprintf* instead of **long** repfactor. GCC with standard compilation options does not detect this error, which may produce garbage or even crash the program at runtime. Interestingly, version 5.0.2 of **libgmp** patches the code in the wrong way, changing the format specifier %s into %ld. This is still incorrect because when envval does not encode a valid "repfactor", the outcome of the conversion into **long** is unpredictable. Finally, notice that C2Eif may also report false positives, such as **long** v ="**Hello!**"; printf("%s", v) which is acceptable (though probably not commendable) usage.

Out-of-bound error detection. C arrays translate to instances of class CE_ARRAY (see Section 3.3.1), which includes contracts that signal outof-bound accesses to the array content. Therefore, out-of-bound errors are much easier to detect in Eiffel applications using components translated with C2Eif. Simply by translating and running the libgmp testsuite, we found an off-by-one error causing out-of-bound access (our patch is included in the latest library version); the error does not manifest itself when running the original C version. More generally, contracts help detect the precise location of array access errors. Consider, for example:

/* 1 */ int * buf = (int *) malloc(sizeof (long long int) * 10); /* 2 */ buf = buf - 10; /* 3 */ buf = buf + 29; /* 4 */ *buf = 'a'; buf++; /* 5 */ *buf = 'b';

buf is an array that stores 20 elements of type **int** (which has half the size of **long long int**). The error is on line 5, when *buf* points to position 20, out of the array bounds; line 2 is instead OK: *buf* points to an invalid location, but it is not written to. This program executes without errors in C; the Eiffel translation, instead, stops exactly at line 5 and signals an out-of-bound access to *buf*.

Array bound checking may be disabled, which is necessary in borderline situations where out-of-bound accesses do not crash because they assume a precise memory layout. For example, **links** and **vim** use statements of the form *block* *p = (block *)malloc(sizeof(struct block) + len), with len > 0, to allocate struct datatypes of the form struct block { /*... */char b[1]; }. In this case, p points to a struct with room for 1 + len characters in $p \rightarrow b$; the instruction $p \rightarrow b[len] = i$ is then executed correctly in C, but the Eiffel translation assumes $p \rightarrow b$ has the statically declared size 1, hence it stops with an error. Another borderline situation is with multi-dimensional arrays, such as double a[2][3]. An iteration over a's six elements with double *p = & a[0][0] translated to Eiffel fails to go past the third element, because it sees a[0][0] as the first element of an array of length 3 (followed by another array of the same length). A simple cast **double** * p = (**double***)a achieves the desired result without fooling the compiler, hence it works without errors also in translated code. These situations are examples of unsafe programming more often than not.

More safety in Eiffel. Our experiments found another bug in libgmp, where function $gmp_sprintf_final$ had three formal input arguments, but was only called with one actual through a function pointer. Inspection suggests it is a copy-paste error of the other function $gmp_sprintf_reps$. The Eiffel version found the mismatch when calling the routine and reported a contract violation. Easily finding such bugs demonstrates the positive side-effects of translating widely-used C programs into a tighter, higher-level language.

3.4.5 Maintainability

A tool such as C2Eif, which provides automatic translation between languages, is applicable in different contexts within general software maintenance and evolution processes. This section discusses some of these applications and how suitable C2Eif can be for each of them.

Reuse in clients. The first, most natural application is using C2Eif to automatically *reuse* large C code-bases in Eiffel. This is not merely a possibility, but something extremely valuable for Eiffel, whose user community is quite small compared to those of other mainstream languages such as C, Java, or C++. Since we released C2Eif to the public as open-source, we have been receiving several requests from the community to produce Eiffel versions of C libraries whose functionalities are sorely missed in Eiffel, and whose native implementation would require a substantial effort to get to software of quality comparable to the widely tested and used C implementations. This was the case, in particular, of libSDL_mixer, libmongoDB, and libpcre, whose automatic translations created using C2Eif were requested from the community and are now being used in Eiffel applications. We are also aware of some Eiffel programmers directly trying to use C2Eif to translate useful C libraries and deploy them in their own software.

This form of reuse mainly entails writing Eiffel client code that accesses translated C components. Supporting it requires tools that handle the full C language as used in practice, and that produce translated APIs understandable and usable with a programming style sufficiently close to what is the norm in Eiffel, without requiring in-depth understanding of the C conventions.

When a C library undergoes maintenance, the introduced changes have the same impact on the C and on the Eiffel clients of the library. In particular, if the changes to the library do not break client compatibility (that is, the API does not change), one should simply run C2Eif again on the new library version and replace it in the Eiffel projects that depends on it. If the API changes, clients may have to change too, independent of the language they are written in.

Evolution of translated libraries. Once a program is translated from C to Eiffel, one may decide it has become part of the Eiffel ecosystem, and hence it will undergo maintenance and evolution as any other piece of Eiffel code. In this scenario, C2Eif provides an immediately applicable solution to port C code to Eiffel, whereas the ensuing maintenance effort is distributed over an entire lifecycle and devoted to improve the automatic translation (for example, removing the application-dependent performance bottlenecks highlighted in Section 3.4.2) and completely conforming it to the Eiffel style.

Such maintenance of translations is the easier the closer the generated code follows Eiffel conventions and, more generally, the object-oriented paradigm. Providing a convincing empirical evaluation of the readability and maintainability of the code generated by C2Eif (not just from the perspective of writing client applications) is beyond the scope of the present work. Notice, however, that C2Eif already follows numerous Eiffel conventions such as for the names of classes, types, and local variables, which might look verbose to hard-core C programmers but are de rigueur in Eiffel. Follow-up work, which we discuss in Chapter 4, has targeted the object-oriented reengineering of C2Eif translations. In all, while the translations produced by C2Eif still retain some "C flavor", we believe they are overall understandable and modifiable in Eiffel with reasonable effort.

Two-way propagation of changes. One more maintenance scenario occurs if one wants to be able to independently modify a C program and its translation to Eiffel, while still being able to propagate the changes produced in each to the counterpart. For example, this scenario applies if a C library is being extended with new functionality, while its Eiffel translation produced by C2Eif undergoes refactoring to optimize it to the Eiffel environment. This scenario is the most challenging of those discussed in this section; it poses problems similar to those of merging different development branches of the same project. While merge conflicts are still a bane of collaborative development, modern version control systems (such as Git or Mercurial) have evolved to provide powerful support to ease the process of conflict reconciliation. Thus, they could be very useful also in combination with automatic translators such as C2Eif to be able to integrate changes in C with other changes in Eiffel.

3.4.6 Limitations

The only significant limitations of the translation \mathcal{T} implemented in C2Eif in supporting C programs originate in the introduction of strong typing: programming practices that implicitly rely on a certain memory layout may not work in C applications translated to Eiffel. Section 3.4.4 mentioned some examples in the context of array manipulation (where, however, the checks on the Eiffel side can be disabled). Another example is a function int *trick* (int *a*, int *b*) that returns its second argument through a pointer to the stack, with the instructions int *p = & a; return *(p+1). C2Eif's translation assumes *p* points to a single integer cell and cannot guarantee that *b* is stored in the next cell.

Furthermore, the GCC torture testsuite highlighted a few exotic GCC features currently unsupported by C2Eif (Section 3.4.1), which may be handled in future work.

3.5 Related Work

We have presented a survey of the legacy code migration field; in Section 2.1 for wrapping foreign code and in Section 2.2 for translating foreign code. C2Eif is a considerable contribution to the field of automatic foreign code translation and can also be used to automatically wrap foreign code.

Automatically translating foreign code. Adding C2Eif to Table 2.2 shows the advantages over other solutions for the C programming language:

| | target language | completely automatic | available | readability | external libraries | pointer arithmetic | gotos | inlined assembly |
|--------------|--------------------|-------------------------|-----------|-------------|-----------------------|-----------------------|------------------------|---------------------|
| Ephedra | Java | no | no | + | no | no | no | no |
| Convert2Java | Java | no | no | + | no | no | no | no |
| C2J++ | Java | no | no | + | no | no | no | no |
| C2J | Java | no | yes | _ | no | yes | no | no |
| C++2Java | Java | no | yes | + | no | no | no | no |
| C++2C# | C# | no | yes | + | no | no | no | no |
| C2Eif | Eiffel | yes | yes | + | yes | yes | yes | yes |

Table 3.3: Tools translating C to O-O languages.

A limitation of other solutions is that they are not automatic and hardly handle the trickier or specialized parts of the C language, which are tempting to dismiss as unimportant "corner cases", but figure prominently in realworld programs. C2Eif on the other hand is completely automatic, covers the entire C language as used in practice and has been tested on programs of considerable size.

Automatically wrapping foreign code. As presented in Section 3.3.4, C2Eif can automatically create wrappers for external functions and variables to access pre-compiled C libraries (e.g., for I/O). C2Eif can therefore also be used to automatically create wrappers for foreign code. Instead of processing the source code of a library with C2Eif to get a translation, it is sufficient to just process the header files of that library to get a wrapper.

Safer C. Many techniques exist aimed at ameliorating the safety of existing C code; for example, detection of format string vulnerability [5], outof-bound array accesses and other memory errors [38, 34], or type errors [33]. C2Eif has a different scope, as it offers improved safety and debuggability as *side-benefits* of automatically porting C programs to Eiffel. This shares a little similarity with Ellison and Rosu's formal executable semantics of C [9], which also finds errors in C program as a "side effect" of a rigorous translation.

3.6 Summary

This chapter presented a complete translation of C programs into Eiffel, and its implementation in a freely available tool C2Eif. Experiments showed that C2Eif correctly translates complete applications and libraries of significant size, and takes advantage of some of Eiffel's advanced features to produce safer code.

CHAPTER 4

Object-Oriented Reengineering

4.1 Introduction

The reasons behind the widespread adoption of object-oriented programming languages have to be found in the powerful mechanisms they provide, which help design and implement clear, robust, flexible, and maintainable programs. Classes, for example, are modular constructs that support strong encapsulation, which makes for components with high cohesion and low coupling; inheritance and polymorphism make classes extensible, thus promoting flexible reuse of implementations; exceptions can handle inter-procedural behavior without polluting functional and modular decomposition; and contracts seamlessly integrate specification and code, and support abstract yet expressive designs.

Competent programmers, however, try to achieve the same design goals encapsulation, extensibility, and so on—even when they are implementing in a programming language that does not offer object-oriented features. A developer adopting the C programming language, for example, will use files as primitive modules collecting **structs** and functions operating on them; will implement exception handling through a disciplined use of *setjmp* and *longjmp*; will use conditional checks and defensive programming to define valid calling contexts in a way somewhat similar to preconditions.

This chapter presents a novel technique, and a supporting tool AutoOO, that extracts such implicit design elements from C programs and uses them to build reengineered object-oriented programs.

While AutoOO translates C to Eiffel, the very same reengineering techniques are applicable to other object-oriented programming languages.

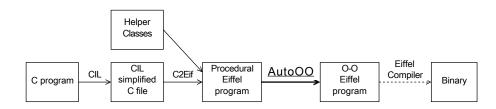


Figure 4.1: Object-oriented reengineering with C2Eif and AutoOO.

C2Eif and AutoOO. The tool AutoOO builds on top of C2Eif, discussed in Chapter 3. Figure 4.1 shows how C2Eif and AutoOO are combined in a toolchain that goes from procedural C input to object-oriented Eiffel output. The C source program is processed by CIL [32], which simplifies some C constructs (for example, there is only one type of loop in CIL); C2Eif translates the CIL output into a procedural Eiffel program; AutoOO processes the C2Eif output, introduces the transformations described in Sections 4.3 and 4.4, and outputs the reengineered object-oriented Eiffel programs that can be compiled.

In other words, C2Eif produces Eiffel code functionally equivalent to C but without any object-oriented reengineering. AutoOO implements the novel technique described in this chapter to extract high-quality object-oriented designs from procedural code; it relies on C2Eif only to produce a raw translation of C into Eiffel.

From the user perspective, AutoOO and C2Eif are the same tool since AutoOO has been added to the user inferface of C2Eif.

Outline. In the rest of the chapter, Section 4.2 defines the goals of AutoOO reengineering, how they are assessed, and the design principles followed. Section 4.3 discusses how AutoOO introduces elements of objectoriented design—in particular, how it populates classes. Section 4.4 discusses how it introduces contracts and exceptions. Section 4.5 presents the evaluation of the correctness, scalability, and performance of AutoOO based on 10 reengineered applications and libraries. Section 4.6 reviews the fundamental aspects of the object-oriented design style introduced by AutoOO and how they make for usable reengineered programs. Section 4.7 discusses the current limitations of AutoOO. Section 4.8 reviews related work and compares AutoOO against existing tools and approaches to object-oriented reengineer-ing.

4.2 O-O Reengineering: Goals, Principles, and Evaluation

The overall goal of AutoOO reengineering is *expressing* the design *implicit* in procedural programs using constructs and properties of the object-oriented paradigm. For example, we restructure and encapsulate the code into classes that achieve a high cohesion and low coupling, we make use of inheritance to reuse code, and so on.

While reengineering in its most general meaning—the reconstruction of "a system in a new form" [3]—may also introduce new functionality or mutate the existing one (for example, with corrective maintenance), the present work tries not to deviate from the original intentions of developers as reflected in the procedural implementations. For example, we do not introduce exceptions unless the original program defines some form of inter-procedural execution path. We adopt a conservative approach because we want a reengineering technique that:

- is *completely automatic*, not just a collection of good practices and engineering guidelines;
- always produces *correct* reengineerings, that is programs that are functionally equivalent to the original procedural programs.

Improving and extending software are important tasks, but largely orthogonal to our specific goals and requiring disparate techniques. For example, there are serviceable tools to infer specifications from code (to mention just a few: [10, 21, 51]) which can be applied atop our reengineering technique to get better code specification automatically; but including them in our work would weaken the main focus of the contribution.

The rest of this section presents other specific goals of AutoOO and how we assess them.

Case studies. The evaluation of AutoOO, described in the following sections, targets 10 of the open-source programs used for C2Eif in Table 3.1, totalling 750 KLOC (see Section 3.4 for details). The 10 programs include 7 applications - hello world, micro httpd, xeyes, less, wget, links, and vim - and 3 libraries - libcurl, libgmp, and libgsl. Section 4.5 discusses more details about the programs used in the experiments.

Correctness, scalability, and performance. In addition to systematic interactive usage, we assess *correctness* of the reengineering produced by Au-

toOO by running the standard regression test-suites available with the programs, hereby verifying that the output is the same in C and Eiffel. We also consider the *translation time* taken by AutoOO to guarantee that it scales up; and the *performance* of the Eiffel reengineered program to ensure that it does not incur a slowdown that severely compromises usability. Section 4.5 discusses these correctness and performance results.

Object-oriented design. AutoOO creates an object-oriented program consisting of a collection of classes; each class aggregates data definitions (attributes) and functions operating on them (routines). Section 4.3 presents the technique that extracts object-oriented design; we evaluate the quality of the object-oriented design produced by AutoOO with the following measures:

- Soundness: we manually inspected 43% of all classes produced by AutoOO (all projects but vim and libgsl) and we determined how many routines belong to the correct class, that is are indeed routines operating on the attributes of the class.
- Coupling and cohesion: the coupling of a class is measured as the ratio: number of accesses to features of other classes / number of accesses to features of the same class. When this ratio is low (less than 1 in the best cases), it shows that classes are loosely coupled and with high cohesion.¹
- *Information hiding* is measured as the ratio of private to public features. A high ratio indicates that classes make good usage of information hiding for encapsulation.
- Instance vs. class features: the ratio of instance to class features (called *static* members in Java) gives an idea of the "object-orientedness" of a design. A high ratio indicates a really *object* oriented design, as it makes limited usage of "global" class attributes and routines.
- *Inheritance*: we manually inspected all uses of inheritance introduced by AutoOO and we determined how many correctly define substitutable heir classes.

Contracts and exceptions. In addition to the core elements of objectoriented design, AutoOO also introduces high-level features often present in object-oriented languages: contracts and exceptions. AutoOO clearly distinguishes the purpose of contracts vs. exceptions.

¹Cohesion is normally defined as the dual of coupling.

| Reengineering step | # bundle routines | # datatype routines | <pre># bundle attributes</pre> | # datatype attributes | % sound datatype routines | average coupling | overall hiding | instance/class features | # inheriting classes |
|-----------------------|----------------------|------------------------|--------------------------------|--------------------------|---------------------------------|---------------------|----------------|----------------------------|-------------------------|
| 1. source files | 12,445 | 0 | 3,628 | 5,337 | - | 8.87 | - | 0.33 | 0 |
| | | (0%) | | (60%) | | 1.54 | | | |
| 2. function signature | 7,724 | 4,721 | 3,628 | 5,337 | 94% | 2.33 | - | 0.88 | 0 |
| | | (38%) | | (60%) | | 1.20 | | | |
| 3. call graph | 6,471 | 5,974 | 2,881 | 6,084 | 96% | 2.00 | 0.12 | 1.12 | 0 |
| | | (47%) | | (68%) | | 1.06 | | | |
| 4. inheritance | 6,471 | $5,\!974$ | 2,881 | 6,084 | 96% | 2.00 | 0.12 | 1.12 | 4 |
| | | (47%) | | (68%) | | 1.06 | | | |

Table 4.1: Object-oriented design metrics after each reengineering step applied to the 10 case study programs.

- *Contracts* replace annotations (not part of ANSI C but available as GCC extensions) and encode simple requirements on a function's input and guarantees on its output; they are discussed in Section 4.4.1.
- *Exceptions* replicate the behavior of *setjmp* and *longjmp* which divert the structured control flow in exceptional cases across functions and modules; they are discussed in Section 4.4.2.

4.3 Object-Oriented Design

AutoOO produces object-oriented designs that consist of collections of classes. The generated classes are of two kinds with different purposes:

- a *datatype class* combines the data definitions translating some C type definition (**struct** or **union**) with a collection of instance routines translating C functions operating on the type.
- a *bundle class* collects global variables and global functions present in some C source file and makes them available to clients as class features.

Only datatype classes are germane to object-oriented design, which emphasizes proper encapsulation of data definitions with the operations defined on them; bundle classes, however, are still necessary to collect elements that do not clearly belong exclusively to any datatype, such as globals shared by multiple clients. Thus, bundle classes are a safe fall-back that keeps the original modular units (the source files) instead of forcing potentially unsound refactoring. Corresponding to their roles, datatype classes contain mainly "proper" instance features (Section 4.3.3 discusses the exceptions), whereas bundle classes contain only class features (also called *static*). Note that Eiffel does not offer a direct counterpart to Java's *static* mechanism; equivalent semantics for a routine can be achieved by placing it into a stateless class and using a fresh instance of that class as a target for every call (see an example in Figure 4.3). We therefore use the term "class routine" in the Eiffel context to refer to a routine of such a stateless class.

AutoOO generates datatype and bundle classes in four steps:

- 1. Source file analysis creates the bundle classes and populates them based on the content of source files; it creates a datatype class for each structured type definition (struct or union). This step is a part of the basic translation performed by C2Eif.
- 2. *Function signature* analysis refactors routines from bundle to datatype classes, moving operations closer to the data definition they work on.
- 3. *Call graph* analysis refactors features from bundle to datatype classes, and shuffles routines among datatype classes, moving features to classes where they are exclusively used.
- 4. *Inheritance* analysis creates inheritance relationships between datatype classes based on their attributes.

The following subsections 4.3.1–4.3.4 describe the steps in detail with examples.

Table 4.1 reports how the various metrics mentioned in Section 4.2 change as we apply the four steps to the 10 case study programs. For each reengineering step, Table 4.1 reports:

- The number of bundle and datatype features² created, partitioned in routines and attributes.
- The percentage of *sound* datatype routines.³ A routine m of a datatype class T—that contains the data definition of a struct T or union T—is *sound* if manual analysis confirms that m implements an operation whose primary purpose is modifying or querying instances of T.
- The average (median) *coupling* of classes, where the coupling of a class T (with respect to the rest of the system) is defined as follows. An

 $^{^{2}}$ A bundle (or datatype) feature is a feature of a bundle (or datatype) class.

³Evaluated on all projects but vim and libgs1, as discussed in Section 4.2.

access is the read or write of an attribute, or a routine call; an access in the body of a routine m of T is in if it refers to a feature of Tother than m; it is out if it refers to a feature of a class other than T. When counting accesses in a routine m we ignore duplicates: if m's body calls r more than once, we only count it as one access. T's coupling is the ratio of out to in accesses of all its features. For each step, Table 4.1 reports two values of coupling; the value on top puts all classes of all programs together (hence larger projects dominate), while the bottom value computes medians per programs and then the median across programs.

- The *hiding* of classes, measured as the ratio of *private* to *public* features.
- The ratio of *instance* to *class* features.
- The number of classes defined using *inheritance*.

The rest of this section will discuss the figures shown in Table 4.1 to demonstrate how each reengineering step improves these object-oriented design metrics.

4.3.1 Source File Analysis

For each source file F.c in the program, the first reengineering step creates a bundle class F and populates it with translations of all the global variables and function definitions found in F.c. For each definition of a structured type T in F.c, the first step also creates a datatype class T that contains T's components as attributes. AutoOO only has to consider structured type definitions using **struct** or **union**; atomic type definitions and **enums** are handled in the initial processing by C2Eif. Since AutoOO's reengineering treats the two kinds of structured type declarations uniformly, we only deal with **structs** in the following to streamline the presentation; the handling of **unions** follows easily.

For example, when processing the C source file in Figure 4.2, the first step generates the datatype class *PERSON*:

class PERSON

feature age: INTEGER sex: BOOLEAN end

```
int majority_age = 18;
struct person {
    int age;
    bool sex;
};
void set_age(struct person *p, int new_age) {
    if(new_age ≤ 0) return;
    p→age = new_age;
}
bool overage(int age) {
    return (age > majority_age);
}
bool is_adult(struct person *p) {
    return overage(p→age);
}
```

Figure 4.2: C source file PersonHandler.c.

```
and the bundle class PERSON_HANDLER:
```

class $PERSON_HANDLER$ feature majority age: STATIC [INTEGER] once **Result**.*item* := 18end set age (p: POINTER [PERSON]; new age: INTEGER) local return: BOOLEAN do if new age ≤ 0 then return := Trueend if not *return* then p.item.age := new ageend end

```
overage (age: INTEGER): BOOLEAN
    do
        Result := (age > majority_age.item)
    end
is_adult (p: POINTER [PERSON]): BOOLEAN
    do
        Result := overage (p.item.age)
    end
```

end

Source file analysis sets up the dual bundle/datatype design and defines the classes of the system. The result is still far from good object-oriented design as the datatype classes are just empty containers mapping **structs** one-to-one, and in fact we have no hiding and a low instance/class feature ratio (the only instance features are the datatype attributes).

The overall coupling (first row in Table 4.1) is also quite high after step 1. This does not come as a surprise: because all routines are located in bundle classes, every read or write of a struct field from the original C code becomes an out access. The proliferation of out accesses is especially evident in libgmp, where the majority of modules have only out accesses. In general, coupling is higher for libraries in our experiments; this may indicate that coupling for library code should be measured differently, for example by considering the library in connection with a client. In any case, this is not a problem for our evaluation: the value of coupling after step 1 is merely a baseline that corresponds to purely procedural design; our goal is to measure how this value changes as we apply the next reengineering steps.

4.3.2 Function Signature Analysis

The second reengineering step moves routines from bundle to datatype classes according to their signature, with the intent of having data and routines operating on them in the same class.

Consider a routine m of bundle class M with signature $t_0 m (t_1 p_1, t_2 p_2, \ldots, t_n p_n)$, for $n \ge 0$. An argument p_k of m is *data-bound* if its type $t_k = T^*$ (pointer to T), where T is a datatype class. When a routine has more than one such argument, we consider only the first one in signature order. A data-bound argument p_k is globally used by m if it is accessed (read or written) at least once along every path of m's control flow graph, except

possibly for argument handling paths. An argument handling path is a path guarded by a condition that involves some argument p_h , with $h \neq k$, and terminated by a *return*.

For each routine m of a bundle class M that has a data-bound argument p_k of type $t_k = T^*$ which is globally used, the second reengineering step moves m into the datatype class T and changes its signature—which becomes nonstatic and drops argument p_k —and its body—which refers to p_k implicitly as **Current** (called **this** in Java). Accordingly, m's body may have to adjust other references to features of M that are now in a different class; also any call to m has to be adjusted following its new signature.

Continuing the example of Figure 4.2, the second reengineering step determines that *set_age* and *is_adult* can be refactored: argument *p* is data-bound and globally used in both routines (with the first instruction in *set_age* being an argument handling path). Hence, the two routines are moved from class *PERSON HANDLER* to class *PERSON* which becomes:

class

PERSON

```
feature
  age: INTEGER
  sex: BOOLEAN
  set age (new age: INTEGER)
     local
        return: BOOLEAN
     do
        if new age \leq 0 then
           return := True
        end
        if not return then
           age := new age
        end
     end
  is adult: BOOLEAN
     do
        Result := (create {PERSON_HANDLER}).overage (age)
     end
end
```

Function signature analysis introduces fundamental elements of objectoriented design. As reported in Table 4.1, manual inspection reveals that 94% of the routines moved to datatype classes are indeed operations on that type; this means that 97% of the features of datatype classes (attributes plus sound routines) are refactored correctly. Remember that our definition of soundness refers to design, not to correct behavior: even the 6% = 100% -94% "unsound" routines behave correctly as in the original C programs, even if they are arguably not allocated to the best class. Inspection also reveals some common causes of unsound refactorings. Some functions use a generic pointer (type **void***) as first argument, and then cast it to a specific **struct*** in the code; and in a few cases the pointer arguments are simply not reliable indicators of data dependence or are in the wrong order (more details below).

Coupling drastically reduces after step 2, because many routines that access attributes of datatype classes are now located inside those classes. This dominates over the increase in out accesses to bundle features from within the routines moved to datatype classes, also introduced by step 2. In particular, function signature analysis mitigates the high coupling we measured in the libraries. Finally, many routines have become instance routines, with an overall instance/class ratio of 0.88.

How restrictive is the choice to consider only the first data-bound argument to a datatype class for deciding where to move routines? For example, if the code in Figure 4.2 had another function void $do_birthday(struct \ person *p,$ struct log *l that increases p's age and writes to the log pointed to by l, should we move $do_birthday$ to datatype class log instead of person? The empirical evidence we collected suggests that our heuristics are generally not restrictive: we manually analyzed all 77 functions with multiple arguments of type "pointer to struct" in the case study programs and found only 3 cases where the "sound" refactoring would target an argument other than the first.

Another feature of function signature analysis as it is implemented in AutoOO is the choice to ignore routines with an argument p whose type t corresponds to a **struct**, but that is passed by *copy* (in other words, whose original type in C is t rather than t_*); we found 131 such cases among the programs of Table 4.2 and only 56 (43%) of them would have generated a sound refactoring. In all, we preferred not to consider arguments passed by copy because it would lead to unsound refactoring in the majority of cases; a more sophisticated analysis of this aspect belongs to future work.

Finally, the refactoring requirement that a data-bound argument must be globally used is not necessary, in most cases, to achieve soundness, but dropping it would introduce incorrect translations that change the behavior of the program in some cases. In fact, a function with an argument not used globally includes valid executions where the argument is allowed to be Void (known as null in C and Java); therefore, it cannot become an instance routine which always has an implicit non-Void target Current.

As an interesting observation about the application of reengineering to the programs of Table 4.2, we found that 40% of the routines moved to datatype classes in step 2 have a name that includes the datatype class name as prefix. For example, the routines operating on a datatype class *hash_table* in wget are named *hash_table_get*, *hash_table_put*, and so on. This suggests that, in the best cases, even purely syntactic information carries significant design choices. AutoOO takes advantage of this finding and removes such prefixes to increase the readability of the created code (see also the client example in Section 4.6).

4.3.3 Call Graph Analysis

The third reengineering step moves more features to datatype classes according to where the features are used, with the intent of encapsulating "utility" features together with the datatype definitions that use them exclusively.

Consider a feature n of any class N that is accessed (read, written, or called) only in a datatype class T. For each such feature n, the third reengineering step moves n into the datatype class T. If n is an instance routine or a class routine, it becomes an instance routine; if it is a class attribute, it remains a class attribute to preserve the original semantics of *static* attributes corresponding to global C variables (this is the only case where we add class features to datatype classes). Features moved to datatype classes in this step also become *private*, since they are not used outside the class they are moved to. Since moving a feature out of a class changes the global call graph, AutoOO performs the third reengineering step iteratively: it starts with the feature n with the largest number of accesses, and updates the call graph after every refactoring move, recalculating the set of candidate features for the next move.

Continuing the example of Figure 4.2, assume that routine *overage* of bundle class *PERSON_HANDLER* is only called by *is_adult* in datatype class *PERSON*, and that attribute *majority_age* is instead read also by other modules. Then, AutoOO moves *overage* to *PERSON* where it becomes non-*static* and *private*:

The attribute *majority_age* stays unchanged in class *PERSON_HANDLER*.

As reported in Table 4.1, call graph analysis refines the object-oriented design and introduces hiding when possible, that is for 12% of the features. Even if there are 2,290 private features, these are localized in only 139 classes, hence the average hiding per class is low (3% mean). Coupling decreases once more, as a result of moving utility routines to the class where they are used. The percentage of sound refactored routines increases to 96%; overall, 98% of the datatype features are refactored correctly. Step 3 also makes instance features the majority (53% of all features, or 1.12 instance feature per class feature).

Under the conservative approach taken by AutoOO, which creates functionally equivalent code, we judge that the values of hiding, coupling, and instance/class features reached after steps 1–3 strike a fairly good balance between introducing object-oriented features and preserving the original design as not to harm understandability due to unsound features in classes of the reengineered application. The example in Section 4.6 reinforces these conclusions from a user's perspective.

4.3.4 Inheritance Analysis

The fourth reengineering step introduces inheritance in order to make existing subtyping relationships between datatype classes explicit. The approach is similar to what has been suggested in [24]; in the original C code subtyping surfaces in the form of casts between different struct pointer types. Because the language does not provide any way to make one struct type conform to another, modelling subtyping in C requires frequent *upcasting* (conversion from a subtype to a supertype) as well as *downcasting* (from a supertype to a subtype). Inheritance analysis finds such casting patterns and establishes inheritance relationships between the involved types.

Consider two type declarations in the source C program:

struct $r \{ t_1 a_1; t_2 a_2; \ldots; t_m a_m; \};$ **struct** $s \{ u_1 b_1; u_2 b_2; \ldots; u_n b_n; \};$

We say that type s is cast to type r if there exists, anywhere in the program's code, a cast of the form (struct r*) e with e an expression of type struct s*. We say that type s extends type r if $n > m^4$ and, for all $1 \le i \le m$, the types t_i and u_i are equivalent. For every such types r and s such that s extends r and s is cast to r, r is cast to s, or both, the fourth reengineering step makes the datatype class for s inherit from r. Using a **rename** clause to rename

⁴The case n = m could be also supported but would rarely be useful with the programs tried so far.

attributes with different names, s becomes:

```
class

S

inherit

R

rename

a_1 as b_1,

a_2 as b_2,

\dots

a_m as b_n

end
```

feature

 b_{m+1} : u_{m+1} ... b_n : u_n -- Rest of the class unchanged.

end

Notice that AutoOO bases inheritance analysis on type information only, not on attribute *names*. Therefore, it requires renaming of attributes in general; implementing this feature in Java or similar languages, where renaming is not possible, would require some workaround (or simply dropping inheritance when renaming is required).

Continuing the example of Figure 4.2, assume another struct declaration is struct student { int age; bool sex; int gpa; } and that, somewhere in the program, a variable of type person * is cast to (student *). Then, datatype class STUDENT becomes:

class STUDENT

inherit PERSON

feature

gpa: INTEGER

__ ...

end

While AutoOO identified 1,875 pairs t_1, t_2 of types where t_1 extends t_2 , and 96 pairs where t_1 is cast to t_2 , only 4 pairs satisfy both requirements. Hence, the introduction of inheritance in our experiments is limited to 4 classes (2 in each of xeyes and less). This is largely a consequence of the original C design where extensions of structs along these lines are infrequent, combined with the constraint that our reengineering create functionally equivalent code and be automatic. All few uses of inheritance AutoOO identified are, however, sound, in that the resulting types are real subtypes that satisfy the substitution principle. In contrast, manual inspection reveals that none of the other 92 = 96 - 4 pairs of cast types determine classes that are related by inheritance. Introducing inheritance for the other 1,871 pairs solely based on one type extending the other is most likely unsound without additional evidence. Many structs, for example, are collections of integer fields, but they model semantically disparate notions that are not advisable to combine. The other metrics in Table 4.1 do not change after inheritance analysis, assuming we count attributes in the *flattened* classes.

Interestingly, the two instances of inheritance we found in **less** use renaming to define lists as simplified header elements. For example:

The two types are indeed compatible, and the renaming makes the code easier to understand even without comments.

4.4 Contracts and Exceptions

AutoOO introduces contracts and exceptions to improve the readability of the classes generated in the reengineering. Section 4.4.1 explains how AutoOO builds contracts from compiler-specific function annotations and from simple implicit properties of pointers found by static analysis. Section 4.4.2 discusses how exceptions can capture the semantics of *longjmp*.

4.4.1 Contracts

Contracts are simple formal specification elements embedded in the program code that use the same syntax as Boolean expressions and are checked at runtime. AutoOO constructs two common kinds of contracts that annotate routines, namely preconditions and postconditions. A routine's precondition (introduced by **require**) is a predicate that must hold whenever the routine is called; it is the caller's responsibility to establish the routine's precondition before calling it. A routine's postcondition (introduced by **ensure**) is a predicate that must hold whenever the routine terminates; it is the routine's body responsibility to guarantee the postcondition upon termination.

AutoOO creates contracts from two information sources commonly available in C programs:

- GCC function attributes;
- globally used pointer arguments.

Based on these, AutoOO added 3,773 precondition clauses and 13 postcondition clauses to the programs in Table 4.2.

GCC function attributes The GCC compiler supports special function annotations with the keyword <u>__attribute__</u>. GCC can use these annotations during static analysis for code optimization and to produce warnings if the attributes are found to be violated. Among the many annotations supported—most of which are relevant only for code optimization, such as whether a function should be inlined—AutoOO constructs preconditions from the attribute *nonnull* and postconditions from the attribute *noreturn*. The former specifies which of a function's arguments are required to be non-**Void**; the latter marks functions that never return (for example, the system function *exit*). For each routine $m(t_1 p_1, \ldots, t_m p_m)$ corresponding to a C function with attribute *nonnull* (i_1, \ldots, i_n) , with $n \ge 0$ and $1 \le i_1, \ldots, i_n \le m$ denoting arguments of *m* by position, AutoOO adds to *m* the precondition

require $p_{i_1} \neq \text{Void}$ $p_{i_2} \neq \text{Void}$ \dots $p_{i_n} \neq \text{Void}$

that the arguments p_{i_1}, \ldots, p_{i_n} be non-Void. For each routine *m* corresponding to a C function with attribute *noreturn*, AutoOO adds to *m* the postcondition **ensure False** that would be violated if *m* ever terminates.

Extending the example of Figure 4.2, the function:

```
__attribute__(( nonnull(2), noreturn ))
void kill(struct person *p, struct person *q) {
    /*...*/
    printf("A person is killed at age %d", q→age);
    exit(1);
}
```

gets the following signature after reengineering (assuming the first argument becomes **Current**):

```
\begin{array}{l} kill \; (q: \; POINTER \; [PERSON]) \\ \textbf{require} \\ q \neq \textbf{Void} \\ \textbf{ensure} \\ \textbf{False} \\ \textbf{end} \end{array}
```

GCC function attributes determined 266 precondition and 13 postcondition clauses in the programs of Table 4.2.

Globally used pointers Section 4.3.2 defined the notion of globally used argument: an argument that is accessed (read or written) at least once along every path in a routine's body. Based on the same notions, for each pointer argument p of a routine m that is globally used in m on all paths (including argument-handling paths), AutoOO adds to m the precondition require $p \neq Void$ that p be non-Void. The precondition does not change the behavior of the routine: if m were called with p = Void, m would eventually crash in every execution when accessing a Void reference, and hence $p \neq Void$ is a necessary condition for m to correctly execute.

Through globally used pointer analysis, AutoOO introduced 3,507 precondition clauses in the programs of Table 4.2.

Defensive programming is a programming style that tries to detect violations of implicit preconditions and takes countermeasures to continue execution without crashes. For example, when function set_age in Figure 4.2 is called with a non-positive new_age , it returns without changing p's age attribute, thus avoiding corrupting it with an invalid value. While defensive programming and programming with contracts have similar objectives defining necessary conditions for correct execution—they achieve them in very different ways: while contracts clearly specify the semantics of interfaces and assign responsibilities for correct execution, defensive programming just tries to communicate failures while working around them. This fundamental difference is the reason why we do not use contracts to replace instances of defensive programming when reengineering: doing so would change the behavior of programs. In the case of set_age , for example, a precondition require $new_age > 0$ would cause the program to terminate with an error whenever the precondition is violated, whereas the C implementation continues execution without effects. In addition, C functions often use integer return arguments as error codes to report the outcome of a procedure call; introducing contracts would make clients incapable of accessing those codes in case of error.

Relaxed contracts for memory allocation The GCC distribution we used in the experiments provides <u>__attribute__</u> annotations (see Section 4.4.1) also for system libraries. In particular, the memory allocation functions *memcpy* and *memmove*:

```
__attribute__ (( nonnull (1, 2) ))
extern void *memcpy(void *dest, const void *src, size_t n);
```

```
__attribute__ (( nonnull (1, 2) ))
extern void *memmove(void *dest, const void *src, size t n);
```

require that their pointer arguments dest and src be non-Void. By running the reengineering produced by AutoOO, we found that this requirement is often spuriously violated at runtime: when the functions are called with the third argument n equal to 0, they return without accessing either dest or src, which can therefore safely be Void. Correspondingly, AutoOO builds the contracts for these functions a bit differently:

require

n > 0 implies (dest \neq Void and $src \neq$ Void)

that is *dest* and *src* must be non-Void only if n is non-zero. This inconsistency in GCC's annotations does not have direct effects at runtime in C because annotations are not checked. We ignore whether it might have other subtle undesirable consequences as the compiler may use the incorrect information to optimize binaries.

4.4.2 Exceptions

Object-oriented programming languages normally include dedicated mechanisms for handling exceptional situations that may occur during execution. While error handling is possible also in procedural languages such as C, where it is typically implemented with functions returning special error codes, exceptions in object-oriented languages are more powerful because they can traverse the call stack searching for a suitable handler; this makes it possible to easily cross the routine and class boundaries in exceptional situations, without need to introduce a complex design that harms the natural modular decomposition effective in all non-exceptional situations.

| | Size (LO | TRANSLATION | Binary | | |
|-------------|----------------|--------------|-----------|-----|-----------|
| | Procedural (C) | O-O (Eiffel) | # classes | (s) | size (MB) |
| hello world | 8 | 15 | 1 | 1 | 1.1 |
| micro httpd | 565 | 1,983 | 16 | 1 | 1.3 |
| xeyes | 1,463 | 10,665 | 77 | 1 | 1.6 |
| less | 16,955 | 22,709 | 75 | 5 | 2.3 |
| wget | 46,528 | 61,040 | 178 | 24 | 4.1 |
| links | 70,980 | 108,726 | 227 | 31 | 12.5 |
| vim | $276,\!635$ | 414,988 | 669 | 138 | 22.6 |
| libcurl | 37,836 | 70,413 | 272 | 17 | _ |
| libgmp | 61,442 | 82,379 | 223 | 20 | — |
| libgsl | $238,\!080$ | 378,025 | 729 | 81 | — |
| Total | 750,492 | 1,150,943 | 2,467 | 319 | 45.5 |

Table 4.2: Reengineering of 10 open-source programs.

C programmers can explicitly implement a similar mechanism that jumps across function boundaries with the library functions *setjmp* (save an arbitrary return point) and *longjmp* (jump back to it). C2Eif detects usages of these library functions and renders them using exceptions. The technical details of the translation can be found in Section 3.3.3. From the point of view of the reengineering, however, the translation expresses the complex semantics of *longjmp* naturally through the familiar exception handling mechanism.

6 usages of *longjmp* have been found in the programs of Table 4.2, which have been replaced with exceptions.

We did not make a more extensive usage of exceptions, for example for replacing return error codes. In many cases, it would have complicated the object-oriented design and slowed down the program, without significant benefits. A fine-grained analysis of the instances of defensive programming, with the goal of selecting viable candidates that can be usefully translated through exceptions, belongs to future work.

4.5 Correctness, Scalability, and Performance

In addition to the metrics of object-oriented design displayed in Table 4.1 and discussed in the previous sections, we evaluated the *behavior* of the reengineering produced by AutoOO on the 10 programs in Table 4.2; the same programs as already used for the evaluation of C2Eif (see Table 3.1). All the experiments ran on the same system.

The reengineering of each program proceeds as previously shown in Figure 4.1, with the end-to-end process (from C source to object-oriented Eiffel output) being push-button.

For each program used in our evaluation, Table 4.2 reports: the size of the source procedural program in C (after processing by CIL); the size of the reengineered object-oriented program in Eiffel output by AutoOO; the number of classes generated by the reengineering; the source-to-source time taken by the reengineering (including both C2Eif's translation and AutoOO's reengineering, but excluding compilation of Eiffel output to binary); the size of the binary after compiling the Eiffel output with EiffelStudio⁵.

Correctness In all cases, the output of AutoOO successfully compiles with EiffelStudio without need for any adjustment or modification. After compilation, we ran extensive trials on the compiled reengineered programs to verify that they behave as in their original C version. We performed some standard usage sessions with the interactive applications (xeyes, less, links, and vim) and verified that they behave as expected and they are usable interactively. We also performed systematic usability tests for the other applications (hello world, micro httpd, and wget) which can be used for batch processing; and ran standard regression testsuites on the libraries. All usability and regression tests execute and pass on both the C and the translated Eiffel versions of the programs, with the same logged output.

Scalability of the reengineering process is demonstrated by the moderate translation times (second to last column in Table 4.2) taken by AutoOO: overall, reengineering 750 KLOC of C code into 1.1 MLOC of Eiffel code took less than six minutes.

Performance We compared the performance of AutoOO's reengineered output against C2Eif's non-reengineered output for the non-interactive applications and libraries of Table 4.2. The performance is nearly identical in C2Eif and AutoOO for all programs but the libgsl testsuite, which even executed 1.33 times *faster* in the reengineered AutoOO version. This shows that the object-oriented reengineering produced by AutoOO improves the design without overhead with respect to a bare non-reengineered translation. The basic performance overhead of switching from C to Eiffel significantly varies with the program type but, even when it is pronounced, it does not preclude the usability of the translated application or library in standard conditions. These conclusions carry over to programs reengineered with AutoOO, and every optimization introduced in the basic translation provided by C2Eif will automatically result, at the end of the tool chain, in faster reengineered applications.

⁵In EiffelStudio, libraries cannot be compiled without a client.

4.6 Discussion: Created Object-Oriented Style

All object-oriented designs produced by AutoOO deploy a collection of classes partitioned into bundle and datatype classes, as we explained in Section 4.3. While this prevents a more varied gamut of designs from emerging as a result of the automatic reengineering, in our experience it does not seem to hamper the readability and usability of the reengineered programs, as we now briefly demonstrate with a real-world example. We attribute this largely to the fact that AutoOO produces *sound* reengineering in most cases, and programs with correct behavior in all cases. Therefore, the straightforward output design is understandable by programmers familiar with the application domain, who can naturally extend or modify it to introduce new functionality or a more refined design.

We have distributed to the Eiffel developers community a number of widely used C libraries translated with AutoOO. One of them is MongoDB, a document-oriented (non-relational) database.⁶ Consider a client application that uses MongoDB's API to open a connection with a database and retrieve and print all documents in a collection *tutorial.people*. Following the API tutorial, this could be written in C as shown in Figure 4.3 on the left. A client using the MongoDB library translated and reengineered by AutoOO would instead use the syntax shown in Figure 4.3 on the right.

On the one hand, the two programs in Figure 4.3 are structurally similar, which entails that users familiar with the C version of MongoDB will have no problem switching to its object-oriented counterpart, and would still be able to understand the C documentation in the new context. On the other hand, the program on the right nicely conforms to the object-oriented idiom: variable definitions are replaced by object creations (lines 6 and 11); and function calls become instance routine calls (lines 7, 12, 16, and 22). Routine names are even more succinct, because they lose the prefixes "mongo_" and "mongo_cursor_" unnecessary in the object-oriented version where the type of the target object conveys the same information more clearly.

The only departure from traditional object-oriented style is the call to the cursor destruction function on line 18, which remains a *static* routine call with identical signature. AutoOO did not turn it into an instance routine because its implementation can be called on *null* pointers, in which case it returns without any effect:

```
int mongo_cursor_destroy(mongo_cursor *cursor) {
    if(!cursor) return 0;
    /* ... */
}
```

⁶http://www.mongodb.org/display/DOCS/C+Language+Center

```
conn: MONGO
 1
2
                                                 status: INTEGER
3
                                                 cursor: MONGO CURSOR
 4
    // connect to database
                                                 -- connect to database
5
 6
    mongo conn[1];
                                                 create conn
 7
    int status = mongo \ connect(conn.
                                                 status := conn.connect (
                  "127.0.0.1", 27017);
                                                              "127.0.0.1", 27017)
8
9
10
    // iterate over database content
                                                 — iterate over database content
11
    mongo cursor cursor[1];
                                                 create cursor
    mongo_cursor_init(cursor, conn,
12
                                                 cursor.init (conn.address,
                  "{\bf \bar{t}utorial.people"});
13
                                                              "tutorial.people")
    while(mongo_cursor_next(cursor)
                                                 from until cursor.next \neq Mongo_ok
14
           = <u>MONGO</u> OK) {
15
                                                 loop
16
        bson print(\&cursor \rightarrow current);
                                                    cursor.current.print
17
    }
                                                 end
    mongo_cursor_destroy(
                                                 (create {MONGO_S}).mongo_cursor_destroy (
18
19
                 & cursor);
                                                              cursor.address)
20
21
    // disconnect from database
                                                 — disconnect from database
22
    mongo destroy(conn);
                                                 conn.destroy
```

Figure 4.3: A MongoDB client application written in C (left) and the same application written for the AutoOO translation of MongoDB (right).

As discussed in Section 4.3.2, AutoOO does not reengineer such functions because the target of an object-oriented call is not allowed to be **Void**. In such cases, users may still decide that it is safe to refactor by hand such examples; in any case, the AutoOO translation provides a proper reengineering of most of the library functionalities.

4.7 Limitations

By and large, the evaluation with the programs of Table 4.2 demonstrates that AutoOO is a scalable technique applicable to programs of considerable size and producing good-quality object-oriented designs automatically.

All the limitations of our reengineering technique follow the decision to be conservative, that is not to change the behavior in any case, to only extract design information already present in the C programs, and to only introduce refactorings with empirically demonstrated high success rates, in terms of accurately capturing design elements. For example, Section 4.3.2 discussed how a refactoring based on struct arguments passed by copy would lead to less than 50% of sound refactorings, while we normally aim at success rates over 90%.

| | source-target | tool support | completely automatic | full language | evaluated | class identification | instance routines | inheritance |
|-------------------|---------------|--------------|-------------------------|---------------|------------------|-------------------------|----------------------|-------------|
| Gall [14] | methodology | no | no | _ | yes | yes | ? | no |
| Jacobson [18] | methodology | no | no | _ | yes | yes | no | _ |
| Livadas [22] | C-C++ | yes | no | no | no | yes | yes | no |
| Kontogiannis [20] | C-C++ | yes | no | ? | $10 \mathrm{KL}$ | yes | ? | yes |
| Frakes [13] | C-C++ | yes | no | no | 2KL | yes | ? | no |
| Fanta [11] | C++-C++ | yes | no | no | 120 KL | yes | ? | no |
| Newcomb [35] | Cobol–OOSM | yes | yes | no | 168 KL | yes | ? | no |
| Mossienko [29] | Cobol–Java | yes | no | no | 25 KL | yes | no | no |
| Sneed [45] | Cobol–Java | yes | yes | no | 200 KL | yes | ? | no |
| Sneed [42] | PL/I–Java | yes | yes | no | $10 \mathrm{KL}$ | yes | ? | no |
| AutoOO | C–Eiffel | YES | yes | yes | 750KL | yes | yes | yes |

Table 4.3: Comparison of approaches to O-O reengineering.

While these requirements make it possible to have a robust and fully automatic technique, they may also be limiting in some specific cases where users are willing to push the reengineering, accepting the risk of having to revise the output of AutoOO before using it.

Formal correctness proofs. Another limitation of our work is the lack of formal correctness proofs of the basic C translation and of the reengineering steps. While the evaluation (discussed in Section 4.5) extensively tested the translated applications without finding any unexpected behavior—which gives us good confidence in the robustness of the results—this still falls short of a fully formal approach such as [9].

4.8 Related Work

Reengineering [3] is a common practice—and an expensive activity [44] in professional software development. Given the wide adoption of languages with object-oriented features, object-oriented reengineering is frequently necessary.

Section 2.3 presented a survey of the existing approaches in the field; Table 4.3 compares those approaches with AutoOO. A direct detailed comparison on specific object-oriented features is difficult to obtain as several of these works focus on some aspects of the reengineering but provide few concrete details about other aspects or about how the reengineering is performed on real code. Also, since AutoOO is currently the only publicly available tool (denoted by the small caps YES), we couldn't try the other approaches ourselves. This is the reason for the presence of "?" in the table, especially in the column "instance routines", corresponding to cases where we could not figure out the details of how routines are refactored. In light of the evidence collected (or lack thereof), it is fair to say that identifying instance routines automatically without expert judgement is an open challenge; and so are full source language support and complete automation. These features are a novel contribution of AutoOO.

4.9 Summary and Conclusions

In this chapter we presented a new, completely automatic approach to objectoriented reengineering of C programs. The supporting tool, AutoOO, scales to applications and libraries of significant size, and produces reengineered object-oriented programs that are directly compilable and usable with the same behavior as the source C programs. The reengineered object-oriented designs produced by AutoOO encapsulate attributes and routines operating on them with a high degree of soundness—thus lowering coupling and increasing cohesion—and make judicious usage of inheritance, contracts, and exceptions to improve the quality of the object-oriented design.

Software reengineering techniques come in many flavours and serve a variety of purposes, such as improving design, maintainability, or performance. All those techniques – and in particular fully automatic ones – involve a trade-off between the extent of the reengineering and the correctness of the resulting code. We took a conservative approach, requiring that the reengineered code be functionally equivalent to the original, which makes our technique applicable to realistic software of significant size, at the cost of limiting the extent of possible code improvements.

CHAPTER 5

JAVA TO EIFFEL TRANSLATION

In addition to the translation of procedural C source code into object-oriented Eiffel source code, we have also investigated the related problem of automatically translating source code between different modern object-oriented environments, in particular from Java to Eiffel. The results of this effort are presented in this chapter.

5.1 Introduction

Reusability is an important software engineering concept actively advocated for the last forty years. While reusability has been addressed for systems implemented using the same programming language, it does not usually handle interoperability with different programming languages. This chapter presents a solution for the reuse of Java code within Eiffel programs based on a sourceto-source translation from Java to Eiffel.

The translation is implemented in the freely available tool J2Eif [17]; it provides Eiffel replacements for the components of the Java runtime environment, including Java Native Interface services and reflection mechanisms. Since Eiffel compiles to native code, a valuable by-product of J2Eif is the possibility of compiling Java applications to native code.

While Eiffel and Java are both object-oriented languages, the translation of one into the other is tricky because superficially similar constructs, such as those for exception handling, often have very different semantics. In fact, correctness is arguably the main challenge of source-to-source translation: Section 5.3 formalizes the most delicate aspects of the translation to describe how they have been tackled and to give confidence in the correctness of the translation. Our experiments demonstrate the practical usability of the translation scheme and its implementation, and record the performance slow-down compared to custom-made Eiffel applications: automatic translations of *java.util* data structures, *java.io* services, and SWT applications can be re-used as Eiffel programs, with the same functionalities as their original Java implementations.

Section 5.2 gives an overview of the architecture of J2Eif; Section 5.3 describes the translation in detail; Section 5.4 evaluates the implementation with four experiments and points out its major limitations; Section 5.5 discusses related work.

5.2 Design Principles

J2Eif [17] is a stand-alone compiler with graphical user interface that translates Java programs to Eiffel programs. The translation is a complete Eiffel program which replicates the functionalities of the Java source program by including replacements of the Java runtime environment (most notably, the Java Native Interface and reflection mechanisms). J2Eif is implemented in Java.

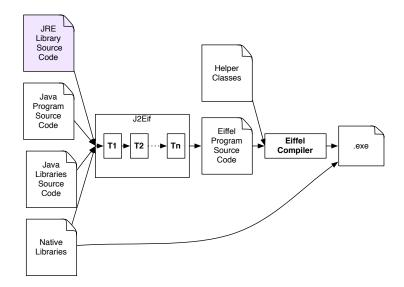


Figure 5.1: High-level view of J2Eif.

High-level view.

Figure 5.1 shows the high-level usage of J2Eif. To translate a Java program, the user provides the source code of the program, its Java dependencies, as well as any external native libraries referenced by the program. J2Eif produces Eiffel source code that can be compiled by an Eiffel compiler such as EiffelStudio. Native libraries called by native methods in Java are then directly called from Eiffel. While J2Eif can compile the complete code of the Java Runtime Environment (JRE) library source, it comes with a precompiled version which drastically reduces the overall compilation time.

Translation.

J2Eif implements a mapping \mathcal{T} : Java \rightarrow Eiffel of Java code into Eiffel code. Both languages follow the object-oriented paradigm and hence share several notions such as objects, classes, methods, and exceptions. Nonetheless, the precise semantics of each notion often differs between the two languages. Section 5.3 describes all the aspects taken into account by the translation and focuses on its particularly delicate features by formalizing them.

J2Eif implements the translation \mathcal{T} as a series T_1, \ldots, T_n of successive incremental transformations on the Abstract Syntax Tree. Every transformation T_i takes care of exactly one language construct that needs adaptation and produces a program in an intermediate language L_i which is a mixture of Java and Eiffel constructs: the code progressively *morphs* from Java to Eiffel code.

$$\mathcal{T} \equiv T_n \circ \cdots \circ T_1, \text{ where } \begin{cases} T_1 : & \text{Java } \to & L_1 \\ T_2 : & L_1 \to & L_2 \\ & \ddots & \\ T_n : & L_{n-1} \to & \text{Eiffel} \end{cases}$$

The current implementation uses 35 such transformations (i.e., n = 35). Combining small transformations has some advantages: several of the individual transformations are straightforward to implement and all are simple to maintain; it facilitates reuse when building other translations (for example into a language other than Eiffel); the intermediate programs generated are readable and easily reviewable by programmers familiar with Java and Eiffel.

5.3 Translating Java to Eiffel

This section describes the salient features of the translation \mathcal{T} from Java to Eiffel, grouped by topic. Eiffel and Java often use different names for

| Java | Eiffel | Java | Eiffel |
|--------------------|-----------|------------------------------|--------------------|
| class | class | member | feature |
| abstract/interface | deferred | field | attribute |
| concrete | effective | method | routine |
| exception | exception | $\operatorname{constructor}$ | creation procedure |

Table 5.1: Object-oriented terminology in Java and Eiffel.

comparable object-oriented concepts; to avoid ambiguities, the present chapter mentions both terms, whenever possible without affecting readability, and uses only the appropriate one when discussing language-specific aspects. Table 5.1 lists the Java and Eiffel names of fundamental object-oriented concepts.

5.3.1 Language Features

We formalize some components of \mathcal{T} by breaking it down into simpler functions denoted by ∇ ; these functions are a convenient way to formalize \mathcal{T} and, in general, different than the transformations T_i discussed in Section 5.2; the end of the present section sketches an example of differences between ∇ 's and T_i 's. The following presentation ignores the renaming scheme, discussed separately (Section 5.3.4), and occasionally overlooks inessential syntactic details. The syntax of Eiffel's exception handling adheres to the working draft 20.1 of the ECMA Standard 367; adapting it to work with the syntax currently supported is trivial.

Classes and interfaces.

A Java program is defined by a collection of classes and interfaces; the function ∇_C maps a single Java class or interface into an Eiffel class or deferred (abstract) class.

| $\mathcal{T}(C_1,, C_n)$ | $= abla_C(C_1),\ldots, abla_C(C_n)$ |
|---|--|
| $\nabla_C($ class <i>name</i> extend {body}) | $=$ class name ∇_I (extend) ∇_B (body) end |
| $\nabla_D($ interface <i>name</i> extend {body}) | = deferred class name ∇_I (extend) ∇_{iB} (body) end |
| where <i>name</i> is a class name; <i>extend</i> is a | Java inheritance clause; and $body$ a Java class body. |

 ∇_I translates Java inheritance clauses (extends and implements) into Eiffel inherit clauses. The translation relies on two helper classes:

• JAVA_PARENT is ancestor to every translated class, to which it provides helper routines for various services such as access to the native interface, exceptions, integer arithmetic (integer division, modulo, and shifting

have different semantics in Java and Eiffel), strings. The rest of this section describes some of these services in more detail.

• JAVA_INTERFACE_PARENT is ancestor to every translated interface.

Java generic classes and interfaces may have complex constraints which cannot be translated directly into Eiffel constraints on generics. \mathcal{T} handles usages of genericity with the same approach used by the Java compiler: it erases the generic constraints in the translation but enforces the intended semantics with explicit type casts added where needed.

Members (features).

 ∇_B and ∇_{iB} respectively translate Java class and interface bodies into Eiffel code. The basic idea is to translate Java fields and (abstract) methods respectively into Eiffel attributes and (deferred) routines. A few features of Java, however, have no clear Eiffel counterpart and require a more sophisticated approach:

- Anonymous classes are given an automatically generated name.
- Arguments and attributes in Java by default can be assigned to, unlike in Eiffel where arguments are read-only and modifying attributes requires setter methods. To handle these differences, the translation \mathcal{T} introduces a helper generic class *JAVA_VARIABLE* [G]. Instances of this class replace Java variables; assignments to arguments and attributes in Java are translated to suitable calls to the routines in the helper class.
- Constructor chaining is made explicit with calls to super.
- Field hiding is rendered by the naming scheme introduced by \mathcal{T} (Section 5.3.4).
- *Field initializations* and initializers are added explicitly to every constructor.
- *Inner classes* are extracted into stand-alone classes, which can access the same outer members (features) as the original inner classes.
- JavaDoc comments are ignored.
- *Static members.* Eiffel's *once* routines can be invoked only if they belong to effective (not deferred) classes; this falls short of Java's semantics

for static members of abstract classes. For each Java class C, the translation \mathcal{T} introduces a class C_STATIC which contains all of C's static members and is inherited by the translation of C; multiple inheritance accommodates such helper classes. C_STATIC is always declared as effective (not deferred), so that static members are always accessible in the translation as *once* routines.

- *Vararg arguments* are replaced by arguments of type array.
- Visibility. Eiffel's visibility model is different from Java's, as it requires, in particular, to list all names of classes that can access a non-public member. \mathcal{T} avoids this issue by translating every member into a *public* Eiffel feature.

Instructions.

 ∇_M maps Java method bodies to Eiffel routine bodies. As expected, ∇_M is compositional: $\nabla_M(\text{inst}_1 ; \text{inst}_2) = \nabla_M(\text{inst}_1) ; \nabla_M(\text{inst}_2)$, hence it is sufficient to describe how ∇_M translates Java instructions into Eiffel. The translation of many standard instructions is straightforward; for example, the Java conditional if $(cond)\{do Then\}$ else $\{do Else\}$ becomes the Eiffel conditional if $\nabla_E(cond)$ then $\nabla_M(do Then)$ else $\nabla_M(do Else)$ end, where ∇_E maps Java expressions to equivalent Eiffel expressions. The following presents the translation of the constructs which differ the most in the two languages.

Loops. Loops are not straightforward to translate because Eiffel does not provide control-flow breaking instructions (such as **break**), present in Java. Correspondingly, the translation of **while** loops relies on an auxiliary function ∇_W : JavaInstruction $\times \{\top, \bot\} \rightarrow$ EiffelInstruction which replicates the semantics in presence of **break** (with $t \in \{\top, \bot\}$):

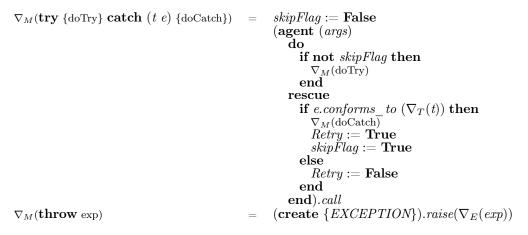
| $\nabla_M(\mathbf{while} (\mathrm{stayIn}) \{\mathrm{body}\})$ | $= \mathbf{from} \ breakFlag := \mathbf{False}$ |
|--|--|
| | until not $\nabla_E(\text{stayIn})$ or $breakFlag$ |
| | $\mathbf{loop} \ \nabla_W(\mathrm{body}, \bot) \ \mathbf{end}$ |
| $\nabla_W(\mathbf{break}, t)$ | $= breakFlag := \mathbf{True}$ |
| $\nabla_W(\text{inst}_1 ; \text{inst}_2, t)$ | $=\begin{cases} \nabla_W(\text{inst}_1, \text{t}) ; \nabla_W(\text{inst}_2, \top) & \text{if inst}_1 \text{ contains } \mathbf{break} \\ \nabla_W(\text{inst}_1, \text{t}) ; \nabla_W(\text{inst}_2, \text{t}) & \text{if inst}_1 \text{ doesn't contain } \mathbf{break} \\ = \mathbf{if not} \ breakFlag \ \mathbf{then} \ \nabla_M(\text{atomicInst}) \ \mathbf{end} \end{cases}$ |
| $\nabla_W(\text{atomicInst}, \top)$ | $= \mathbf{i} \mathbf{f} \mathbf{not} \ breakFlag \mathbf{then} \ abla_M(ext{atomicInst}) \mathbf{end}$ |
| $\nabla_W(\text{atomicInst}, \perp)$ | $= abla_M(ext{atomicInst})$ |

The **break** instruction becomes, in Eiffel, an assignment of *True* to a fresh boolean flag *breakFlag*, specific to each loop. Every instruction within the loop body which follows a **break** is then guarded by the condition *not breakFlag* and the loop is exited when the flag is set to *True*. Other types of loops (for, do..while, *foreach*) and control-flow breaking instructions (continue, return) are translated similarly.

Exceptions. Both Java and Eiffel offer exceptions, but with very different semantics and usage. The major differences are:

- Exception handlers are associated with routines in Eiffel (rescue block) and with arbitrary, possibly nested, blocks in Java (try..catch blocks).
- The usage of control-flow breaking instructions (e.g., **break**) in Java's **try..finally** blocks complicates the propagation mechanism of exceptions [30].

The function ∇_M translates Java's **try**..**catch** blocks into Eiffel's agents (similar to closures, function objects, or delegates) with **rescue** blocks, so that exception handling is block-specific and can be nested in Eiffel as it is in Java:



The agent's body contains the translation of Java's try block. If executing it raises an exception, the invocation of *raise* on a fresh exception object transfers control to the **rescue** block. The **rescue**'s body executes the translation of the **catch** block only if the type of the exception raised matches that declared in the **catch** (∇_T translates Java types to appropriate Eiffel types, see Section 5.3.2). Executing the catch block may raise another exception; then, another invocation of *raise* would transfer control to the appropriate outer **rescue** block: the propagation of exceptions works similarly in Eiffel and Java. On the contrary, the semantics of Eiffel and Java diverge when the rescue/catch block terminates without exceptions. Java's semantics prescribes that the computation continues normally, while, in Eiffel, the computation propagates the exception (if *Retry* is False) or transfers control back to the beginning of the agent's body (if *Retry* is **True**). The translation ∇_M sets *Retry* to False if catch's exception type is incompatible with the exception raised, thus propagating the exception. Otherwise, the **rescue** block sets *Retry* and the fresh boolean flag *skipFlag* to **True**: control is transferred back to the

agent's body, which is however just skipped because skipFlag =**True**, so that the computation continues normally after the **agent** without propagating any exception.

An exception raised in a **try**..**finally** block is normally propagated after executing the **finally**; the presence of control-flow breaking instructions in the **finally** block, however, cancels the propagation. For example, the code block:

```
b=2;
while(true) {
    try {
        throw new Exception();
    } finally {
        b++;
        break;
    }
}
b++;
```

terminates normally (without exception) with a value of 4 for the variable b.

The translation ∇_M renders such behaviors with a technique similar to the Java compiler: it duplicates the instructions in the **finally** block, once for normal termination and once for exceptional termination:

```
\nabla_M(\mathbf{try} \{ \mathrm{doTry} \} \mathbf{finally} \{ \mathrm{doFinally} \})
                                                           skipFlag := False
                                                     =
                                                           (agent (args)
                                                               do
                                                                  if not skipFlag then
                                                                     \nabla_M(\text{doTry})
                                                                     \nabla_M(doFinally)
                                                                  \mathbf{end}
                                                               rescue
                                                                  \nabla_M(doFinally)
                                                                  if breakFlag then
                                                                     Retry := \mathbf{True}
                                                                     skipFlag := True
                                                                  end
                                                               end).call
```

A break sets *breakFlag* and, at the end of the rescue block, *Retry* and *skipFlag*; as a result, the computation continues without exception propagation. Other control-flow breaking instructions are translated similarly.

Other instructions. The translation of a few other constructs is worth discussing.

• Assertions. Java's assert exp raises an exception if exp evaluates to false, whereas a failed **check** exp **end** in Eiffel sends a signal to the runtime which terminates execution or invokes the debugger. Java's assertions

are therefore translated to: if not exp then ∇_M (throw (new AssertionError ())) end

- *Block locals* are moved to the beginning of the current method; the naming scheme (Section 5.3.4) prevents name clashes.
- Calls to parent's methods. Eiffel's **Precursor** can only invoke the parent's version of the overridden routine currently executed, not any feature of the parent. The translation \mathcal{T} augments every method with an extra boolean argument *predecessor* and calls **Precursor** when invoked with *predecessor* set to **True**; this accommodates any usage of **super**:

- Casting and type conversions are adapted to Eiffel with the services provided by the helper class JAVA_TYPE_HELPER.
- Expressions used as instructions are wrapped into the helper routine dev_null (a: ANY): $\nabla_M(\exp) = dev_null$ ($\nabla_E(\exp)$).
- *Switch statements* become **if**..**else** blocks in Eiffel, nested within a loop to support fall-through.

How J2Eif implements \mathcal{T} .

As a single example of how the implementation of \mathcal{T} deviates from the formal presentation, consider J2Eif's translation of exception-handling blocks try{doTry} catch(t e){doCatch} finally{doFinally}:

```
skipFlag := False

rethrowFlag := False

(agent (args)

do

if not skipFlag then

\nabla_M(doTry)

else

if e.conforms_to (\nabla_T(t)) then

\nabla_M(doCatch)

else

rethrowFlag := True

end

end
```

```
skipFlag := True

\nabla_M(doFinally)

if rethrowFlag and not breakFlag then

(create {EXCEPTION}).raise

end

rescue

if not skipFlag then

skipFlag := True

Retry := True

end

end

end
```

This translation applies uniformly to all exception-handling code and avoids duplication of the **finally** block, hence the *agent*'s body structure is more similar to the Java source. The formalization ∇_M above, however, allows for a more focused presentation and lends itself to easier formal reasoning (see Section 5.4.1). A correctness proof of the implementation could then establish that ∇_M and the implementation J2Eif describe translations with the same semantics.

5.3.2 Built-in Types

The naming scheme (Section 5.3.4) handles references to classes and interfaces as types; primitive types and some other type constructors are discussed here.

- Primitive types with the same machine size are available in both Java and Eiffel: Java's boolean, char, byte, short, int, long, float, and double exactly correspond to Eiffel's BOOLEAN, CHARACTER_32, INTEGER_8, INTEGER_16, INTEGER_32, INTEGER_64, REAL_32, and REAL_64.
- Arrays in Java become instances of Eiffel's helper class JAVA_ARRAY, which inherits from the standard EiffelBase ARRAY class and completes it with all missing Java operations.
- Annotations and enumerations are syntactic sugar for interfaces and classes respectively extending *java.lang.annotation.Annotation* and *java.lang.* Enum.

5.3.3 Runtime and Native Interface

This section describes how J2Eif replicates, in Eiffel, JRE's functionalities.

Reflection.

Compared to Java, Eiffel has only limited support for reflection and dynamic loading. The translation \mathcal{T} ignores dynamic loading and includes all classes

required by the system for compilation. The translation itself also generates reflection data about every class translated and adds it to the produced Eiffel classes; the data includes information about the parent class, fields, and methods, and is stored as objects of the helper class $JAVA_CLASS$. For example, \mathcal{T} generates the routine get_class for $JAVA_LANG_STRING_STATIC$, the Eiffel counterpart to the static component of java.lang.String, as follows:

```
get_class: JAVA_CLASS

once ("PROCESS")

create Result.make ("java.lang.String")

Result.set_superclass (create {JAVA_LANG_OBJECT_STATIC})

Result.fields.extend (["count" field data])

Result.fields.extend (["value" field data])

...

Result.methods.extend (["equals" method data]))

...

end
```

Concurrency.

J2Eif includes a modified translation of *java.lang.Thread* which inherits from the Eiffel *THREAD* class and maps Java threads' functionalities to Eiffel threads; for example, the method *start()* becomes a call to the routine *launch* of class *THREAD. java.lang.Thread* is the only JRE library class which required a slightly *ad hoc* translation; all other classes follow the general scheme presented in the present chapter.

Java's synchronized methods work on the implicit *monitor* associated with the current object. The translation to Eiffel adds a *mutex* attribute to every class which requires synchronization, and explicit locks and unlocks at the entrance and exit of every translated synchronized method:

 $abla_B(ext{synchronized type } method(ext{args})\{ ext{body}\}) = method(ext{args}):
abla_T(ext{type}) \\ ext{do} \\ ext{mutex.lock} \\ ext{args}_M(ext{body}) \\ ext{mutex.unlock} \\ ext{end}$

Native interface.

Java Native Interface (JNI) supports calls between pre-compiled libraries and Java applications. JNI is completely independent of the rest of the Java runtime: a C struct includes, as function pointers, all references to native methods available through the JNI. Since Eiffel includes an extensive support to call external C code through the CECIL library, replicating JNI's functionalities in J2Eif is straightforward. The helper class *JAVA_PARENT*—accessible in every translated class—offers access to a **struct** *JNIEnv*, which contains function pointers to suitable functions wrapping the native code with CECIL constructs. This way, the Eiffel compiler is able to link the native implementations to the rest of the generated binary.

This mechanism works for all native JRE libraries except for the Java Virtual Machine (*jvm.dll* or *jvm.so*), which is specific to the implementation (OpenJDK in our case) and had to be partially re-implemented for usage within J2Eif. The current version includes new implementations of most JVM-specific services, such as *JVM_FindPrimitiveClass* to support reflection or *JVM_ArrayCopy* to duplicate array data structures, and verbatim replicates the original implementation of all native methods which are not JVM-specific (such as *JVM_CurrentTimeMillis* which reads the system clock). The experiments in Section 5.4 demonstrate that the current JVM support in J2Eif is extensive and sufficient to translate correctly many Java applications.

Garbage collector.

The Eiffel garbage collector is used without modifications; the marshalling mechanism can also collect JNI-maintained instances.

5.3.4 Naming

The goal of the renaming scheme introduced in the translation \mathcal{T} is threefold: to conform to Eiffel's naming rules, to make the translation as readable as possible (i.e., to avoid cumbersome names), and to ensure that there are no name clashes due to different conventions in the two languages (for example, Eiffel is completely case-insensitive and does not allow in-class method overload).

To formalize the naming scheme, consider the functions η , ϕ , and λ :

- η normalizes a name by successively (1) replacing all "_" with "_1",
 (2) replacing all "." with "_", and (3) changing all characters to uppercase—for example, η(java.lang.String) is JAVA_LANG_STRING;
- $\phi(n)$ denotes the fully-qualified name of the item *n*—for example, $\phi(String)$ is, in most contexts, *java.lang.String*;
- $\lambda(v)$ is an integer denoting the nesting depth of the block where v is declared—in the method void *foo*(int a){int b; for(int c=0;...)...} for example, it is $\lambda(a) = 0$, $\lambda(b) = 1$, $\lambda(c) = 2$.

Then, the functions Δ_C , Δ_F , Δ_M , Δ_L respectively define the renaming scheme for class/interface, field, method, and local name; they are defined as follows, where \oplus denotes string concatenation, "className" refers to the name of the class of the current entity, and ϵ is the empty string.

| Δ_C (className) | $=\eta(\phi(ext{className}))$ |
|--|---|
| Δ_F (fieldName) | $= "field" \oplus \lambda (fieldName) \oplus "_" \oplus fieldName \oplus "_" \oplus \Delta_C (className)$ |
| Δ_L (localName) | $= ``local'` \oplus \lambda (ext{localName}) \oplus ``_`` \oplus 	ext{localName}$ |
| $\Delta_M(\text{className}(\text{args}))$ | $=$ " $make_$ " \oplus $\Delta_A(\mathrm{args})$ \oplus $\Delta_C(\mathrm{className})$ |
| Δ_M (methodName(args)) | $= ``method_" \oplus \mathrm{methodName} \oplus \Delta_A(\mathrm{args})$ |
| $\Lambda_{1}(t, n, t, n)$ | $\int \epsilon$ if $m = 0$ |
| $\Delta_A(\mathfrak{t}_1 \ \mathfrak{n}_1, \ldots, \mathfrak{t}_m \ \mathfrak{n}_m)$ | $= \begin{cases} "from" \oplus \delta(t_1) \oplus \ldots \oplus \delta(t_m) & \text{if } m > 0 \end{cases}$ |
| Σ(+) | $=\begin{cases} \epsilon & \text{if } m = 0\\ "from_" \oplus \delta(t_1) \oplus \ldots \oplus \delta(t_m) & \text{if } m > 0 \end{cases}$ $=\begin{cases} "p" \oplus t & \text{if } t \text{ is a primitive type} \\ t & \text{otherwise} \end{cases}$ |
| 0(t) | $= \begin{cases} t & otherwise \end{cases}$ |

The naming scheme renames classes to include their fully qualified name. It labels fields and appends to their name their nesting depth (higher than one for nested classes) and the class they belong to; similarly, it labels locals and includes their nesting depth in the name. It pre-pends "make" to constructors—whose name in Java coincides with the class name—and "method" to other methods. To translate overloaded methods, it includes a textual description of the method's argument types to the renamed name, according to function Δ_A ; an extra p distinguishes primitive types from their boxed counterparts (e.g., int and java.lang.Integer). Such naming scheme for methods does not use the fully qualified name of argument types. This favors the readability of the names translated over certainty of avoiding name clashes: a class may still overload a method with arguments of different type but sharing the same unqualified name (e.g., java.util.List and org.eclipse.Swt.Widgets.List). This, however, is extremely unlikely to occur in practice, hence the chosen trade-off is reasonable.

5.4 Evaluation

This section briefly discusses the correctness of the translation \mathcal{T} (Section 5.4.1); evaluates the usability of its implementation J2Eif with four case studies (Section 5.4.2); and concludes with a discussion of open issues (Section 5.4.3).

5.4.1 Correctness of the Translation

While the formalization of \mathcal{T} in the previous sections is not complete and overlooks some details, it is useful to present the translation clearly, and it even helped the authors find a few errors in the implementation when its results did not match the formal model. Assuming an operational semantics

for Java and Eiffel (see [36]), one can also reason about the components of \mathcal{T} formalized in Section 5.3 and increase the confidence in the correctness of the translation. This section gives an idea of how to do it; a more accurate analysis would leverage a proof assistant to ensure that all details are taken care of appropriately.

The operational semantics defines the effect of every instruction I on the program state: $\sigma \xrightarrow{I} \sigma'$ denotes that executing I on a state σ transforms the state to σ' . The states σ, σ' may also include information about exceptions and non-terminating computations. While a Java and an Eiffel state are in general different, because they refer to distinct execution models, it is possible to define an equivalence relation \simeq that holds for states sharing the same "abstract" values [36], which can be directly compared. With these conventions, it is possible to prove correctness of the formalized translation: the effect of executing a translated Eiffel instruction on the Eiffel state replicates the effect of executing the original Java instruction on the corresponding Java state. Formally, the correctness of the translation of a Java instruction I is stated as: "For every Java state σ_J and Eiffel state σ_E such that $\sigma_J \simeq \sigma_E$, if $\sigma_J \xrightarrow{I} \sigma'_J$ and $\sigma_E \xrightarrow{\nabla_M(I)} \sigma'_E$ then $\sigma'_J \simeq \sigma'_E$."

The proof for the the Java block B: try {doTry} catch (t e) {doCatch}, translated to $\nabla_M(B)$ as shown on page 75, is now sketched. A state σ is split into two components $\sigma = \langle v, e \rangle$, where e is ! when an exception is pending and \star otherwise. The proof works by structural induction on B; all numeric references are to Nordio's operational semantics [36, Chap. 3]; for brevity, consider only one inductive case.

• do Try raises an exception handled by do Catch: $\langle v_J, \star \rangle \xrightarrow{\text{do Try}} \langle v'_J, ! \rangle$, the type τ of the exception raised conforms to t, and $\langle v'_J, ! \rangle \xrightarrow{\text{doCatch}} \langle v''_J, e \rangle$, hence $\langle v_J, \star \rangle \xrightarrow{B} \langle v''_J, e \rangle$ by (3.12.4). Then, both $\langle v_E, \star \rangle \xrightarrow{\nabla_M(\text{doTry})} \langle v'_E, ! \rangle$ and $\langle v'_E, ! \rangle \xrightarrow{\nabla_M(\text{doCatch})} \langle v''_E, e' \rangle$ hold by induction hypothesis, for some $v'_E \simeq v'_J, v''_E \simeq v''_J$, and $e' \simeq e$. Also, e.conforms_to ($\nabla_T(t)$) evaluates to false on the state v'_E . In all, $\langle v_E, \star \rangle \xrightarrow{\nabla_M(B)} \langle v''_E, e' \rangle$ by (3.10) and the rule for if..then.

5.4.2 Experiments

Table 5.2 shows the results of four experiments run with J2Eif on a Windows Vista machine with a 2.66 GHz Intel dual-core CPU and 4 GB of memory. Each experiment consists in the translation of a program (stand-alone application or library). Table 5.2 reports: (1) the size in lines of code of the source (J for Java) and transformed program (E for Eiffel); (2) the size

| | Size | (locs) | #Cl | asses | Time | Binary Size | #Required |
|---------------|--------|--------|-----|--------------|--------|-------------|------------|
| | J | Ē | J | \mathbf{E} | (sec.) | (MB) | Classes |
| HelloWorld | 5 | 92 | 1 | 2 | 1 | 65 | 1,208 |
| SWT snippet | 34 | 313 | 1 | 6 | 47 | 88 | 1,208(317) |
| java.util.* | 51,745 | 91,162 | 49 | 426 | 7 | 65 | 1,175 |
| java.io tests | 11,509 | 28,052 | 123 | 302 | 6 | 65 | 1,225 |

Table 5.2: Experimental results.

in number of classes; (3) the source-to-source translation time (in seconds), which does not include the compilation from Eiffel source to binary; (4) the size (in MBytes) of the binaries generated by EiffelStudio; (5) the number of dependent classes needed for the compilation (the SWT snippet entry also reports the number of SWT classes in parentheses). The rest of the section discusses the experiments in more detail.

HelloWorld. The *HelloWorld* example is useful to estimate the minimal number of dependencies included in a stand-alone application in order to emulate the Java runtime. The size of 65 MB is the smallest footprint of any application generated with J2Eif.

SWT snippet. The SWT snippet generates a window with a browsable calendar and a clock. While simple, the example demonstrates that J2Eif correctly translates GUI applications and replicates their behavior: this enables Eiffel programmers to include in their programs services from libraries such as SWT.

*java.util.** classes. Table 5.3 reports the results of performance experiments on some of the translated versions of the 49 data structure classes in *java.util*. For each Java class with an equivalent data structure in EiffelBase, we performed tests which add 100 elements to the data structure and then perform 10000 removals of an element which is immediately re-inserted. Table 5.3 compares the time (in ms) to run the test using the translated Java classes (column 2) to the performance with the native EiffelBase classes (column 4).

The overhead introduced by some features of the translation adds up in the tests and generates the significant overall slow-down shown in Table 5.3. The features that most slowed down the translated code are: (1) the indirect access to fields via the *JAVA_VARIABLE* class; (2) the more structured (and slower) translation of control-flow breaking instructions; (3) the handling of exceptions with agents (whose usage is as expensive as a method

| Java class | Translated Java time | Eiffel class | Eiffel time | Slowdown |
|------------|----------------------|----------------------------|-------------|----------|
| ArrayList | 582 | ARRAYED LIST | 139 | 4.2 |
| Vector | 620 | $ARRAYED^{-}LIST$ | 139 | 4.5 |
| HashMap | 1,740 | $HASH T\overline{A}BLE$ | 58 | 30 |
| Hashtable | 1,402 | HASH [–] TABLE | 58 | 24.2 |
| LinkedList | 560 | $LINK\overline{E}D$ $LIST$ | 94 | 6 |
| Stack | 543 | $ARRAYED^{-}STACK$ | 26 | 20.9 |

CHAPTER 5. JAVA TO EIFFEL TRANSLATION

Table 5.3: Performance of translated *java.util* classes.

| | Overall time (s) | Average time per test (ms) | Slowdown |
|--------|---------------------|-------------------------------|----------|
| Java | 4 9 | 5 | 1 |
| Eiffel | | 11 | 2.2 |

Table 5.4: Performance in the *java.io* test suite.

call). Applications that do not heavily exercise data structures (such as GUI applications) are not significantly affected and do not incur a nearly as high overhead.

java.io test suite. The part of the Mauve test suite [27] focusing on testing input/output services consists of 102 classes defining 812 tests. The tests with J2Eif excluded 10 of these classes (and the corresponding 33 tests) because they relied on unsupported features (see Section 5.4.3). The functional behavior of the tests is identical in Java and in the Eiffel translation: both runs fail 25 tests and pass 754. Table 5.4 compares the performance of the test suite with Java against its Eiffel translation; we consider the two-fold slowdown usable and reasonable—at least in a first implementation of J2Eif.

5.4.3 Limitations

There is a limited number of features which J2Eif does not handle adequately; ameliorating them belongs to future work.

- Unicode strings. J2Eif only supports the ASCII character set; Unicode support in Eiffel is quite recent.
- Serialization mechanisms are not mapped adequately to Eiffel's.
- *Dynamic loading* mechanisms are not rendered in Eiffel; this restricts the applicability of J2Eif for applications heavily depending on this mechanism, such as J2Eif itself which builds on the Eclipse framework.

- Soft, weak, and phantom references are not supported, because similar notions are currently not available in the Eiffel language.
- *Readability*. While the naming scheme tries to strike a good balance between readability and correctness, the generated code may still be less pleasant to read than in a standard Eiffel implementation.
- *Size of compiled code.* The generated binaries are generally large. A finer-grained analysis of the dependencies may reduce the JRE components that need to be included in the compilation.

5.5 Related Work

As far as fully automatic translations are concerned, compilation from a highlevel language to a low-level language (such as assembly or byte-code) is of course a widespread technology. The translation of a high-level language into another high-level language with different features—such as the one performed by J2Eif—is much less common; the closest results have been in the rewriting of domain-specific languages, such as TXL [4], into generalpurpose languages.

Google web toolkit [15] (GWT) includes a project involving translation of Java into JavaScript code. The translation supports running Java on top of JavaScript, but its primary aims do not include readability and modifiability of the code generated, unlike the present chapter's translation. Another relevant difference is that GWT's translation lacks any formalization and even the informal documentation does not detail which features are not perfectly replicated by the translation. The documentation warns the users that "subtle differences" may exist,¹ but only recommends testing as a way to discover them.

5.6 Summary

This chapter presented a translation of Java programs into Eiffel, and its implementation in the freely available tool J2Eif [17]. The translation has been formalized in order to increase confidence in its correctness, and the usability of J2Eif has been evaluated on a set of four programs of varying complexity.

¹http://code.google.com/webtoolkit/doc/latest/tutorial/JUnit.html

CHAPTER 6

CONCLUSIONS

This dissertation includes multiple contributions to the state of the art in programming language translation and object-oriented reengineering. We have developed a technique for automatic migration of program source code from C, a legacy programming language, into Eiffel, a modern object-oriented environment. The technique has been implemented in a freely available tool C2Eif.

We have also proposed an approach to object-oriented reengineering of C programs, which we implemented as a C2Eif extension, called AutoOO. We confirmed the soundness and practicality of both techniques with an extensive evaluation on a number of real-world applications and libraries, including the editor vim and the math library libgs1. Our translation produces object-oriented code with high level of encapsulation and introduces inheritance, contracts, and exceptions where appropriate.

Lastly, we have investigated the feasibility of translating code between modern object-oriented environments and developed J2Eif: a fully automatic translator from Java into Eiffel.

There are two major differences between the present work and existing approaches to code migration and object-oriented reengineering. First, our translation process is *completely automatic*: it produces ready-to-compile, functionally equivalent target code, without any human intervention. Second, our tools and techniques support the *full source language*: they do not shy away from the trickier aspects of the translation and reengineering – be it pointer arithmetic, calls to external libraries or creation of instance routines – which makes them applicable to real-world code.

6.1 Future Work

The main focus of the dissertation has been to investigate to what extent a fully automatic translation can be achieved. While we paid considerable attention to generating readable and understandable code, we believe there is still potential for improvement in this area.

Our technique for object-oriented reengineering might be overly conservative in some cases. We do not perform a refactoring unless it is guaranteed to preserve the program behavior and is expected, with high confidence, to be sound. Future work should investigate the cases where this approach is too restrictive and extend the reengineering to code elements (such as bundle classes) that are currently kept unmodified.

BIBLIOGRAPHY

- B. L. Achee and Doris L Carver. Creating object-oriented designs from legacy FORTRAN code. Journal of Systems and Software, 39(2):179– 194, 1997.
- [2] V.H. Allan and X. Chen. Convert2java: semi-automatic conversion of c to java. *Future Generation Computer Systems*, 18(2):201–211, 2001. Java in HPC.
- [3] Elliot J. Chikofsky and James H. Cross II. Reverse engineering and design recovery: A taxonomy. *IEEE Software*, 7(1):13–17, 1990.
- [4] James R. Cordy. Source transformation, analysis and generation in TXL. In *Proceedings of the 2006 ACM SIGPLAN symposium on Partial evaluation and semantics-based program manipulation*, pages 1–11, 2006.
- [5] Crispin Cowan. FormatGuard: Automatic protection from printf format string vulnerabilities. In Proceedings of the 10th USENIX Security Symposium, 2001.
- [6] CWE-134. Uncontrolled format string. http://cwe.mitre.org/data/ definitions/134.html.
- [7] Andrea de Lucia, Giuseppe A. Di Lucca, Anna Rita Fasolino, Patrizia Guerra, and Silvia Petruzzelli. Migrating legacy systems towards objectoriented platforms. pages 122–129, Los Alamitos, CA, USA, 1997. IEEE Computer Society.
- [8] W. C. Dietrich, Jr., L. R. Nackman, and F. Gracer. Saving legacy with objects. SIGPLAN Not., 24(10):77–83, 1989.
- [9] Chucky Ellison and Grigore Rosu. An executable formal semantics of C with applications. In Proceedings of the 39th annual ACM SIGPLAN-SIGACT symposium on Principles of programming languages, pages 533-544, 2012.

- [10] Michael D. Ernst, Jake Cockrell, William G. Griswold, and David Notkin. Dynamically discovering likely program invariants to support program evolution. In *Proceedings of the 21st international conference* on Software engineering, ICSE '99, pages 213–224, New York, NY, USA, 1999. ACM.
- [11] R. Fanta and V. Rajlich. Reengineering object-oriented code. In Proceedings of the International Conference on Software Maintenance, pages 238–246, 1998.
- [12] FFI. A portable foreign function interface library. http://sources. redhat.com/libffi/, 2011.
- [13] William Frakes, Gregory Kulczycki, and Natasha Moodliar. An empirical comparison of methods for reengineering procedural software systems to object-oriented systems. In Proceedings of the 10th international conference on Software Reuse: High Confidence Software Reuse in Large Systems, volume 5030 of LNCS, pages 376–389, 2008.
- [14] H. Gall and R. Klosch. Finding objects in procedural programs: an alternative approach. In *Proceedings of the 2nd Working Conference on Reverse Engineering*, pages 208–216. IEEE, 1995.
- [15] Google Web toolkit. http://code.google.com/webtoolkit/, 2010.
- [16] David Harel. On folk theorems. Commun. ACM, 23(7):379–389, 1980.
- [17] J2Eif. The Java to Eiffel translator. http://se.inf.ethz.ch/ research/j2eif/, 2010.
- [18] Ivar Jacobson and Fredrik Lindström. Reengineering of old systems to an object-oriented architecture. In Conference proceedings on Objectoriented programming systems, languages, and applications, pages 340– 350. ACM, 1991.
- [19] K. Kontogiannis, J. Martin, K. Wong, R. Gregory, H. Müller, and J. Mylopoulos. Code migration through transformations: an experience report. In *CASCON First Decade High Impact Papers*, CASCON '10, pages 201–213, Riverton, NJ, USA, 2010. IBM Corp.
- [20] Kostas Kontogiannis and Prashant Patil. Evidence driven object identification in procedural code. In Software Technology and Engineering Practice, 1999, pages 12–21, 1999.

- [21] Laura Kovács and Andrei Voronkov. Finding loop invariants for programs over arrays using a theorem prover. In Proceedings of the 12th International Conference on Fundamental Approaches to Software Engineering, volume 5503 of LNCS, pages 470–485. Springer, 2009.
- [22] Panos E. Livadas and Theodore Johnson. A new approach to finding objects in programs. Journal of Software Maintenance, 6(5):249–260, 1994.
- [23] Johannes Martin. Ephedra A C to Java Migration Environment. PhD thesis, Department of Computer Science, University of Victoria, 2002.
- [24] Johannes Martin and Hausi A. Müller. Advances in Software Engineering: Comprehension, Evaluation, and Evolution, chapter Discovering implicit inheritance relations in non object-oriented code, pages 177– 193. Springer Verlag, New York, May 2001.
- [25] Johannes Martin and Hausi A. Müller. Strategies for migration from C to Java. In *Fifth European Conference on Software Maintenance and Reengineering*, pages 200–210. IEEE Computer Society, 2001.
- [26] Johannes Martin and Hausi A. Müller. C to Java migration experiences. In Sixth European Conference on Software Maintenance and Reengineering, pages 143–153. IEEE Computer Society, 2002.
- [27] Mauve project. http://sources.redhat.com/mauve/, 2010.
- [28] Bertrand Meyer. Object-Oriented Software Construction. Prentice Hall, 2nd edition, 1997.
- [29] M. Mossienko. Automated Cobol to Java recycling. In Proceedings of the Seventh European Conference on Software Maintenance and Reengineering, pages 40–50. IEEE, 2003.
- [30] P. Müller and M. Nordio. Proof-Transforming Compilation of Programs with Abrupt Termination. In *Proceedings of the 2007 conference on Specification and verification of component-based systems*, pages 39–46, 2007.
- [31] Beevi S. Nadera, D. Chitraprasad, and Vinod S. S. Chandra. The varying faces of a program transformation systems. ACM Inroads, 3(1):49– 55, mar 2012.

- [32] George C. Necula, Scott McPeak, S.P. Rahul, and Westley Weimer. CIL: Intermediate Language and Tools for Analysis and Transformation of C Programs. In *Conference on Compiler Construction*, pages 213–228, 2002.
- [33] George C. Necula, Scott McPeak, and Westley Weimer. CCured: typesafe retrofitting of legacy code. In Proceedings of the 29th ACM SIG-PLANSIGACT Symposium on Principles of Programming Languages, pages 128–139, 2002.
- [34] Nicholas Nethercote and Julian Seward. Valgrind: a framework for heavyweight dynamic binary instrumentation. In Proceedings of the 2007 ACM SIGPLAN conference on Programming language design and implementation, pages 89–100, 2007.
- [35] P. Newcomb and G. Kotik. Reengineering procedural into objectoriented systems. In Proceedings of the 2nd Working Conference on Reverse Engineering, pages 237–249, 1995.
- [36] Martin Nordio. Proofs and Proof Transformations for Object-Oriented Programs. PhD thesis, ETH Zurich, 2009.
- [37] Novosoft. C2J: a C to Java translator. http://www.novosoft-us.com/ solutions/product_c2j.shtml, 2001.
- [38] Yutaka Oiwa. Implementation of the memory-safe full ANSI-C compiler. In Proceedings of the 2009 ACM SIGPLAN conference on Programming language design and implementation, PLDI '09, pages 259–269, New York, NY, USA, 2009. ACM.
- [39] Margot Postema and Heinz W. Schmidt. Reverse engineering and abstraction of legacy systems. *Informatica*, pages 37–55, 1998.
- [40] Dennis Ritchie. The development of the C language. In History of Programming Languages Conference (HOPL-II) Preprints, pages 201– 208, 1993.
- [41] Miguel A. Serrano, Doris L. Carver, and Carlos Montes de Oca. Reengineering legacy systems for distributed environments. *Journal of Systems* and Software, 64(1):37–55, 2002.
- [42] H. Sneed. Migrating PL/I code to Java. In Proceedings of the 2011 15th European Conference on Software Maintenance and Reengineering, pages 287–296. IEEE, 2011.

- [43] H.M. Sneed. Migration of procedurally oriented Cobol programs in an object-oriented architecture. In *Proceerdings of the 1992 Conference on Software Maintenance*, pages 105–116, 1992.
- [44] H.M. Sneed. Planning the reengineering of legacy systems. IEEE Software, 12(1):24–34, jan 1995.
- [45] H.M. Sneed. Migrating from COBOL to Java. In Proceedings of the 2010 IEEE International Conference on Software Maintenance, pages 1–7. IEEE, 2010.
- [46] Gokul V. Subramaniam and Eric J. Byrne. Deriving an object model from legacy Fortran code. Proceedings of the 1996 International Conference on Software Maintenance, pages 3–12, 1996.
- [47] Ricky Sward. Extracting ada 95 objects from legacy ada programs. In Reliable Software Technologies - Ada-Europe 2004, volume 3063 of Lecture Notes in Computer Science, pages 65–77. Springer, 2004.
- [48] Tangible Software Solutions. C++ to C# and C++ to Java. http: //www.tangiblesoftwaresolutions.com/.
- [49] Andrey A. Terekhov and Chris Verhoef. The realities of language conversions. *IEEE Software*, 17(6):111–124, 2000.
- [50] Eli Tilevich. Translating C++ to Java. In *German Java Developers' Conference Journal*. Sun Microsystems Press, 1997.
- [51] Yi Wei, Carlo A. Furia, Nikolay Kazmin, and Bertrand Meyer. Inferring better contracts. In Proceedings of the 33rd International Conference on Software Engineering, pages 191–200. ACM, 2011.
- [52] Theo Wiggerts, Hans Bosma, and Erwin Fielt. Scenarios for the identification of objects in legacy systems. In *Proceedings of the Fourth Working Conference on Reverse Engineering*, pages 24–32, 1997.
- [53] A. Yeh, D. Harris, and H. Reubenstein. Recovering abstract data types and object instances from a conventional procedural language. In Proceedings of the 2nd Working Conference on Reverse Engineering, pages 227–236, 1995.
- [54] Ying Zou and Kostas Kontogiannis. A framework for migrating procedural code to object-oriented platforms. In *Proceedings of the Eighth* Asia-Pacific Software Engineering Conference, pages 390–399, 2001.

CURRICULUM VITAE

General Information

Name: Marco Trudel Date of birth: July 18, 1983 Nationality: Swiss Web page: http://se.inf.ethz.ch/people/trudel E-mail address: marco.trudel@inf.ethz.ch

Education

- January 2009 present, ETH Zürich PhD student at the Chair of Software Engineering, Department of Computer Science
- October 2006 December 2008, ETH Zürich Master of Science in Computer Science, major in Software Engineering
- October 2003 November 2006, Zürich University of Applied Sciences (ZHAW)
 Bachelor of Engineering, major in Software Engineering
- August 1999 August 2003, Viviance AG and Avantix AG Computer Science Apprenticeship

Positions

• January 2009 – present, ETH Zürich Research assistant at the Chair of Software Engineering, Department of Computer Science

- February 2006 April 2006, Avallain AG Software Engineer (Freelancer)
- August 2003 November 2004, Avantix AG Software Engineer and System Administrator

Publications

- M. Trudel, C. A. Furia, M. Nordio, B. Meyer, *Really Automatic Scalable Object-Oriented Reengineering*, ECOOP 2013
- M. Trudel, C. A. Furia, M. Nordio, B. Meyer, M. Oriol, C to O-O Translation: Beyond the Easy Stuff, WCRE 2012
- M. Trudel, C. A. Furia, M. Nordio, *Automatic C to O-O Translation with C2Eiffel*, WCRE 2012, tool demonstration paper
- M. Trudel, M. Oriol, C. A. Furia, M. Nordio, *Automated Translation* of Java Source Code to Eiffel, TOOLS Europe 2011