Draft 5.02.00-0, 15 August 2005 (Santa Barbara). Extracted from ongoing work on future third edition of "Eiffel: The Language". Copyright Bertrand Meyer 1986-2005. Access restricted to purchasers of the first or second printing (Prentice Hall, 1991). Do not reproduce or distribute.

Attaching values to entities

22.1 OVERVIEW

At any instant of a system's execution, every entity of the system has a \leftarrow *Chapter* <u>20</u>. certain attachment status: it is either attached to a certain object, or void (attached to no object). Initially, all entities of reference types are void; one of the effects of a <u>Creation instruction</u> is to attach its target to an object.

The attachment status of an entity may change one or more times during system execution through a **attachment** operations, in particular:

- The association of an actual argument of a routine to the corresponding formal argument at the time of a call.
- The Assignment instruction, which may attach an entity to a new object, or remove the attachment.

The validity and semantic properties of these two mechanisms are essentially the same; we study them jointly here.

------ REWRITE ---- You already know everything about the last case. This chapter explores the other three. It will also examine a closely related problem, for which the last chapter did the advance work: how to determine that two entities have the same attachment, or are **equal**, in any of the possible interpretations of this general notion.

22.2 ROLE OF REATTACHMENT OPERATIONS

Every reattachment operation has a source (an expression) and a target (a Variable entity). When the reattachment is valid, its effect will be ----

Reattachment, source, target

A reattachment operation is one of:

- 1 An Assignment x := y; then y is the attachment's source and x its target.
- 2 The run-time association, during the execution of a routine call, of an actual argument (the source) to the corresponding formal argument (the target).

We group assignment and argument passing into the same category, reattachment, because their validity and semantics are essentially the same:

• Validity in both cases is governed by the type system: the source must \leftarrow Chapter <u>14</u> preconform to the target's type, or at least convert to it. The Conversion principle guarantees that these two cases are exclusive.

sented both conformance and convertibility. See <u>"Conversion prin-</u>

• The semantics in both cases is to attach the target to the value of the <u>ciple</u>", page 400. source or a copy of that value.

This chapter explores reattachment operations: their constraints, semantics, and syntactic forms.

22.3 FORMS OF UNCONDITIONAL REATTACHMENT

As noted, the two forms of unconditional reattachment, Assignment instructions and actual-formal association, have similar constraints and essentially identical semantics, studied in the following sections.

The syntax is different, of course. An assignment appears as



x := y

where x, the target, is a Variable entity and y, the source, is an expression.

Very informally, the semantics of this instruction is to replace the value of x by the current value of y; x will keep its new value until the next execution, if any, of a reattachment (unconditional, conditional, or new Creation) of which it is the target.

Actual-formal association arises as a byproduct of routine calls. A Call to a non-external routine r with one or more arguments induces an unconditional reattachment for each of the argument positions.

Consider any one of these positions, where the routine declaration For an external routine. (appearing in a class C) gives a formal argument x:

```
r(..., x; T, ...) is ...
```

Then consider a call to r, where the actual argument at the given position is y, again an expression. The call must be of one of the following two forms, known as unqualified and qualified:



```
r(..., y, ...)
t \cdot r (..., y, ...)
      -- In this second form, t must conform to a type based on C.
```

Qualified or not, the call causes an unconditional reattachment of target xand source y for the position shown, and similarly for all other positions.

A qualified Call also has a "target", appearing to the left of the period, t in the second example. Do not confuse this with the target of the actual-formal attachment induced by the call, x in this discussion.

Informally again, the semantics of this unconditional reattachment is to set the value of x, for the whole duration of the routine's execution caused by this particular call, to the value of y at the time of call. No further reattachment may occur during that execution of the routine. Any new call executed later will start by setting the value of x to the value of the new actual argument.

22.4 SYNTAX AND VALIDITY OF ASSIGNMENT

Here is the syntax of an Assignment instruction:



Actual-formal association does not have a syntax of its own; it is part of the \rightarrow See chapter 23 about Call construct.

The syntax of Assignment requires the target to be a Variable. <u>Recall</u> that Variable *entities, with* a Variable entity is either an attribute of the enclosing class or a local variable of the immediately enclosing routine or agent. The latter case includes, in a rule on page 506. function, the predefined entity *Result*. A formal routine argument is *not* a Variable; this property is discussed further in the next section.

Call. Syntax page 618.

 $\leftarrow 19.8$ introduced syntax on page 504 and the associated Variable

written in another language, the exact semantics depends on the other language's rules.

See chapter 23 for the details of Call instructions and expressions.

← <u>"Compatibility</u> between types", page

 \rightarrow "THE CALL

376.

The principal validity constraint in both cases is that the source must conform or convert to the target. For Assignment this is covered by the following rule:



Assignment rule

VBAR

An Assignment is valid if and only if its source expression is <u>compatible with</u> its target entity.

To be "compatible" means to conform or convert.



This also applies to actual-formal association: the actual argument in a call must conform or convert to the formal argument. The applicable rule is **argument validity**, part of the general <u>discussion</u> of call validity.

The two cases, conformance and convertibility, are complementary:



• **Conformance** is the more common situation. As you will remember, <u>VALIDITY RULE"</u> type U conforms to type T — and, as a consequence, an expression of the first type to an entity of the second one — if the base class of U is a descendant of the base class of T and, if generic parameters are present, they also conform; the <u>conformance chapter</u> gave the details. \leftarrow Chapter <u>14</u>.

• <u>Convertibility</u> allows reattachments that also perform a conversion, as \leftarrow *Chapter* <u>15</u>. when you are assigning an integer value to a real target.

22.5 THE STATUS OF FORMAL ROUTINE ARGUMENTS



The syntax of Assignment requires the target to be a Variable. This includes, as noted, attributes and local variables, but not formal arguments of the enclosing routine. So in the body of a routine

٩	
Lange La	5
	4

$r(x: SOME_TYPE)$		
 do		
 end		

an assignment x := y, for some expression y, would not be valid. The only reattachments to a formal argument occur at call time, through the actual-formal association mechanism.



It is indeed a general rule of Eiffel that routines may not change the values of their arguments. A routine is an operation to be performed on certain operands; arguments enable callers to specify what these operands should be in a particular application of the operation. Letting the operation change the operands would be confusing and error-prone.

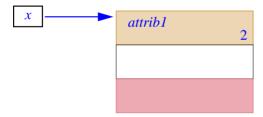
Although some programming languages offer "out" and "in-out" modes for arguments, they are a notorious source of trouble for programmers, and complicate the language; for example:

- •You must have special rules for the corresponding actual arguments (they must be variable).
- •You must prohibit using the same actual argument twice, as in r(e, e), but only if both of the affected argument positions are "out" or "in out".

The Eiffel rule does not prohibit a routine *r* from modifying the **objects** that it is passed: if a formal argument x is a non-void reference, r has access to the attached object and can perform any valid feature call on it. In the situation pictured below the body of r may include a procedure call

x.set attrib1 (2)

where *set attrib1* will update the value of the integer field *attrib1*. What is **not** permitted is an Assignment of target x, which would affect the reference rather than the object.



Object may change. reference not

22.6 CONVERSIONS

All that beginning Eiffel programmers really need to know about convertibility is that commonly accepted mixed-type arithmetic assignments with no loss of information, such as *your_real* := *your_integer* (but not the other way around, which requires using a truncation or rounding function) are OK and will cause the proper conversions. So on first reading you should skip this section.

Skip to <u>"SEMANTICS</u> OF REATTACH-MENT", 22.7, page 585.

Conformance and convertibility are, as noted, mutually exclusive cases. Let us start our study of reattachment semantics by the second one — even though conformance is by far the more common case — because the deserves some justificadiscussion of convertibility already told us most of what we need to know. tion...", page 762.

 \leftarrow Chapter 15. See also "The Target Conversion mechanism

In that discussion we saw that it is possible for a class to declare, through its creation procedures, one or more **creation types**, as in:



class DATE create from_tuple convert {TUPLE [INTEGER, INTEGER, INTEGER]} . . .

This is intended to permit attachments from any of the conversion types (here only one) to the current type, so that you may write

compute_revenue ([1, "January", 2000], [1, "January", 2001])

where *compute_revenue* expects two date arguments. Argument passing in this case will cause, prior to actual attachment, the creation of a new object of type DATE and its initialization through the given creation procedure from tuple. As was noted in the earlier discussion, this means that the call is equivalent to

compute_revenue (create {DATE} . from_tuple ([1, "January", 2000]), create {DATE}.from_tuple ([1, "January", 2001]))

Similarly, a call your_date := [1, "January", 2000] is equivalent to create your_date.from_tuple ([1, "January", 2000].

It is also possible to specify conversion through a function in the source type, rather than a procedure in the target type. Between any two given types, at most one of these possibilities may apply. If it is possible to convert an expression exp to an entity e, we say that exp converts to x, \leftarrow "EXPRESSION through a conversion routine (procedure or function).

This semantic specification and the supporting definition rely on the \leftarrow "Conversion Proceproperties of the conversion mechanism, expressed by the <u>Conversion</u> <u>dure rule", page 403;</u> <u>"Converting to and</u>" Procedure rule and the associated definitions (convertible types of a class), from a type", page 406; which guarantee that everything is unambiguous:

- The definition of "convertible types" tells us that SOURCE must appear among the Conversion types of a creation procedure of the base class of TARGET.
- Clause 4 of the Conversion Procedure rule, requiring all the convertible types of a class to be different, guarantees that there is only one such procedure, making the definition of "applicable conversion procedure" legitimate.
- Clauses <u>6</u> and <u>7</u> of the rule guarantee that this procedure has exactly one formal argument, of a type ARG to which SOURCE must conform or convert.

If SOURCE converts (rather than conforms) to ARG, then the attachment \leftarrow See discussion of will, as was noted in the earlier discussion, cause two conversions rather $\frac{clause 6}{clause 1}$ of the Conversions rather $\frac{clause 6}{clause 1}$ than one, since to the conversion procedure must convert its argument to $page \frac{403}{2}$. type ARG. As was also noted, things stop here: a conversion reattachment may cause one conversion (the usual case), or two (if the *SOURCE* type converts to the ARG type), but no more.

CONVERTIBILITY: THE ROLE OF PRE-CONDITIONS", 15.10, page 412.

sion Procedure rule on

This discussion completes the specification of reattachment in the \leftarrow <u>"Conversion princi-</u> convertibility case. Since the <u>Conversion principle</u> tells us that a type may <u>ple"</u>, <u>page 400</u>. not both convert and conform to another, we may limit our attention, for the rest of this chapter, to the more common case: reattachments in which the source of an assignment or argument passing *conforms* to the target.

--- TEXT BELOW MAY HAVE TO BE TRANSFERRED ELSEWHERE

22.7 SEMANTICS OF REATTACHMENT

Let us examine the precise effect of executing an unconditional reattachment of either of the two forms, for a source conforming to the target.

Because that effect is the same in both cases — an Assignment x := y and a call that uses y as actual argument for the formal argument x of a routine — we can use the first as our working example: the assignment

x := y

where x is of type TX and y of type TY, which must conform to TX.

The effect depends on the nature of *TX* and *TY*: reference or expanded? Here is the basic rule, covering the vast majority of practical cases:

- .If both *TX* and *TY* are expanded, the assignment copies the value of the object attached to the source onto the object attached to the target.
- If both are reference types, the operation attaches *x* to the object attached to *y*, or makes it void if *y* is void.

As an example of the first case, in



x, y: INTEGER	
y := 4	
x := y	

the resulting value of x will be 4, but the last Assignment does not introduce any long-lasting association between x and y; this is because *INTEGER* is an expanded type.

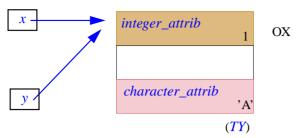
As an example of the second case, if *TC* is a reference type, then



```
x, y: TC
...
create y ...
x := y
```

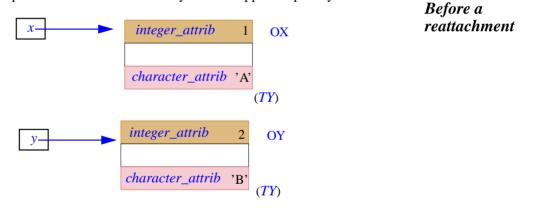
Effect of reference reattachment

will result in x and y becoming attached to the same object:




This rule addresses the needs of most applications. There remains, of course, to see what happens when one of TX and TY is expanded and the other reference. But it is more important first to understand the reasons for the rule by exploring what potential interpretations make sense in each case.

Consider first the case of references. We start from the run-time situation pictured below, with two objects labeled OX and OY, assumed for simplicity to be of the same type TY, and accessible through two references x and y. Of course, since the Eiffel dynamic model is fully based on objects, x and y themselves will often be reference fields of some other objects, or of the same object; these objects, however, are of no interest for the present discussion and so they will not appear explicitly.



Three possible kinds of operation may update x from y: copying, cloning and reference reattachment.

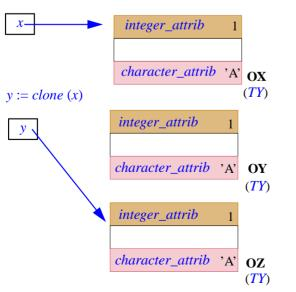
The first, copying, makes sense only if both x and y are attached (non- \leftarrow See 21.2, page 557 void). Its semantics, seen in the last chapter, is to copy every field of the on copy and its frozen source object onto the corresponding field of the target object. It does not create a new object, but only updates an existing one. We know how to achieve it: through procedure *copy* of the universal class ANY or, more precisely, its frozen version *identical copy*, ensuring fixed semantics for all types (whereas *copy* may be redefined). The next figure illustrates the effect of a call y. *identical copy* (x) starting in the above situation.



The second operation is a close variant of the first: cloning also has the \leftarrow See <u>21.4, page</u> semantics of field-by-field copy, but applied to a newly created object. No 567, about clone and existing object is affected. Here too a general mechanism is available to achieve this: a call to function *clone* which (anticipating on this section) we have learned to use in an assignment x := clone(y). To guard against redefinition we may use the frozen version *identical clone*. The result is shown below; the cloning creates a new object, OZ, a carbon copy of OX.

identical clone.

Effect of standard clone

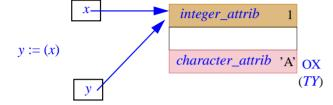


version identical copy.

Assuming y was previously attached to OY as a result of the preceding operation, it is natural to ask: "What happens to the object OY?". This will be discussed in a <u>later section</u>.

 $\rightarrow \underline{\text{``MEMORY MAN-}} \\ \underline{AGEMENT", 22.15,} \\ \underline{page 608}.$

The third possible operation is reference reattachment. This does not affect any object, but simply reattaches the target reference to a different object. The result (already visible in the last figure) may be represented as follows:



Effect of reference reattachment

To devise the proper rule for semantics, we must study which of these operations make sense in every possible case. Since the source and target types may each be either expanded or reference, there will be four cases:

SOURCE TYPE \rightarrow	Reference	Expanded	Meaningful possibilities for
TARGET TYPE \downarrow			the semantics
Reference	[1]Copy (if neither source nor target void)	[2]Copy (if target not void)Clone	of reference reattachment
	 Clone Reference reattachment		This list only takes into account shallow opera-
Expanded	[3]Copy (will fail if source is void)	[4] • Copy	<i>account shallow opera-</i> <i>tions. Deep variants</i> <i>were discussed in</i> <u>21.5,</u> <u>page 571</u> .

If all we were interested in was copying and cloning, we would not need $\leftarrow \underline{"REFERENCE"}$ any new mechanism: routines *identical_copy* and *identical_clone*, from ATOMICITY", 19.7. ANY, are available for these purposes. The only operation we would miss is page 502; the excluded case is illustrated by the reference reattachment, corresponding to the last figure. This only makes figure on page 502. sense for case 1, when both target and source are of reference types: if the target is expanded, as in cases $\frac{3}{2}$ and $\frac{4}{4}$, there is no reference to reattach; and if the source is expanded, as in cases 2 and 4, a reattachment would introduce a reference to a sub-object, a case discussed and rejected in the discussion of the dynamic model.

In case 1, however, we do need the ability to specify reference reattachment, not covered by *copy*, *clone* or their frozen variants. This will be the semantics of the Assignment x := y and of the corresponding actualformal association when both x and y are of reference types.

We now have notations for expressing meaningful operations in every possible case: reference assignment in case 1, routines *identical_copy* and *identical clone* in the other cases. At least two reasons, however, indicate that in addition to these case-specific operations we also need a single notation applicable to all four cases:

- In a generic class, TX and TY may be a Formal generic name; then the \leftarrow If the formal class text does not reveal whether x and y denote objects or references, generic is TX, consince this depends on the actual parameter used in each generic *to be identical to TX. If* derivation of the class. But it must be possible for this class text to the formal is TY, TX is include an Assignment x := y, or a call $r(\ldots, y, \ldots)$, with a clearly defined meaning in all possible cases.
- The availability of general-purpose copying and cloning mechanisms does not relieve us from the need to define a clear, universal semantics generic", page 385. for actual-formal association.

Examination of the above table suggests a uniform notation addressing these requirements. What default semantics is most useful in each case?

- In case 1, where both x and y denote references, the semantics should be reference reattachment, if only (as discussed above) because no other notation is available for that operation.
- In case $\frac{4}{2}$, with both x and y denoting objects, only one semantics makes sense for a reattachment operation: copying the fields of the source onto those of the target.
- In case 2, with x denoting a reference and y an object, both copying and cloning are possible. But copying only works if x is not void (since there if there is no more memmust be an object on which to copy the source's fields). If x is void, copying will fail, triggering an exception. It would be unpleasant to force class designers to test for void references before any such the target being a void assignment. Cloning, much less likely to fail, is the preferable default semantics in this case.

formance requires TY either TY or an ancestor of TY's constraint (ANY if TY is unconstrained). See <u>"Direct</u> conformance: formal

Cloning may also fail, triggering an exception, ory available (21.2). But this is a much less frequent situation than reference.

• In case 3, as in case 1, the target x is an object, so copying is again the only possible operation. In this case it will fail if y is void (since there is no object to copy), but then no operation exists that would always work.

Expanded

Clone

Copy

[2]

[4]

This analysis leads to the following definition of the semantics of unconditional reattachment in the case of a source conforming to its target.

Reference reattachment

(Fails if source void)

Reference

[1]

[3]

Copy

SOURCE TYPE \rightarrow

TARGET TYPE \downarrow

Reference

Expanded

\leftarrow Remember that the convertibility case is
distinct ("CONVER-
<u>SIONS", 22.6, page</u>
<u>583</u>)

The semantics ofconformance reattachment

NOT a semantic specification but only a list of available possibilities for such a specification. The actual semantics appears next.

 \rightarrow The table giving equality semantics on page611 will be orga-

In this semantic specification, "Copy" and "Clone" refer to the frozen features *identical copy* and *identical clone* that every class inherits from *nizedalong similar lines*. the universal class ANY.

Arguments could be found for using instead the redefinable version *copy*, and *clone* which is defined in terms of *copy*: after all, if the author of a class redefined these routines, there must have been a reason. But it is more prudent to stick to the frozen versions, so that the language defines a simple and uniform semantics for assignment and argument passing on entities of all types. If you do want to take advantage of redefinition, you can always use the call. *copy* .(y) instead of the assignment x := y, or pass *clone* (y) instead of y as an actual argument to a call. These alternatives to unconditional reattachment apply of course to reference types as well as expanded ones.

For the exception raised in case $\frac{3}{2}$ if the value of y is void, the Kernel see chapters $\frac{26}{26}$ on code exceptions and 37 on Library class **EXCEPTIONS** introduces the integer class EXCEPTIONS. *Void_assigned_to_expanded.*

This semantic definition yields the most commonly needed effect in each case. This applies in particular to cases 1 and 4, which account for the vast majority of reattachments occurring in practice: for an integer variable (case $\underline{4}$), it is pleasant to be able to write



n := 3

to produce the effect of

Here copy and ident*ical_copy* are the same. but uses a commonly accepted notation and has the expected result. For a reference variable y, it is normal to expect the call

```
some routine (y)
```

simply to pass to *some_routine* a reference to the object attached to y, if any, rather than to duplicate that object for the purposes of the call. If you do wish duplication – shallow or deep – to occur, you may make your exact intentions clear by using one of the calls

some_routine (*clone* (*y*)) some routine (identical clone (y)) some_routine (deep_clone(y))

An interesting application is the case of generic parameters and generically derived types. If the type of x and y is a formal generic parameter of the enclosing class, as in

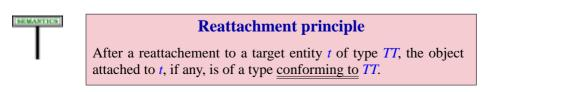


```
class GENERIC_EXAMPLE [G] feature
    example_routine
         local
              x, y: G
         do
              x := y
         end
end
```

the effect of the highlighted assignment may be reference reattachment or $\rightarrow \frac{"EFFECT ON}{"EFFECT ON}$ copying depending on the actual generic parameter used for G in the <u>GENERIC PRO-</u> current generic derivation. (Cloning, which only occurs for reference target page 596. and expanded source, does not apply to this case since, by construction, xan y are of the same type.) We will shortly come back to the effect of reattachment semantics on generic programming.

<u>GRAMMING", 22.10.</u>

A consequence of the validity and semantics rules is the following semantic principle, which will be important to understand the run-time behavior of our systems:



"If any" because the source of the attachment might have been void. If not, its value v is of a type VT that either conforms or converts to TT (but not both). If it conforms, the operation simply reattaches t to v, satisying the principle. If it converts, the operation produces a new object of type TT; this satisfies the principle too since TT conforms to itself.

Attaching an entity, attached entity

Attaching an entity *e* to an object O is the operation ensuring that the value of *e* becomes **attached to O**.

Although it may seem tautological at first, this definition simply relates the two terms "attach", denoting an operation that can change an entity, and "attached to an object", denoting the state of such an entity — as determined by such operations. These are key concepts of the language since:

- A reattachment operation (see next) may "*attach*" its target to a certain object as defined by the semantic rule; a creation operation creates an object and similarly "*attaches*" its creation target to that object.
- Evaluation of an entity, per the Entity Semantics rule, uses (partly directly, partly by depending on the Variable Semantics rule and through it on the definition of "value of a variable setting") the object *attached* to that entity. This is only possible by ensuring, through other rules, that prior to any such attempt on a specific entity there will have been operations to "attach" the entity or make it void.

Reattachment Semantics

The effect of a reattachment of source expression *source* and target entity *target* is the effect of the first of the following steps whose condition applies:

- If source <u>converts to target</u>: perform a <u>conversion attachment</u> from source to target.
- 2 If the value of *source* is a void reference: make *target*'s value void as well.
- 3 If the value of *source* is <u>attached to</u> an object with <u>copy</u> <u>semantics</u>: create a <u>clone</u> of that object, if possible, and <u>attach</u> *target* to it.
- 4 If the value of *source* is attached to an object with <u>reference</u> <u>semantics</u>: attach *target* to that object.



As with other semantic rules describing the "effect" of a sequence of steps, only that effect counts, not the exact means employed to achieve it. In particular, the creation of a clone in step $\underline{3}$ is — as also noted in the discussion of creation — often avoidable in practice if the target is expanded and already initialized, so that the instruction can reuse the memory of the previous object.

Case <u>1</u> indicates that a conversion, if applicable, overrides all other possibilities. In those other cases, if follows from the <u>Assignment rule</u> that \rightarrow . *source* must **conform** to *target*.

Case <u>2</u> is, from the validity rules, possible only if both *target* and *source* are declared of *detachable* types.

In case 3, a "clone" of an object is <u>obtained</u> by application of the \rightarrow . function *cloned* from *ANY*; expression conformance ensures that *cloned* is available (exported) to the type of *target*; otherwise, cloning could produce an inconsistent object.

The cloning might be impossible for lack of memory, in which case the semantics of the cloning operation specifies triggering an exception, of type *NO_MORE_MEMORY*. As usual with exceptions, the rest of case <u>3</u> does not then apply.

In case <u>4</u> we simply reattach a reference. Because of the validity rules (no reference type conforms to an expanded type), the target must indeed be of an reference type.

This rule defines the *effect* of a construct through a sequence of cases, looking for the first one that matches. As usual with semantic rules, this only specifies the result, but does not imply that the implementation must try all of them in order.

The semantics of assignment is just a special case of this rule:

Assignment Semantics

The effect of a reassignment x := y is determined by the Reattachment Semantics rule, with source y and target x.

The other cases where Reattachment Semantics applies is actual-formal association, per step $\frac{5}{2}$ of the General Call <u>rule</u>.

On the other hand, the semantics of Object_test, a construct which also allows a Read_only entity to denote the same value as an expression, is simple enough that it does not need to refer to reattachment.

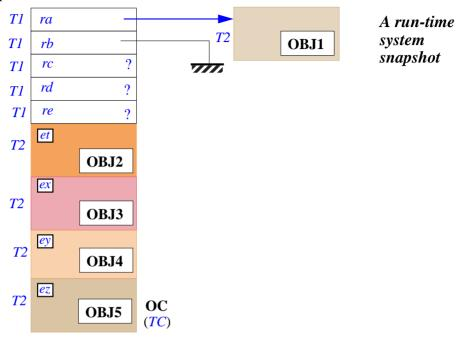
\rightarrow <u>"General Call</u> <u>Semantics", page 645</u>.

22.8 AN EXAMPLE

---- WRONG (OLD SEMANTICS), TO BE REMOVED



To see the effect of reattachment in various cases, consider the run-time situation pictured below.



All the entities considered are attributes of a class C. OC, the complex OC is not only complex object on the left, is a direct instance of type TC, of base class C.

The first five attributes (*ra*, *rb*, *rc*, *rd*, *re*), whose names begin with *r*, are of a reference type *T1*. The corresponding fields of OC are references. The four others (*et*, *ex*, *ey*, *ez*), whose names begin with *e*, are expanded. The corresponding fields are sub-objects of OC, which have been given the names OBJ2 to OBJ5. The reference field *ra* is originally attached to another object OBJ1, also of type *T2*.

Assume that class C has the following routine, using Assignment instructions to perform a number of reattachments:

assignme	nts is
	Change various fields.
do	
	rc := rb
	rd := ra
	re := et
	ex := ey
	ez := ra
end	

Snapshot after T1ra assignments T_2 T1rb OBJ1 T1rc 7/// rd T1T1re et Clone of OBJ2 T2**OBJ2** ex T2**OBJ3** ey T2**OBJ4** ez T2**OC OBJ5** (TC)

If applied to the above OC, this procedure will produce the following situation:

The assignment re := et, with reference target and expanded source, produces a duplicate of object OBJ2.

An attempt to execute et := rb, with an expanded target and a void source, would trigger an exception.

22.9 ABOUT REATTACHMENT



(This section brings no new Eiffel concept. It will only be of interest to readers who wish to relate the above concepts to the argument passing conventions of earlier programming languages.)

It may be useful to compare the semantics of unconditional reattachment to the mechanisms provided by other languages, in particular to traditional variants of argument passing semantics.

Consider a call of the form

```
r(..., y, ...)
```

This causes an attachment as a result of actual-formal association between the expression y, of type TY, and the corresponding formal argument x, of type TX.

An examination of the semantics defined above in light of other argument passing conventions yields the following observations:

- If both TX and TY are reference types (case 1 of the <u>table of \leftarrow Page 588</u>. reattachment semantics), the reattachment causes sharing of objects through references, also known as aliasing. For actual-formal association this achieves the effect of **call by reference**, with the target being protected against further reattachment for the duration of the call.
- If both TX and TY are expanded types (case 4), reattachment copies the content of y, an object, onto x. This achieves the effect of call by value.
- If TX is an expanded type and TY a reference type (case 3), the operation copies onto x the content of the object attached to y (y must be nonvoid). This achieves what is often called dereferencing.
- If TX is a reference type and TY an expanded type (case $\underline{2}$), the operation attaches to x a newly created copy of y. This case has no direct equivalent in traditional contexts; it may be viewed as a form of call by value combined with call by reference.

22.10 EFFECT ON GENERIC PROGRAMMING

The semantics of unconditional reattachment has a direct effect on both the production and the use of generic classes — a cornerstone of reusable software production.

For a generic class such as *GENERIC_EXAMPLE* above, it may seem $\leftarrow Page 591$. surprising to see a given syntactical notation, the assignment symbol :=, denote different operations depending on the context, and similarly for argument passing.

This convention corresponds, however, to the most common needs of *The notion of container* generic programming. The container classes of EiffelBase, such as data structure was pre-*LINKED_LIST, TWO_WAY_LIST, HASH_TABLE* and many others, used to store and retrieve values of various types, provide numerous examples. $\overline{343}$. These classes are all generic and, depending on their generic derivations, the values they store may be references or objects.

sented in 10.21, page 286. and 12.3. page

All of these classes have one or more procedures for adding an element to a data structure; for example, to insert an element to the left of the current cursor position in a linked list a client will execute

```
some_list.put_left (s)
```

Almost all of these procedures use assignment for fulfilling their task. Many do this not directly but through a call of the form

some cell.put (x)

where *some cell*, representing some individual entry of the data structure, *See page ====for an* is of a type based on some effective descendant of the deferred generic illustration of a LINK-ABLE list cell. class CELL; for example, LINKED LIST uses the descendant LINKABLE, describing cells of linked lists. Procedure *put* comes from *CELL*, where it appears (in effective form) as [



class CELL [G	<i>[]</i> feature
item: G;	
put (new:	<i>G</i>)
	Replace the cell value by <i>new</i>
do	
	item:= new
ensu	ure
	item = new
end	
Other featu	res

This is a slight simplification; the type of the argument 'new' is actually like item, which has the same immediate effect since item is of type G.

Because the addition of an element x by *put* uses assignment, what will be added to the data structure is an object value if x is of expanded type, and otherwise a reference to an object.

This policy means that if you are a "generic programmer" (a developer or user of generic classes) you must exercise some care, when dealing with data structures having diverse possible generic derivations, to make sure you know what is involved in each case: objects or references to objects. But it provides the most commonly defaults: a call

```
some_list_of_integers.put_left (25)
```

inserts the value 25, whereas

some_list_of_integers.put_lift (her_bank_account)

does not duplicate the object representing the bank account. Storing a reference in this case is the most conservative default policy. As in earlier examples, you can always obtain a different policy by using such calls as

some_list_of_integers.put_left (clone (her_bank_account)) some_list_of_integers.put_left (deep_clone (her_bank_account))

which guarantee uniform semantics (duplication, shallow in the first case and deep in the second) across the spectrum of possible types.

The discussion also applies to the problem of searching a data <u>TICS OF EQUALITY</u>". structure, discussed below.

 \rightarrow End of <u>"SEMAN-</u> 22.16, page 610.

22.11 POLYMORPHISM

The only type constraint on unconditional reattachment is that (aside from $\leftarrow <u>"CONVERSIONS"</u>.$ the <u>convertibility case</u>) the type of the source must conform to the type of <u>22.6, page 583</u>. the target.

If the target is expanded, this means that the types must essentially be $\leftarrow \underline{"General conform-"General con$ the same; the only permitted flexibility is that one may describe objects of ance", page 380 and "Direct conformance: a certain form and the other references to objects of exactly the same form. expanded types", This follows directly from the rule defining conformance when an page 388. expanded type is involved.

If the target is a reference, however (cases 1 and 2 of the reattachment $\leftarrow Page 588$. semantics table), the situation is more interesting. If the target's base type is based on a class C, the validity rules mean that the base class of the source may be not just C but any proper descendant of C. This gives a remarkable flexibility to the type system, while preserving safety thanks to the conformance restrictions.

As a consequence, an expression declared of type TC may at run time denote objects not just of type TC but of many other types, all based on descendants of the base class of TC.

So to study the run-time semantics of Eiffel systems we need to consider, along with the type of an expression (its type as deduced from declarations in the software text), its possible *dynamic types*:

Dynamic type

The **dynamic type** of an expression x, at some instant of execution, is the type of the object to which x is attached, or *NONE* if *x* is void.

This should not be confused with the type of x (called its static type if there \rightarrow "Type of an expresis any ambiguity), which for an entity is the type with which it is declared, sion", page 774. and for an expression is the type deduced from the types of its constituents.

An expression has, of course, only one (static) type. But, as a key property of Eiffel's object-oriented style of computation, it may have more than one dynamic type. This is known as *polymorphism*.



Polymorphic expression; dynamic type and class sets

An expression that has two or more possible dynamic types is said to be **polymorphic**.

The set of possible dynamic types for an expression x is called the **dynamic type set** of x. The set of base classes of these types is called the **dynamic class set** of *x*.

Eiffel has a strongly typed form of polymorphism: the dynamic type set of an expression is not arbitrary. The type rules are organized to guarantee that the possible dynamic types for x all conform to the (static) type of x. This is how the type system keeps polymorphism is under control.

It is possible to determine the dynamic type set of x through analysis of the classes in the system to which x belongs, by considering all the attachment and reattachment instructions involving x or its entities.

22.12 ASSIGNER CALL

You may have noted that the syntax for assignment

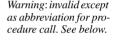
```
some_variable := some_expression
```

only supports assignment to a Variable entity; it does not allow assignment to a field of an object, as in



$$x \cdot a := b$$

Some programming languages permit such assignments, but — if viewed just as assignments — they violate fundamental rules of methodology (information hiding, data abstraction): clients of a class should not have the ability to modify class instances directly; they should only do so through the exported procedures of the class. A typical client call may be



[1]

[17]

```
x \cdot set_a (b)
```

assuming the author of the class — who is solely responsible for deciding what clients may and may not do — has provided a procedure set_a that sets the value of the *a* field. The procedure might have other properties, such as imposing requirements on the new values, or triggering a database update:

```
set_a (x: T)
    -- Update a to value x.
require
    "Some condition on x, for example to ensure compliance
    with an invariant clause involving a"
    do
        a := x
        "Possibly some other action, for example updating a log
        or database to record that a has been updated"
    ensure
        set: a = x
    end
```

[20]

While [1] is not acceptable as a way to let clients modify fields directly, some programmers may find it more directly meaningful than [17] as a notation to represent the procedure call to set_a .

Assigner commands provide this syntactic simplification. When you declare a query in a class, you may associate with it an <u>assigner command</u>; in the example this means that the author of the supplier class must have declared *a* accordingly, as

```
a: SOME_TYPE assign set_a
```

which specifies *set_a* as the assigner command associated with the query *a*. The consequence of this declaration is to make form [17], $x \cdot a := b$, valid, with the same semantics as form [1], $x \cdot set_a$ (*b*).

Form [17] is known as an Assigner_call.

Remember that it is only a syntactical convenience: Eiffel doesn't permit violating principles of information hiding and data abstraction, as would be the case if clients could directly modify fields of objects. You have no choice but to go through the official interface as defined by the supplier class author. Assigner call— available only if that author has decided to provide it, by specifying an assigner command for the query — simply lets you call the procedure through assignment-like syntax. But the instruction is still a procedure call, not an assignment.

The instruction is in fact more general than a plain assignment since it allows you to use arguments. The target query may have any number of arguments; this is what allows you to write



 $your_array.item (i) := new_value$ [18]

as a shorthand for the procedure call

```
your_array.put (new_value, i) [19]
```

This shorthand is made possible by the declaration of *item* in class *ARRAY*, which specifies put as an assigner command:

item (i: INTEGER): G alias "[]" assign put ...

In this case the **alias** "[]" specification makes bracket syntax also possible, allowing the following form as a synonym for [19] and hence for [18]:

```
your_array [i] := new_value
```

which makes traditional array assignment syntax available in a fully objectoriented context. More generally, if q is a query with n arguments and has an associated assigner command p, which must have n + 1 arguments, you may use

 $x \cdot q (a_1, a_2, ..., a_n) := e$

as an abbreviation for

 $x \cdot p(e, a_1, a_2, ..., a_n)$

The syntax is straightforward:



Assigner_call \triangleq Expression ":=" Expression

The left-hand side is surprisingly general: any expression. The validity rule will constrain it to be of a form that can be interpreted as a qualified call to a query, such as $x \cdot a$, or $x \cdot f(i, j)$; but the syntactic form can be different, using for example bracket syntax as in a[i, j] := x.

You could even use operator syntax, as in

a+b := c

assuming that, in the type of *a*, the function *plus* **alias** "+" has been defined with an assigner command, maybe a procedure *subtract*. Then the left side a + b is just an abbreviation for the query call

a plus (b)

and the Assigner_call is just an abbreviation for the procedure call

a subtract (c, b)

A Call_chain — the syntax <u>appears</u> in the study of calls — is a dot- \rightarrow *Page* <u>618</u>. separated sequence of two or more features, each possibly with arguments; examples of Call_chain are

```
x \cdot a
your_array.item (i)
x \cdot f(b) \cdot g(c, d)
```

Both the validity and the semantics of an Assigner_call follow from this construct's role as a syntactic simplification for a call.

As implied by the rules on assigner commands, p must have one more argument than the associated query q. Here are a few examples of assigner calls and their unfolded forms:

Assigner_call	Unfolded form (assuming q has an assigner command p)	
$x \cdot q := e$	$x \cdot p(e)$	
$x \cdot q(a) := e$	$x \cdot p$ (e, a)	
$x \cdot f(a, b) \cdot q(c, d) := e$	$x \cdot f(a, b) \cdot p(e, c, d)$	

From this notion we derive the validity rule for assigner calls:



Assigner Call rule

VBAC

An Assigner_call of the form *target* := *source*, where *target* and source are expressions, is valid if and only if it satisfies the following conditions:

- 1 source is compatible with target.
- 2 The Equivalent Dot Form of *target* is a qualified Object call whose feature has an assigner command.

The first two clauses ensures the conditions of the definition of "unfolded form" above, so it's indeed legitimate for the third clause to to rely on the unfolded form of the instruction.

The unfolded form also gives us the semantics:



Assigner Call semantics

The effect of an Assigner_call *target* := *source*, where the Equivalent Dot Form of *target* is $x \cdot f$ or $x \cdot f$ (*args*) and f has an assigner command p, is, respectively, $x \cdot p$ (source) or $x \cdot p$ (source, args).

This confirms that the construct is just an abbreviation for a procedure call.

22.13 SEMI-STRICT OPERATORS



(This section is only for the benefit of readers with a taste for theory, and If skipping go to "CONmay be <u>skipped</u>. They bring new light on earlier concepts, but introduce no <u>DITIONAL REAT</u>new language rules.)

TACHMENT", 22.14, page 607.

The application of reattachment semantics to argument passing has the interesting consequence of making *semi-strict* implementations possible. Let us see what this means.

The notion of strictness

DEFINITION

We may use a definition from programming theory:

Strict, non-strict

An operation is **strict** on one of its operands if it is always necessary to know the value of the operand to perform the operation.

It is **non-strict** on that operand if it may in some cases yield a result without having to evaluate the operand.

Many common operations are strict on all arguments: for example you cannot compute the sum of two integers m and n unless you know their values, so this operation is strict on both arguments.

Not all operations are strict on all arguments, however. Consider a conditional operation

test c yes m no n end

which yields m if the value of c (a boolean) is true, n otherwise. This is strict on c, but not on the other two arguments, since it does not need to evaluate m when it finds that c is false, or to evaluate n when c is true.

Detecting that an operation is non-strict on an argument may be interesting for performance reasons (since it may avoid unnecessary computations); more importantly, however, non-strict operations may be more broadly applicable than their strict counterparts. This is immediately visible on the previous example: a fully strict version of the test operation would always start by evaluating c, m and n; but then it would fail to yield a result when c is true and n not defined, and when c is false and m not defined. A "semi-strict" version (strict on c but not on m and n) may, however, yield results in these cases, provided m is defined in the first and n in the second.

The need for semi-strict operators

How does this apply to Eiffel programming? Here the operations of interest are calls, of the general form

 $|t \cdot r(..., y, ...)|$

and the operands are the target t and the actual arguments such as y, if any. Such a call is always strict on its target (which must be attached to an object). In a literal sense, it is also strict on its actual arguments, since it will need to pass their values to the routine r.

WARNING: this is a mathematical notation, not Eiffel syntax.

When considering an actual argument such as y, however, it is more interesting to analyze strictness not for the value of y but for the attached object, if any. Then the specification of unconditional reattachment semantics yields two cases, depending on the types of y and of the corresponding formal argument in r:

- A •If both are reference types, the call passes to r a reference, not the Case A corresponds to attached object (which does not exist if the value of y is void).
- B •If either type is expanded, the call passes the attached object. (The value of y may not be void in this case.)

In other words, taking the object to be the operand, actual-formal ence and the source is association is non-strict on y in case \underline{A} , and is strict in case \underline{B} .

The call as a whole will be said to be strict if it is strict on all arguments, and *semi-strict* otherwise:

Semi-strict

A call is semi-strict if it is non-strict on one or more arguments.

This case is called "semi-strict" rather than non-strict because an Eiffel call is always strict on at least one of its operands: the call's target.

If a call may be semi-strict and you want to guarantee strictness on a particular argument without changing anything in the routine's text, this is easy: just use cloning on the actual argument, passing *clone* (y) rather than y. Function *clone* is clearly strict. The reverse change is not always possible: if the routine has a formal argument of expanded type, it will always be strict on the corresponding actuals.

What does semi-strictness mean in practice? Essentially that if both an actual argument y and the corresponding formal argument are of reference types the implementation may choose a non-strict argument passing mechanism, which evaluates y when and only when the routine actually needs y's value.

Such a semi-strict implementation is possible, but, except in one case, it is **not guaranteed**. Implementations are not required to use a non-strict *below*. argument passing mechanism even if the formal and actual arguments are both references. This means that when you write a call of the form

 $t \cdot r (..., y, ...)$

you must make sure that the value of y, which may be a complex expression, is always defined at the time of call execution — even in cases for which r does not actually need that value. The call may evaluate y anyway.

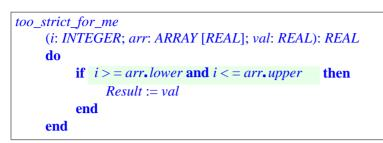
case 1 of reattachment semantics, page <u>588</u>, and case B to 2, 3 and 4.

If the target is a referexpanded (case 2 of the table), actual-formal association results in reference reattachment. but the source must first be cloned, so that the operation is indeed strict on y.

The exception is semistrict boolean operators, as explained

Consider for example a routine





which returns the value of its last argument if its first argument, *i*, is within the bounds of the middle argument, an array, and returns 0.0 (the default value for *REAL*) otherwise. Then consider a call in the same class:

```
your_array: ARRAY [REAL]; a: REAL; n: INTEGER
. . .
a := too\_strict\_for\_me(n, your\_array @ n))
```

WARNING: potentially incorrect!

If the value of *n* may be outside of the bounds of *your_array*, then this call is not correct since your array @ n, denoting the n-th element of your_array, is not defined in this case. Semi-strict implementation (nonstrict on the last argument) would avoid evaluation of *some.array* @ n and hence ensure proper execution of the call, returning zero; but you may **not** assume that the implementation uses this policy.

SEMANTICS

There is, however, one exception. As will be seen in detail in the \rightarrow "SEMISTRICT discussion of operator expressions, three functions of the Kernel Library BOOLEAN OPERAclass **BOOLEAN**, are required to be semi-strict (that is to say, non-strict on their single argument). These are functions representing a variant of the common boolean operations: and, or, implies. Their declarations in class **BOOLEAN** are

TORS", 28.6, page 765.

conjunction semistrict alias "and then" (other: BOOLEAN): BOOLEAN is do ... end; disjunction semistrict alias "or else" (other: BOOLEAN): BOOLEAN is do ... end; implication alias "implies" (other: BOOLEAN): BOOLEAN is do ... end; The semantics of these functions readily admits a semi-strict interpretation: a and then b should yield false whenever a is false, regardless of the value of b, and similarly for the others. To state this property concisely for all three operations, it is useful to express the value of each, as applied to arguments *a* and *b*, in terms of the above *ad hoc* test notation:

test not a ves false no b end test a yes true no b end test not a yes true no b end

This semi-strictness of these boolean operators is important in practice because it makes it possible to use them as conditional operators. As a strictona, since a call is typical example, again using arrays, it is often convenient to write always strict on its tarinstructions of the form



if	
	<i>i</i> >= <i>your_array</i> . <i>lower</i> and then
	<i>i</i> <= <i>your_array</i> . <i>upper</i> and then
	(arr @ n).your_property
then	

where the last condition is not defined unless the first two are true (because *i* would then be outside of the bounds of *arr*). In the absence of a semi-strict version of "and", it would be much more cumbersome (as Pascal programmers know) to express such examples.

The discussion of boolean operators will show further uses of this semi- \rightarrow See for example strict policy, especially for writing iterators on data structures, with continue_until from examples from the EiffelBase library.

LINEAR_ITERATION on page ====

More on strictness

(This more theoretical section may be skipped on first reading.)

What about the ordinary boolean operators and and or? You may expect them to have a strict semantics, but this is not the case — at least not necessarily. Here the language definition is simply less tolerant: it makes it incorrect to evaluate expressions a and b and a or b when b is not defined, even if a has value false in the first case and if b has value true in the second case. There is nothing surprising in this convention, which has its counterpart in all other forms of expression except those involving semistrict operators: no rule in this book will tell you how to compute the value of m + n if the value of the integer expression n is not defined.

Remember that an operator expression such as a and then b stands for a call of target a and actual argument b. This explains why all the expressions considered here are get. See "THE EQUIV-ALENT DOT FORM", <u>28.8, page 771</u>.

Because the language definition does not cover cases in which the second operand of **or** or **and** has no value, an implementation that uses **and then** to compute **and**, and **or else** to compute **or**, is legitimate; it may produce results in cases for which a strict implementation would not, but these cases are incorrect anyway.

The reverse is not true: a correct implementation of **and** and **or** does not necessarily provide a correct implementation of **and then** and **or else** since it may be strict. In other words: non-semi-strict does not necessarily mean strict! If you want to guarantee strictness, it does not suffice to rely on the operator **and** and the operator **or**; you should use cloning as suggested above. (For **implies**, which is semi-strict, there is no equivalent non-semi-strict operator, but you can use **not** *a* **or** *b*.)



It is legitimate to ask why the semi-strict property of three boolean operators — and then, or else, implies — is not expressed as part of the language syntax. One could indeed envision a special optional qualifier nonstrict applicable to formal arguments of reference type:

implication **alias** "**and then**" (**nonstrict** *other*: *BOOLEAN*): *BOOLEAN* **WARNING**: not legal Eiffel!

Such a facility was not, however, deemed worth the trouble, since the \rightarrow *Chapter* <u>33</u>. common practice of software development seldom requires semi-strictness outside of two special cases: the three boolean operators just studied; and, as we will see in the <u>relevant chapter</u>, concurrent computation.

22.14 CONDITIONAL REATTACHMENT

To complete the study of reattachment, there remains to see one mechanism which, like the operations examined so far, may reattach a reference to a different object. The semantics will in fact be reference reattachment; what differs is the validity constraint under which you may apply this mechanism, and also the conditional nature of its effect.

--- REPLACE WITH A SHORT PREVIEW OF Object_test

Limitations of unconditional reattachment




The need for a conditional form of reattachment arises when you must access an object of a certain type TX, but the only name you have to denote that object is an expression of type TY, for two different types with the "wrong" conformance (TX conforms to TY rather than the reverse), or even no conformance at all. Normally, you would use the assignment

with x of type TX; but this will not work because the fundamental constraint of unconditional reattachment, expressed in the Assignment rule, assumes conformance from y to x. Calling a routine with y as actual argument corresponding to a formal argument x of type TX would also be invalid for the same reason. This conformance property is essential to the soundness of the type system.

22.15 MEMORY MANAGEMENT

A practical consequence of the reference reattachment mechanism, both in the unconditional form (assignment, argument passing) and in the conditional form (assignment attempt), is that some objects may become useless. This raises the question of how, if in any way, the memory space they used may be reclaimed for later use by newly created objects.

For example, the reference reattachment illustrated by the figure below may make the object labeled OY unreachable from any useful object.



In a similar way, the result of a cloning operation may make an object \leftarrow *First figure on page* unreachable. This may be the case with the middle object (also labeled OY) <u>587</u>. in the earlier <u>illustration of cloning</u>.

What does it mean for an object to be "useful"? <u>Remember</u> that the \leftarrow "System execution", execution of a system is the execution of a creation procedure (the root page 114. creation procedure) on an object (the root object, an instance of the system's root class). The root object will remain in place for the entire duration of the system's execution. An object is useful if it may be reached directly or indirectly, following references, from the either root object or any of the local variables of a currently executing routine. Because a nonuseful object can have no effect on the remainder of the system's execution, it is permissible to reclaim the memory space it uses.



Should a reattachment as illustrated above (or its clone variant) automatically result in freeing the associated storage? Of course not. The object labeled OY may still be reachable from the root through other reference paths.

It would indeed be both dangerous and unacceptably tedious to lay the burden of object memory reclamation on developers. Dangerous because it is easy for a developer to forget a reference, and to recycle an object's storage space wrongly while the object is still reachable, resulting in disaster when a client later tries to access it; and unacceptably tedious because, even if you know for sure that an object is unreachable, you should not just recycle its own storage but also analyze all its references to other objects, to determine recursively whether other objects have also become unreachable as a result. This makes the prospect of manual reclamation formidable

Authors of Eiffel implementation are encouraged to provide a garbage collection mechanism which will take care of detecting unreachable objects. Although many policies are possible for garbage collection, the following properties are often deemed desirable:

- Efficiency: the overhead on system execution should be low.
- Incrementality: it is desirable to have a collector which works in small bursts of activity, being triggered at specified intervals, rather than one which waits for memory to fill up and then takes over for a possibly long full collection cycle. Interactive applications require bursts to be (at least on average) of a short enough duration to make them undetectable at the human scale.
- Tunability: library facilities should allow systems to turn collection off *class "MEMORY"*. (for example during a critical section of a real-time application) and on 996, provides such again, to request a full collection cycle, and to control the duration of *facilities*. the bursts if the collector is incremental.

The Kernel Library A.<u>6.25 CLASS, page</u>

22.16 SEMANTICS OF EQUALITY

The previous discussions have shown how to reattach values. A closely related problem, whose study will conclude this chapter, is to compare values, for example to see if they are attached to the same object. This raises the question of the semantics of the equality operator = and its alter ego the inequality operator =.

If you remember how the study of object duplication (*copy*, *clone* and \leftarrow <u>"OBJECT EQUAL</u>variants) led us to object comparison (equal and its variants), you will ITY". 21.6, page 572. probably have anticipated the current section: just as the assignment operator := has the semantics of reference attachment, copy or clone depending on the expansion status of its operands, so will the equality operator = have the semantics of reference or object equality.

We can devote all our attention to equality since inequality follows: the effect of $x \neq y$ is defined in all cases to be that of

not (x = y)

Two meanings of equality are *a priori* possible: reference equality, true if and only if two references are either attached to the same object or both void; and object equality.

The previous chapter introduced a function to test object equality: $equal \leftarrow "OBJECT EOUAL$ from the universal class ANY, which in its original version will return true ITY", 21.6, page 572. if and only if two objects are field-by-field equal. As with copying and cloning operations, it is more prudent to rely on the frozen version *identical*, guaranteeing uniform semantics. (By redefining *is_equal*, you may provide another version of equal for a specific class.) For convenience, *identical* (like *equal*) also applies to void values. In the present discussion, "object equality" denotes an operation that can only compare two objects, and so must be applied to non-void references.

Here is the table of possibilities, which closely parallels the $\leftarrow Page 588$. corresponding table for unconditional reattachment:

TYPE OF FIRST \rightarrow	Reference	Expanded	
TYPE OF SECOND \downarrow			
Reference	[1]	[2]	
	Reference equality	 Object equality 	J
	• Object equality (if neither void)		•

Possible semantics for shallow equality

NOT a semantic specification but only a list of available possibilities for such a specification. The actual semantics appears next.

SEMANTICS.

Expanded	[3]	[4]
	• Object equality (if first not void)	Object equality

For each of the four cases, we must give a reasonable meaning to the \leftarrow Page 590. equality operator =. The line of reasoning applied earlier to unconditional reattachment yields the following semantics, which again parallels the table for unconditional reattachment.

TYPE OF FIRST \rightarrow	Reference	Expanded
TYPE OF SECOND \downarrow		
Reference	[1]Reference equality	[2]identical
Expanded	[3]identical	identical

So if *x* and *y* are references the result of a test

x = y

is true if and only if x and y are either both void or both attached to the same object; if either or both of x and y are objects, then the test yields true if and only if they are attached to field-by-field equal objects, as indicated by function *identical_equal* from class *ANY*.

As with unconditional reattachment, the semantics given is the most frequently needed one for each case, and in particular is usually appropriate for operations on arguments of a Formal_generic_name type. For more specific semantics, you may use one of the calls

equal(x, y)	
$deep_equal(x, y)$	
<i>identical_equal</i> (x, y)	
<i>identical_deep_equal</i> (x, y)	

Many container classes of EiffelBase have routines that query a data See "Reusable Softstructure such as a list, set, tree or hash table for occurrences of an object ware". The notion of (or more generally a value). This may mean either of two things: does the structure contain a reference to the object of interest? Does it contain a 10.21, page 286, and reference to an object equal to it? You can switch between these two 12.2, page 341. interpretations by applying the procedures *compare objects* and *compare_references* to a certain container, as in *my_list.compare_objects*. This governs not only searching operations, such as the function has, but also certain insertion and replacement operations that will only add an element to a structure if it is not already present.

For basic arithmetic types, which are expanded, the = and /= operators \leftarrow "CONVERSIONS". will always call *identical*. Thanks to the conversion mechanism studied 22.6, page 583. earlier in this chapter, you may use mixed-type equality expressions within

— "Accounting for tarthe limits of the conversions specified in the corresponding classes. For get conversion", page example the expression 1.0 = 1 is valid (and will return true) even though $\frac{762}{100}$ it has a *REAL* operand and the other is an *INTEGER*. This is because according to the above semantics the expression means 1.0. identical (1), and INTEGER converts to REAL. Thanks to the target conversion mechanism, you may also write l = 1.0, with the same result.

container data structure was presented in